First Sentier Investors Global Umbrella Fund Plc

(an umbrella investment company with variable capital and with segregated liability between sub-funds)

Fund Prospectus

9 December 2021



INDEX

IMPORTANT INFORMATION	1
DIRECTORY	4
DETAILS OF THE COMPANY	
GENERAL INFORMATION	8
CHARACTERISTICS OF SHARES	12
BORROWINGS	17
BUYING, SELLING AND SWITCHING SHARES	18
VALUATION OF THE COMPANY	26
FEES AND EXPENSES	29
RISK FACTORS	32
TAXATION	
MANAGEMENT AND ADMINISTRATION	96
MEMORANDUM AND ARTICLES OF ASSOCIATION	104
WINDING UP	107
APPENDIX 1 - INVESTMENT OBJECTIVES, POLICIES AND RISKS OF THE	
FUNDS	109
APPENDIX 2 - CHARACTERISTICS OF CLASSES OF SHARES BY FUND	173
APPENDIX 3 - INVESTMENT RESTRICTIONS APPLICABLE TO THE FUNDS	
UNDER THE REGULATION	367
APPENDIX 4 - INVESTMENT TECHNIQUES AND INSTRUMENTS	371
APPENDIX 5 - REGULATED MARKETS	381
APPENDIX 6 - DEFINITIONS	385
APPENDIX 7 – FUND RISK TABLE	
APPENDIX 8 - DELEGATES	397
APPENDIX 9 - SFDR AND TAXONOMY DISCLOSURES	402

FIRST SENTIER INVESTORS GLOBAL UMBRELLA FUND PLC (the "Company")

(an umbrella investment company with variable capital and with segregated liability between subfunds incorporated with limited liability under the laws of Ireland with registered number 288284)

PROSPECTUS

This Prospectus is dated 9 December 2021

The Directors of First Sentier Investors Global Umbrella Fund plc whose names appear on page 5 accept responsibility for the information contained in this Prospectus. To the best of the knowledge and belief of the Directors (who have taken all reasonable care to ensure such is the case) the information contained in this document is in accordance with the facts and does not omit anything likely to affect the import of such information.

EQUITY FUNDS

FSSA All China Fund FSSA Asian Equity Plus Fund FSSA Asian Growth Fund FSSA Asia Focus Fund FSSA Asia Opportunities Fund FSSA Asia Pacific All Cap Fund First Sentier Asian Property Securities Fund **FSSA China A Shares Fund FSSA China Focus Fund FSSA China Growth Fund FSSA Global Emerging Markets Focus Fund** First Sentier Global Listed Infrastructure Fund First Sentier Global Property Securities Fund **First Sentier Global Resources Fund FSSA Greater China Growth Fund FSSA Hong Kong Growth Fund FSSA Indian Subcontinent Fund FSSA Japan Equity Fund FSSA ASEAN All Cap Fund**

First Sentier Responsible Listed Infrastructure Fund
Stewart Investors Asia Pacific and Japan Sustainability Fund
Stewart Investors Asia Pacific Leaders Sustainability Fund
Stewart Investors Asia Pacific Sustainability Fund
Stewart Investors European Sustainability Fund
Stewart Investors Global Emerging Markets Leaders Fund
Stewart Investors Global Emerging Markets Sustainability Fund
Stewart Investors Global Emerging Markets Sustainability Fund
Stewart Investors Latin America Fund
Stewart Investors Indian Subcontinent Sustainability Fund
Stewart Investors Worldwide Equity Fund
Stewart Investors Worldwide Sustainability Fund

BOND FUNDS

First Sentier Asia Strategic Bond Fund First Sentier Asian Quality Bond Fund

First Sentier Emerging Markets Bond Fund
First Sentier Global Bond Fund
First Sentier Global Credit Income Fund
First Sentier High Quality Bond Fund
First Sentier Long Term Bond Fund
First Sentier US High Yield Bond Fund
First Sentier US High Yield Quality Bond Fund

MULTI-ASSET FUNDS

First Sentier Multi-Asset Growth and Income Fund

(Each a "Fund")

Investment in Shares in the Company is not permitted by or on behalf of U.S. Persons (as defined in Regulation S under the United States Securities Act of 1933, as amended).

IMPORTANT INFORMATION

THIS PROSPECTUS CONTAINS IMPORTANT INFORMATION ABOUT THE COMPANY AND SHOULD BE READ CAREFULLY BEFORE INVESTING. IF YOU HAVE QUESTIONS ABOUT THE CONTENTS OF THIS PROSPECTUS OR THE SUITABILITY OF AN INVESTMENT IN THE COMPANY, YOU SHOULD CONSULT YOUR BANK MANAGER, SOLICITOR, ACCOUNTANT OR OTHER FINANCIAL ADVISER.

Certain terms used in this Prospectus are defined in **Appendix 6**.

The Company has been authorised by the Central Bank as a UCITS within the meaning of the Regulations. Until 22 September 2020, the Company was called First State Global Umbrella Fund plc. The authorisation of the Company as a UCITS by the Central Bank is not an endorsement or guarantee of the Company by the Central Bank nor is the Central Bank responsible for the contents of this Prospectus. The authorisation of the Company by the Central Bank shall not constitute a warranty as to the performance of the Company and the Central Bank shall not be liable for the performance or default of the Company.

The value of the Shares in the Company may go up or down and you may not get back the amount you have invested in the Company. Before investing in the Company you should consider the risks involved in such an investment. Due to the fact that some of the Funds may invest in Emerging Markets, small-capitalisation / mid-capitalisation companies and non-investment grade bonds, investment in these Funds may involve a greater degree of risk than is the case with Funds that invest in developed markets. Some Funds may also invest in warrants on transferable securities. The difference at any one time between the sale and repurchase price of Shares in a Fund means that the investment should be viewed as medium to long term. It is therefore recommended that an investment in any of the Funds should not constitute a substantial proportion of an investor's portfolio and may not be appropriate for all investors. Please see the section headed "Risk Factors" below.

Shareholders should note that 100% of the investment management fees and operational expenses of the FSSA Asian Equity Plus Fund, the First Sentier Asian Property Securities Fund, the First Sentier Emerging Markets Bond Fund, the First Sentier Global Credit Income Fund, the First Sentier Global Listed Infrastructure Fund, the First Sentier Global Property Securities Fund, the First Sentier Multi-Asset Growth and Income Fund, the First Sentier Responsible Listed Infrastructure Fund, the First Sentier US High Yield Bond Fund, and the First Sentier US High Yield Quality Bond Fund will be charged to the capital of the relevant Fund. Similarly, Shareholders should also note that in certain circumstances dividends may be paid out of capital. The reason for charging these expenses against capital or paying dividends out of capital is to seek to increase the amount of distributable income but this may be achieved by foregoing the potential for future capital growth and in the case of payment of dividends this cycle may continue until all of the capital is depleted. This charging strategy will have the effect of lowering the capital value of your investment. Thus on redemptions of holdings, Shareholders may not receive back the full amount invested.

The Shares have not been and will not be registered under the US Securities Act of 1933, as amended (the "Securities Act") or the securities laws of any of the states of the US nor is such a registration contemplated. The Shares may not be offered, sold or delivered directly or indirectly within the U.S. or to, or for the account or benefit of, any U.S. Persons. Shares are being offered to non-US Persons in offshore transactions outside the United States in reliance on Regulation S of the Securities Act. Shares may not be acquired or owned by, or acquired with the assets of, an ERISA Plan except pursuant to a relevant exemption. An ERISA Plan is defined for these purposes as (i) any employee benefit plan within the meaning of section 3(3) of the United States Employee Retirement Income Security Act of 1974, as amended and subject to Title I of ERISA; or (ii) any individual retirement account or plan subject to Section 4975 of the United States Internal Revenue Code of 1986, as amended.

Neither the Company nor the Funds have been or will be registered under the U.S. Investment Company Act of 1940, as amended.

Investment in Shares by or on behalf of U.S. Persons is not permitted.

The Company will be required to identify whether any of the Shareholders are "Specified United States Persons" under the tax laws of the U.S. or are non-U.S. entities with one or more Specified United States Persons as "substantial United States owners," and may be required to disclose information to the relevant tax authorities including the identity, value of holdings and payments made to such persons as set out in the section headed "Disclosure of tax information". The Company may also be required to withhold on withholdable payments made to such persons as set out in the section headed "Withholdings and Deductions".

For the purposes of this section, a Specified United States Person generally will include, subject to certain exceptions, (a) an individual who is a citizen or resident of the U.S., (b) a partnership or corporation (including any entity treated as a partnership or corporation for U.S. tax purposes, such as a limited liability company) organized in or under the laws of the U.S. or any State thereof (including the District of Columbia), (c) any estate the income of which is subject to U.S. tax regardless of its source, and (d) any trust if (i) a court within the U.S. is able to exercise primary supervision over the administration of the trust and (ii) one or more United States persons have the authority to control all substantial decisions of the trust. A person's status under US tax and securities laws can be complex and we recommend that persons unsure of their status under US law seek their own advice prior to subscribing for Shares.

The Funds are not currently qualified for sale in any province or territory of Canada except on a private placement basis to prospective investors in certain Canadian jurisdictions that are qualified "accredited investors" under NI 45-106 and "permitted clients" under NI 31-103 and MI 32-102. As a result, any investment in Shares by or on behalf of a person resident or otherwise located in Canada is prohibited unless the Company determines otherwise subject to compliance with applicable Canadian private placement requirements. Prospective qualified Canadian investors should refer to the Confidential Canadian Private Placement Memorandum which incorporates this Prospectus by reference. This Prospectus should be read in conjunction with the Confidential Canadian Private Placement Memorandum as amended, restated or otherwise modified from time to time. This Prospectus pertains to the offering of the Shares only in those Canadian jurisdictions and to those persons where and to whom they may be lawfully offered for sale and only by persons permitted to sell such securities. This Prospectus is not and under no circumstances is to be construed as an advertisement or a public offering of the securities described in this Prospectus in Canada. No securities commission or similar authority in Canada has reviewed or in any way passed comment upon this document or the merits of the securities described in this Prospectus, and any representation to the contrary is an offence.

This Prospectus may not be used for the purpose of an offer or solicitation in any jurisdiction or in any circumstances in which such offer or solicitation is unlawful or unauthorised. Before investing in a Fund an investor shall be required to confirm whether the investor is an Irish Resident for tax purposes.

Investors should regard any information given, or representations made, by any dealer, salesman or other person not contained in this Prospectus or in any reports and accounts of the Company forming part hereof as unauthorised and accordingly must not be relied upon. Neither the delivery of this Prospectus nor the offer, issue or sale of Shares shall under any circumstances constitute a representation that the information contained in this Prospectus is correct as of any time subsequent to the date of this Prospectus. To reflect material changes, this Prospectus may from time to time be updated and intending subscribers should enquire of the Administrator, their financial representative or their local dealing office as to the issue of any later Prospectus or as to the issue of any reports and accounts of the Company.

Distribution of this Prospectus in certain jurisdictions will require that the Prospectus be translated into other languages. Where such translation is required, it will be a direct translation from the English text and in the event of any inconsistency or ambiguity in relation to the meaning of any word or phrase in any translation, the English text shall prevail and all disputes as to the terms thereof shall be governed by, and construed in accordance with, the laws of Ireland.

Mitsubishi UFJ Financial Group, Inc ("MUFG") and its subsidiaries (including, without limitation, the Investment Manager, the Distributors and the Sub-Investment Managers) are not responsible for any statement or information contained in this document. Neither MUFG nor any of its subsidiaries guarantee the performance of the Company or the repayment of capital by the Company. Investments in the Company are not liabilities of MUFG or its subsidiaries, and the Company is subject to investment risk, including loss of income and capital invested.

This Prospectus should be read in its entirety before making an application for Shares.

Data Privacy

The Company will control and protect personal data in accordance with the requirements of Regulation (EU) 2016/679, the General Data Protection Regulation or "GDPR", as described in greater detail in the Company's data privacy statement. A copy of this data privacy statement is available by emailing ifsinvestorqueries@hsbc.com or writing to HSBC Securities Services (Ireland) DAC, 1 Grand Canal Square, Grand Canal Harbour, Dublin 2, Ireland.

DIRECTORY

The Company

First Sentier Investors Global Umbrella Fund plc

Registered Office

70 Sir John Rogerson's Quay Dublin 2 D02 R296 Ireland

Directors

Adrian Hilderly Kevin Molony Clare Wood Bronwyn Wright Terry Yodaiken

Investment Manager and Promoter

First Sentier Investors (Hong Kong) Limited Level 25 One Exchange Square 8 Connaught Place Central Hong Kong

Sub-Investment Managers

First Sentier Investors (UK) IM Limited 23 St. Andrew Square Edinburgh Scotland

First Sentier Investors (Singapore) 79 Robinson Road #17-01 Singapore 068897

First Sentier Investors (Australia) RE Ltd Level 5 Tower Three International Towers Sydney 300 Barangaroo Avenue Barangaroo NSW 2000 Australia

First Sentier Investors (Australia) IM Ltd Level 5 Tower Three International Towers Sydney 300 Barangaroo Avenue Barangaroo NSW 2000 Australia

First Sentier Investors (US) LLC 10 East 53rd Street 21st Floor New York NY 10022 United States of America

Distributors London Office

First Sentier Investors (UK) Funds Limited Finsbury Circus House 15 Finsbury Circus London EC2M 7EB England

Edinburgh Office

First Sentier Investors (UK) Funds Limited 23 St Andrew Square Edinburgh EH2 1BB Scotland

Hong Kong Office

First Sentier Investors (Hong Kong) Limited Level 25 One Exchange Square 8 Connaught Place Central Hong Kong

Singapore Office

First Sentier Investors (Singapore) 79 Robinson Road #17-01 Singapore 068897

Depositary

HSBC Continental Europe, 1 Grand Canal Square Grand Canal Harbour Dublin 2 Ireland

Administrator and Registrar

HSBC Securities Services (Ireland) DAC 1 Grand Canal Square Grand Canal Harbour Dublin 2 Ireland

Auditors

Deloitte Ireland LLP
Deloitte & Touche House
29 Earlsfort Terrace
Dublin 2
D02 AY28
Ireland

Legal Advisers Matheson 70 Sir John Rogerson's Quay Dublin 2 D02 R296 Ireland

Company Secretary
Matsack Trust Limited
70 Sir John Rogerson's Quay Dublin 2 D02 R296 Ireland

DETAILS OF THE COMPANY

Structure of the Company

The Company is an investment company with variable capital organised under the laws of Ireland pursuant to the Companies Act 2014 and the Regulations. It was incorporated on 18 June, 1998 under registration number 288284 and was authorised by the Central Bank on 23 June, 1998. Clause 2 of the memorandum of association of the Company provides that the sole object of the Company is the collective investment in transferable securities and/or other liquid financial assets referred to in Regulation 68 of the Regulations of capital raised from the public and which operates on the principle of risk spreading.

The Company is organised in the form of an umbrella fund. The Articles of Association provide that the Company may offer separate Classes of Shares each representing interests in a Fund comprised of a distinct portfolio of investments. Where interests in a Fund are represented by more than one Class of Shares, a separate pool of assets shall not be maintained for each such Class within that Fund.

Details of the Funds, including their investment objectives and policies are set out in **Appendix 1**, with further details of the extent to which environmental, social or governance characteristics or risks are taken into account set out in **Appendix 9**. Details of the classes of shares and their characteristics by Fund are set out in **Appendix 2**. Details of the investment restrictions applicable to the Funds are set out in **Appendix 3**. The current Funds approved by the Central Bank are:-

Equity Funds

FSSA All China Fund

FSSA Asian Equity Plus Fund

FSSA Asian Growth Fund

FSSA Asia Focus Fund

FSSA Asia Opportunities Fund

FSSA Asia Pacific All Cap Fund

First Sentier Asian Property Securities Fund

FSSA China A Shares Fund

FSSA China Focus Fund

FSSA China Growth Fund

FSSA Global Emerging Markets Focus Fund

First Sentier Global Listed Infrastructure Fund

First Sentier Global Property Securities Fund

First Sentier Global Resources Fund*

FSSA Greater China Growth Fund

FSSA Hong Kong Growth Fund

FSSA Indian Subcontinent Fund

FSSA Japan Equity Fund

FSSA ASEAN All Cap Fund

First Sentier Responsible Listed Infrastructure Fund

Stewart Investors Asia Pacific and Japan Sustainability Fund

Stewart Investors Asia Pacific Leaders Sustainability Fund

Stewart Investors Asia Pacific Sustainability Fund

Stewart Investors European Sustainability Fund

Stewart Investors Global Emerging Markets Leaders Fund

Stewart Investors Global Emerging Markets Leaders Sustainability Fund

Stewart Investors Global Emerging Markets Sustainability Fund

Stewart Investors Latin America Fund

Stewart Investors Indian Subcontinent Sustainability Fund

Stewart Investors Worldwide Equity Fund*

Stewart Investors Worldwide Leaders Sustainability Fund

Stewart Investors Worldwide Sustainability Fund

Bond Funds

First Sentier Asia Strategic Bond Fund

First Sentier Asian Quality Bond Fund

First Sentier Emerging Markets Bond Fund

First Sentier Global Bond Fund

First Sentier Global Credit Income Fund

First Sentier High Quality Bond Fund

First Sentier Long Term Bond Fund

First Sentier US High Yield Bond Fund

First Sentier US High Yield Quality Bond Fund

Multi-Asset Funds

First Sentier Multi-Asset Growth and Income Fund

With the prior approval of the Central Bank, the Company from time to time may create an additional Fund or Funds. Different Classes of Shares may be issued in respect of each Fund. The issue of new Classes of Shares shall be effected in accordance with the requirements of the Central Bank.

Each Fund will be responsible for bearing its own liabilities. The Company is an umbrella fund with segregated liability between Funds and under Irish law will not be liable as a whole to third parties.

* These Funds have been terminated and are no longer available for subscription.

GENERAL INFORMATION

Share Capital

The share capital of the Company shall at all times equal the Net Asset Value. The Directors are empowered to issue up to five hundred billion Shares of no par value (being the authorised share capital) in the Company at the Net Asset Value per Share on such terms as they may think fit.

The Share issue proceeds shall be applied to the books of the relevant Fund and shall be used in the acquisition of permissible investments on behalf of the relevant Fund. The records and accounts of each Fund shall be maintained separately.

All but three of the Subscriber Shares have been repurchased by the Company. The Subscriber Shares entitle Shareholders to attend and vote at all meetings of the Company, but do not give entitlement to participate in the dividends or net assets of any fund or of the Company.

On winding up, Subscriber Shares entitle holders to receive the amount paid up in respect of the Shares but not to participate in the assets of the Company. Details of the voting rights applicable to Subscriber Shares are summarised under "Voting Rights" within the section "Memorandum and Articles of Association" below. The Articles provide that any Subscriber Shares which are not held by the Investment Manager or its nominees are subject to compulsory repurchase by the Company.

Reports and Accounts

The Company's year-end is 31 December in each year. The annual report and audited accounts of the Company will be sent to Shareholders within a period of four months after the end of each accounting year and at least 21 days before the general meeting of the Company at which they are to be submitted for approval. The Company will also prepare a semi-annual report and unaudited accounts within a period of two months after the end of the semi-annual period ending on 30 June in each year which will be made available to Shareholders on request free of charge. The latest audited accounts will be sent to prospective investors on request. Once published, the most recent audited and unaudited accounts of the Company will also be made available online at www.firstsentierinvestors.com.

Payment for Research

All research used in relation to the management of the Company's assets which is received by the Investment Manager or the Sub-Investment Managers will be paid for out of the relevant firm's own resources.

Neither the Investment Manager, nor any of its subsidiaries, affiliates, group members, associates, agents, directors, officers or delegates ("Connected Persons" and each a "Connected Person") will receive goods or services (soft dollar) or cash rebates from a broker or dealer in relation to the management of the Company's assets.

Portfolio Transactions, Conflicts of Interest and Best Execution

The Company has adopted a policy designed to ensure that in all transactions, a reasonable effort is made to avoid conflicts of interest, and when they cannot be avoided, such conflicts are managed so that the Funds and their Shareholders are fairly treated. The Investment Manager, Sub-Investment Managers, Administrator, Depositary, any Shareholder and any of their respective Connected Persons may contract or enter into any financial, banking or other transaction with one another or with the Company, subject to the provisions of this section.

In particular, any Connected Person may also deal as agent or principal in the sale or purchase of securities and other investments to or from the Company through or with any Connected Person. There will be no obligation on the part of any Connected Person to account to Shareholders for

any benefits so arising and any such benefits may be retained by the relevant party, provided that such transactions are conducted at arm's length, and are in the best interests of Shareholders, and one of the following conditions is also satisfied; (a) a certified valuation of the transaction by a person approved by the Depositary as independent and competent has been obtained or, in the case of transactions with the Depositary, by a person approved by the Company as independent and competent; (b) the transaction has been executed on best terms on an organised investment exchange under its rules; or (c) such transaction has been executed on terms which the Depositary or, in the case of a transaction involving the Depositary, the Company is satisfied conform with the requirement that such transactions be conducted at arm's length and in the best interest of the Shareholders.

The Company has adopted a policy designed to ensure that its service providers act in the Funds' best interests when executing decisions to deal and placing orders to deal on behalf of those Funds in the context of managing the Funds' portfolios. For these purposes, all reasonable steps must be taken to obtain the best possible result for the Funds, taking into account price, costs, speed, likelihood of execution and settlement, order size and nature, research services provided by the broker to the Investment Manager or Sub-Investment Managers, or any other consideration relevant to the execution of the order. Information about the Company's execution policy and any material change to the policy is available to Shareholders at no charge upon request.

The Investment Manager or Sub-Investment Managers may from time to time undertake sale and purchase transactions (cross trades) in the same security between client accounts or funds, including the Funds, (collectively referred to hereinafter as "clients") under its management. This may give rise to potential conflicts of interest, for example where there is a difference in the compensation the Investment Manager or Sub-Investment Manager receives for different clients. To manage this potential conflict the Investment Manager or Sub-Investment Manager will only undertake cross trades where (i) the sale and purchase decisions are in the best interests of both clients and fall within the investment objectives and policies of both clients, (ii) the trades are conducted at arm's length and are in the best interests of the clients, (iii) the reason for such trades is documented prior to execution, and (iv) such activity is disclosed to the client.

The Investment Manager or Sub-Investment Managers and any Connected Person shall not retain the benefit of any cash commission rebate paid or payable from any broker or dealer in respect of any business placed with such broker or dealer by the Investment Manager or Sub-Investment Managers or any Connected Person for or on behalf of the Company. Any cash commission rebate received from any broker or dealer shall be held by the Investment Manager or Sub-Investment Managers or a Connected Person for the account of the relevant Fund.

The Investment Manager or Sub-Investment Managers may also have potential conflicts of interest with the Company, within the course of its business and in circumstances other than those referred to above, for example, when acting for other clients or for its own account. In such an event the Investment Manager or Sub-Investment Managers will observe their respective obligations under the Investment Management Agreement or Sub-Investment Management Agreement, as appropriate. This relates to its obligation to act in the best interests of the Company so far as practicable, whilst observing its obligations to other clients when undertaking any investments where conflicts of interest may arise and, in particular to allocate investment opportunities among clients in a fair and equitable manner. In the event that a conflict of interest arises, the Directors will endeavour to ensure that such conflict is resolved fairly.

The Investment Manager may in certain circumstances be responsible for valuing certain securities held by the Funds. The Investment Manager is paid a fee, being a percentage of the Net Asset Value of each Fund. The Investment Manager's fee will increase as the value of the Fund increases. Consequently a conflict of interest may arise between the interests of the Investment Manager and the Funds. In such an event, the Investment Manager shall observe its obligations to the Company and the Fund to ensure that the issue is resolved fairly and in the best interests of the Shareholders.

EU Benchmark Regulation

A regulation of the European Parliament and the Council of the EU requires transparency on indices used as benchmarks in financial instruments and financial contracts or to measure the performance of investment funds (the "EU Benchmark Regulation"). In accordance with the EU Benchmark Regulation, the Company will maintain an index contingency plan setting out the actions to be taken in the event that a benchmark used by a Fund changes materially or ceases to be provided. Actions taken by the Company on the foot of this plan may result in changes to the investment policies of a Fund, which may have an adverse impact on the value of an investment in a Fund. Any such changes will be implemented in accordance with the requirements of the Central Bank and the terms of this Prospectus.

Letter Agreements

To the extent permitted by applicable laws and regulations, the Company or, where empowered to do so, the Investment Manager or its Distributors on behalf of the Company may enter into individual letter agreements with investors which clarify (without extending) the scope and extent of existing rights and/or obligations and/or agree to make available certain information. Such information is available to all investors in the same manner and/or under the same conditions (eg, as regards confidentiality) on request. Furthermore, such individual letter agreements will be granted having regard to ensuring, in general terms, that (i) investors are treated fairly and (ii) the best interests of the Company and its investors must be considered in the granting of any such agreements.

The liability of a Shareholder who is a pension trustee to a scheme, pursuant to the Articles, the subscription form, this Prospectus or otherwise, is limited to the value of the scheme's assets unless the Company agrees otherwise in writing with such Shareholder.

Voting Policy

The Company has developed a strategy for determining when and how voting rights are exercised. Details of the actions taken on the basis of those strategies are available to Shareholders at no charge upon request.

Complaints

Information regarding the Company's complaint procedures is available to Shareholders free of charge upon request. Shareholders may file any complaints about the Company or a Fund free of charge at the registered office of the Company.

Material Contracts

The following contracts, details of which are set out in the section entitled "Management and Administration", have been entered into and are, or may be, material:-

- (a) The Depositary Agreement dated 12 August 2016 as amended from time to time between the Company and HSBC Institutional Trust Services (Ireland) DAC and as novated by operation of law on 1 April 2019 from HSBC Institutional Trust Services (Ireland) DAC to the Depositary pursuant to which the latter is appointed as depositary to the Company.
- (b) The Investment Management Agreement dated 2 June 1999 as amended by a supplemental agreement dated 31 May 2007 as amended from time to time between the Company and the Investment Manager pursuant to which the latter was appointed as Investment Manager in relation to the Company.
- (c) The Administration Agreement dated 30 June 1999 as amended by a supplemental agreement dated 31 May 2007 as amended from time to time between the Company and

the Administrator pursuant to which the latter acts as administrator and transfer agent in Ireland of the Company.

- (d) The Distribution Agreement dated 23 July 2004 as amended by a supplemental agreement dated 31 May 2007 as amended from time to time between the Company, the Investment Manager and First Sentier Investors (UK) Funds Limited pursuant to which the latter is appointed as a non-exclusive distributor of the Shares.
- (e) The Distribution Agreement dated 24 May 2006 as amended by a supplemental agreement dated 31 May 2007 as amended from time to time between the Company, the Investment Manager and First Sentier Investors (Singapore) pursuant to which the latter is appointed as a non-exclusive distributor of the Shares.
- (f) The Sub-Investment Management Agreement between the Investment Manager and First Sentier Investors (Singapore) dated 2 June 1999 as amended from time to time.
- (g) The Sub-Investment Management Agreement between the Investment Manager and First Sentier Investors (UK) IM Limited dated 20 September 2001 as amended from time to time.
- (h) The Sub-Investment Management Agreement between the Investment Manager and First Sentier Investors (Australia) RE Ltd dated 5 July 2018 as amended from time to time.
- (i) The Sub-Investment Management Agreement between the Investment Manager and First Sentier Investors (Australia) IM Ltd dated 5 December 2012 as amended from time to time.
- (j) The Sub-Investment Management Agreement between the Investment Manager and First Sentier Investors (US) LLC dated 15 January 2019 as amended from time to time.

Documents for Inspection

Copies of the following documents may be inspected at the registered offices of the Investment Manager and the Administrator during usual business hours (weekdays, except Saturdays and public holidays):

- (a) the Memorandum and Articles of Association of the Company; copies of this document may be obtained from the Investment Manager or the Administrator free of charge;
- (b) the material contracts relating to the Company;
- (c) the most recently prepared annual and half-yearly reports relating to the Company published by the Administrator; copies of these documents may be obtained from the Investment Manager or the Administrator upon payment of such fee as the Directors and the Investment Manager may agree;
- (d) the Companies Act 2014;
- (e) the Regulations;
- (f) a list of all the directorships and partnerships past and present held by each Director in the previous five years; and
- (g) the Key Investor Information Document for each Share Class in each Fund; copies of this document may be obtained free of charge from either the Distributor in Edinburgh or the Administrator or on the Company's website **www.firstsentierinvestors.com**.

CHARACTERISTICS OF SHARES

Share Classes

The Company may issue various Classes of Shares in respect of each Fund. Currently Class I Shares are available for subscription in each Fund.

Each Class of Share may be distinguished on the basis of minimum subscription, currency of denomination, hedging policy, initial and annual charges and applicable distribution policy. Details of these policies as well as the minimum subsequent investment, minimum holding for each Share Class available for subscription and the Share Classes available in respect of each Fund are set out in **Appendix 2**.

The Company reserves the right to vary the minimum investment for each Class and Fund, and choose to waive these minimum requirements if considered appropriate.

The name of each Share Class contains reference to the relevant class currency save that those without any such reference will have US Dollars as the relevant class currency.

The Class III (G) Shares in Stewart Investors Worldwide Leaders Sustainability Fund are no longer offered for subscription other than to Shareholders of the Stewart Investors Worldwide Leaders Sustainability Fund listed in the register as of 24 February 2014.

It is not proposed to issue any further Class II Shares.

Class V Shares are only available for subscription by institutional investors or clients of the Investment Manager or its affiliates who have entered into an investment management agreement or a separate contractual arrangement with the Investment Manager or its affiliates in respect of the Shares, and to such other investors as determined by the Company.

Class VI are available for all eligible investors, including:-

- (i) financial intermediaries which, in accordance with the relevant regulatory requirements, are not allowed to accept or keep trail commission (in the EU this will include financial intermediaries providing discretionary portfolio management and/ or investment advice on an independent basis);
- (ii) financial intermediaries which provide non-independent advice and which according to separate fee arrangements with their clients are not allowed to accept and keep trail commission; and
- (iii) institutional investors investing on their own account.

Class E Shares may be made available for subscription in relation to one or more of the Funds. Class E Shares will only be available for subscription if the Net Asset Value of the relevant Fund is less than US\$50,000,000 or such other amount as may be determined by the Company from time to time in relation to any Fund (or the aggregate equivalent in other currencies) at the time the application for the Class E Shares is received. The threshold for Class E Shares is US\$50,000,000, save for the Stewart Investors European Sustainability Fund, where it is €100,000,000, and for the Stewart Investors Global Emerging Markets Leaders Sustainability Fund, where it is US\$130,000,000. Class E Shares will not be issued to the extent that the minimum threshold will be exceeded as a result or the subscription application. The availability of the Class E Shares for subscription may be closed and re-opened at the Company's discretion without notice to the Shareholders of the relevant Funds. The Company may allow existing investors in the Class E Shares to make further subscriptions for Class E Shares in the same Fund at its absolute discretion and subject to such limits as it may decide on a case-by-case basis notwithstanding the closure of the Class E Share Class to new investors. The Shareholders can obtain details of any increase in the minimum threshold amount referred to in this paragraph on

request from the Company.

Class Z Shares are reserved for and are only available for subscription by institutional investors or clients of the Investment Manager or of the Sub-Investment Managers who agree to enter into a separate contractual arrangement with the Investment Manager or Sub-Investment Manager in respect of the Shares

Hong Kong investors should consult the latest available "Supplement for Hong Kong Investors" for other restrictions and further information applicable to Hong Kong investors.

Reporting Fund Status

The UK offshore fund legislation will apply in the case of the Company. Under the legislation each Fund/Share Class will be treated as a separate offshore fund and may apply to HM Revenue & Customs for approval as a Reporting Fund.

UK resident Shareholders will be taxed on gains arising at the time of sale, disposal or redemption of Shares in a Reporting Fund as a capital gain and not income.

UK resident Shareholders should consult the latest available Supplement for Investors in the United Kingdom for further information on Reporting Fund status.

Currency Hedged Share Classes

There are two types of Currency Hedged Share Classes available. Currency Hedged Share Classes can be identified by the suffix "(Hedged N)" (for the NAV hedged Share Class) or "(Hedged P)" (for the portfolio hedged Share Class) appearing in the Share Class name after the currency denomination of the Share Class mentioned:

- (Hedged N) The intention is to hedge from the Base Currency of the relevant Fund into the currency of denomination of the Currency Hedged Share Class. This type of Share Class aims to reduce exposure to exchange rate fluctuations between the Base Currency of the Fund and the currency of denomination of the Currency Hedged Share Class.
- (Hedged P) The intention is to hedge from the currency of denomination of certain (but not necessarily all) assets of the relevant Fund into the currency of the Currency Hedged Share Class. This type of Share Class aims to reduce exposure to exchange rate fluctuations between the currency of certain (but not necessarily all) assets of the Fund and the currency of denomination of the relevant Currency Hedged Share Class.

Investors in the Currency Hedged Share Classes will still be exposed to the market risks that relate to the underlying investments in a Fund and to any exchange rate risks that arise from the investment policy of the Fund that are not fully hedged and to other risks as further set out under the section headed "Risk Factors".

In cases where the underlying currency of the assets is not liquid and/or is subject to foreign exchange restrictions, hedging of the underlying currency may not be available under contractual arrangements, or may be uneconomical due to limited market liquidity and/or hedging costs. Should legal or regulatory restrictions be imposed on the exchange of a currency in which an asset is denominated, it may be impractical or impossible to hedge the currency risk of that asset, depending on the nature and extent of the restrictions. Where the underlying currency of the assets is closely linked to another currency and hedging is deemed uneconomical, proxy hedging may be used instead.

Hedging by proxy is where the Company effects a hedge of the Base Currency of the Fund (or currency exposure of the assets of the Fund) against exposure in one currency by selling or purchasing another currency closely related to it (the "proxy currency"), provided however that these currencies are sufficiently correlated so as to fluctuate in the same manner. FSIM UK will

only select and use a proxy currency on the basis that the historical price movements between the underlying currency and the proxy currency are closely related. Investors should be aware that the underlying currency may not necessarily move in line exactly with the proxy currency and the Fund or Class could incur losses.

For both types of Currency Hedged Share Classes, it is intended to carry out such hedging through the utilisation of various techniques, including entering into over-the-counter ("OTC") currency forward contracts and foreign exchange swap agreements, together the "currency hedge transactions".

The assets and liabilities of each Currency Hedged Share Class within a Fund are not legally segregated as between Classes, which gives rise to "contagion risk". This means that if the Currency Hedged Share Classes in a Fund do not have sufficient assets to meet their liabilities incurred from currency hedging transactions, such liabilities may fall on the other Classes of the Fund, whether such Classes are Currency Hedged Share Classes or not. Contagion risk could therefore disadvantage Shareholders in all Classes of a Fund, not just those participating in the Currency Hedged Share Class.

Due to factors outside the control of the Company, currency exposure may be over or under hedged, in respect of both types of Currency Hedged Share Class. FSIM UK will, in respect of the Net Asset Value of each Currency Hedged Share Class:

- ensure that over-hedged positions do not exceed 105% of such Net Asset Value; and
- ensure that under-hedged positions do not fall short of 95% of the portion of such Net Asset Value which is to be hedged against currency risk.

FSIM UK will incorporate a procedure to ensure that positions materially in excess of 100% will not be carried forward from month to month.

Additionally, FSIM UK will:

- keep share class hedged positions under review on an ongoing basis, with at least at the same valuation frequency as that of the relevant Fund, to ensure that over-hedged or underhedged positions do not exceed/fall short of the permitted levels stated above;
- incorporate a procedure in such review to rebalance the share class hedging arrangements on a regular basis to ensure that any position stays within the permitted position levels stated above and is not carried forward from month to month;
- seek to ensure that the notional amount of any derivative transaction entered into in respect of one Currency Hedged Share Class will not lead to a payment or delivery obligation with a value exceeding that of such Class, and prudently assess the maximum potential amount that may be paid to the counterparty of each such derivative transaction, and collateral that could be required to be posted to such counterparty, to seek to ensure that such payment and posting obligations do not exceed the maximum pool of cash and eligible collateral corresponding with the Net Asset Value of the relevant Currency Hedged Share Class (any such excess an "Excess Loss");
- implement stress tests to quantify the impact of any Excess Loss on all Classes of each Fund that contains any Currency Hedged Share Class; and
- ensure operational and accounting segregation are in place to allow a clear identification of the values of assets and liabilities, and profit and loss (realised and unrealised) in respect of each Currency Hedged Share Class on an ongoing basis, with at least the same valuation frequency as that of the relevant Fund.

Both types of currency hedging are intended to ensure that the performance of each Currency Hedged Share Class is aligned with the performance of the relevant fund as a whole. However, Shareholders in Currency Hedged Share Classes are unlikely to benefit from any fall in the currency of denomination of their Currency Hedged Share Class:

- against the Base Currency of the relevant Fund in the case of NAV hedged share classes;
 or
- against the currency of denomination of the assets of the relevant Fund, in the case of portfolio hedged share classes,

and are likely to be subject to movements in the market value of the derivatives entered into in respect of their Currency Hedged Share Class, which may result in losses or gains to such Shareholders.

All costs, expenses, gains and losses incurred/accrued from the currency hedge derivative transactions will be borne solely by the relevant Currency Hedged Share Class.

Investors should be aware that any currency hedging process may not give a precise hedge. Furthermore, there is no guarantee that the hedging will be totally successful.

Investors in the Currency Hedged Share Classes may have exposure to currencies other than the currency of their Share Class.

Collateral

Appendix 4 sets out the permitted types of collateral, the level of collateral required and the haircut policy and, for cash collateral, the re-investment policy prescribed by the Central Bank pursuant to the Regulations and required under EMIR. The categories of collateral which may be received by the Funds comprise cash only. From time to time and subject to the requirements in Appendix 4, the policy on levels of collateral required and haircuts may be adjusted, at the discretion of the Investment Manager, where this is determined to be appropriate in the context of the specific counterparty, the characteristics of the asset received as collateral, market conditions or other circumstances.

Distribution Policy

The Directors do not intend to declare or pay any dividends, except in the case of the distributing Share Classes listed in **Appendix 2**. The dividends which accrue monthly shall normally be paid at the end of each month. The dividends which accrue for the half year periods ending 30 June and 31 December shall normally be paid by the end of August and February respectively in each year. The dividends which accrue for the quarter year periods ending 31 March, 30 June, 30 September and 31 December shall normally be paid by the end of February, May, August and November respectively in each year. In any event, all dividends will be paid within four months of the dividend declaration date. Details of the distributing policy and frequency of each of the Funds are set out in **Appendix 2**.

Dividends may be paid out of net revenue (including interest and dividends) plus realised and unrealised profits on the disposal/valuation of investments and other funds, less realised and unrealised losses (including fees and expenses).

Any dividend will be paid by telegraphic transfer. Any dividend which is unclaimed six years from the date it became payable shall be forfeited and become the property of the relevant Fund.

Shareholders should note that 100% of the investment management fees and operational expenses of the FSSA Asian Equity Plus Fund, the First Sentier Asian Property Securities Fund, the First Sentier Emerging Markets Bond Fund, the First Sentier Global Credit Income Fund, the First Sentier Global Listed Infrastructure Fund, the First Sentier Global Property

Securities Fund, the First Sentier Multi-Asset Growth and Income Fund, the First Sentier Responsible Listed Infrastructure Fund, the First Sentier US High Yield Bond Fund, and the First Sentier US High Yield Quality Bond Fund will be charged to the capital of the relevant Fund. The reason for charging these expenses against capital is to seek to increase the amount of distributable income but this may be achieved by foregoing the potential for future capital growth. This will have the effect of lowering the capital value of your investment. Thus on redemptions of holdings, Shareholders may not receive back the full amount invested. Please note that in the case of the Class I (Distributing) Shares, Class I (Sterling Distributing) Shares and Class I (Hong Kong Dollar Distributing) Shares of the Funds stated above, distributions will be reinvested in the Fund unless the Shareholder otherwise specifies in writing.

Monthly Distributing Share Classes

In the case of monthly distributing Share Classes, the monthly dividend rate per Share will be calculated by the Investment Manager based on the estimated income which is attributable to that Share Class.

Any fees and expenses relating to these Share Classes will be charged against capital to increase the amount of distributable income but this may be achieved by foregoing the potential for future capital growth.

Whilst this Share Class will provide the benefit of a regular dividend payment, Shareholders should be aware that in some cases an adjustment to the payment may be required, and this may result in a decrease or increase in dividend rate and payment. The Investment Manager will review the dividend rate for each such Share Class at least semi-annually, but may adjust the dividend rate more frequently if necessary to reflect changes in the expected income levels.

Shareholders should also be aware that in maintaining a regular dividend payment, at times dividend may be paid out of capital of the Fund instead of income and this may result in an erosion of the capital invested given the lack of potential for future capital growth and this cycle may continue until all capital is depleted.

The payment of dividends out of capital may have different tax implications from the payment of dividends out of income and it is recommended that investors seek advice in this regard.

Dividends for these Share Classes will normally be paid to Shareholders by the end of each month in the currency of the relevant Share Class.

The Company may be required to withhold tax on dividends paid to Shareholders at the applicable rate, unless it has received from the Shareholder or Shareholders a declaration in the prescribed form, confirming that the Shareholder is not an Irish Resident from whom it is required to deduct tax. In order to deduct any tax liability that may arise, the Company reserves the right to redeem such number of Shares held by such Shareholder or Shareholders.

BORROWINGS

A Fund may not borrow money, grant loans or act as guarantor on behalf of third parties, except as follows:-

- (i) foreign currency may be acquired by means of a back-to-back loan. Foreign currency obtained in this manner is not classed as borrowings for the purposes of paragraph (ii) below provided that the offsetting deposit (a) is denominated in the Base Currency of each Fund and (b) equals or exceeds the value of the foreign currency loan outstanding provided further that foreign currency borrowings do not exceed the value of the back to back deposit;
- (ii) borrowings not exceeding 10% of the Net Asset Value may be made on a temporary basis. The Company and the Depositary may give a charge over the assets of the Company in respect of a relevant Fund in order to secure such borrowings.

A Fund may not sell any of its investments when such investments are not in the Fund's ownership.

BUYING, SELLING AND SWITCHING SHARES

Buying Shares

Shares may be bought on every Dealing Day by sending a completed application form for initial subscriptions to the Administrator, the Investment Manager in its role as Hong Kong representative, the Edinburgh office in its role as Distributor, or the Singapore office in its role as Distributor before the dealing cut-off time of 10.00 a.m. (Irish time) on any Dealing Day. By prior agreement with the Investment Manager or a designated Distributor, subsequent subscriptions will be accepted on the basis of a faxed application form or letter of instruction where a signed original account application form and any required supporting documentation (including all required antimoney laundering documentation) has been provided in advance to the Administrator.

In addition, following any initial subscription, subsequent subscriptions may be accepted electronically in such format or method as shall be agreed in writing in advance with the Administrator and subject to and in accordance with the requirements of the Central Bank.

For Shares bought via a financial representative or local dealing office, the respective intermediary is responsible for transmitting all documentation and subscription moneys to the Administrator on a timely basis for each Dealing Day. Subscription moneys must be received within 4 Business Days of the relevant Dealing Day for all Funds except in relation to the FSSA China A Shares Fund where subscription moneys must be received within 2 Business Days of the relevant Dealing Day ("Settlement Deadline"). Subscriptions placed with a financial representative or a local dealing office may be subject to different procedures which may delay receipt by the Administrator and consequently may affect the date of Share allotment. Contract Notes are issued on the Business Day following the relevant Dealing Day on which deals are placed. The dealing cut-off time is 10:00 a.m. (Irish time) on any Dealing Day.

Shares in any Class in any Fund which has not yet been issued will be offered at the initial offer price per Share (exclusive of the sales charge) during the Initial Offer Period as detailed in Appendix 2.

Where a Class of Shares in any Fund is being re-offered as a consequence of the Class of Shares having been issued and then redeemed in full, then subscriptions for such Shares will be accepted and shares will be offered at the initial offer price. The Share Classes are shown in Appendix 2. Subscription requests made during the Initial Offer Period should be received on or before the dealing cut-off time (10.00 a.m. (Irish time)) on the final day of the Initial Offer Period. Any subscriptions received after the dealing cut-off time on the final day of the Initial Offer Period will be processed on the next Dealing Day and Shares shall be issued at the relevant Net Asset Value per Share on the Dealing Day on which they are issued.

Details of the minimum and subsequent investment for each Share Class are set out in Appendix 2. Applications during the Initial Offer Period should be sent to the office of the Investment Manager, either to its Edinburgh office in its role as Distributor, or its Singapore office in its role as Distributor (for onward transmission to the Administrator) to arrive as per the dealing deadline. The end of the Initial Offer Period is determined by the Directors at their discretion, however, typically the Initial Offer Period ends following the receipt by the Company of the initial subscription in a particular Share Class. At the end of the Initial Offer Period, Shares in the relevant Fund will be allotted to investors provided that cleared funds have been received at the close of the relevant Initial Offer Period.

After Shares have been allotted at the end of the Initial Offer Period, the Investment Manager will invest in accordance with the investment policy of the relevant Fund. The period of time taken to invest will depend on the Investment Manager's view of the market in general and on individual stocks. Investors will only become exposed to market movements once investment has occurred. No subscription monies will be invested during the Initial Offer Period. No interest will accrue on the subscription monies during the Initial Offer Period. If the application for subscription is not

successful, the subscription monies will be returned (where permitted by applicable law) without interest.

Following the Initial Offer Period, Shares shall be issued at the relevant Net Asset Value per Share as determined on the Dealing Day on which they are issued.

A sales charge may be payable to the Investment Manager upon subscriptions for Shares. Such sales charge will be charged as a percentage of the amount subscribed in a particular Class. Details of the maximum sales charge payable in respect of each Class of Share are set out in **Appendix 2**. The maximum sales charge will not exceed 5% of the amount subscribed in a particular Class. The Directors may, in their absolute discretion, vary or waive the amount of sales charge payable by investors on any Dealing Day.

An Anti-Dilution Adjustment¹ may be payable by the Shareholder from time to time as determined by the Investment Manager (which Anti-Dilution Adjustment shall not exceed 2% of the subscription monies obtained on the Dealing Day on which the subscription is effected). If there are net subscriptions for Shares by investors on a Dealing Day, then the Investment Manager may have to purchase investments for the Fund and in doing so the Fund will incur dealing costs. An Anti-Dilution Adjustment reduces the effect of these costs by increasing the Net Asset Value per Share to investors in these circumstances to cover those dealing costs. Any Anti-Dilution Adjustment applicable will be included in the subscription price on any day on which a Fund receives net subscriptions. The amount of the Anti-Dilution Adjustment is paid into the Fund for the protection of continuing Shareholders in that Fund. The Anti-Dilution Adjustment is not applied for the benefit of the Company. The Anti-Dilution Adjustment may be applied in respect of all of the Funds. The decision on whether or not to make a dilution adjustment, and the level of adjustment to make in particular circumstances or generally, will be made in line with the Investment Manager's policy on anti-dilution which has been specifically adopted in relation to the Company. The price of each Class of Share in a Fund will be calculated separately but any dilution adjustment will in percentage terms affect the price of Shares of each Class identically. Further information on how Anti-Dilution Adjustment is applied can be obtained on request from the Company or the Investment Manager.

Investors who place subscriptions with their financial representative or local dealing office should be aware that customer service fees may be charged by these entities, in addition to any sales charge. Investors should consult their financial adviser for more information. Such fees are not paid by the Fund and are a matter of agreement between the relevant financial representative or local dealing office and the investor.

Fractions of not less than one-thousandth of a Share may be issued. Subscription moneys representing smaller fractions of Shares will not be returned to the applicant but will be retained as part of the assets of the relevant Fund. Payment should be made in one of the ways specified in the application form. Settlement of a purchase transaction must occur within four Business Days after the Dealing Day for all Funds except in relation to the FSSA China A Shares Fund where settlement must occur within two Business Days.

If cleared funds are not received within this period, the Administrator if instructed to do so by the Directors may cancel any allotment of Shares in respect thereof. Neither the Company nor the Administrator will be responsible for any losses caused to the investor as a result of any such cancellation. Any costs incurred by the Company as a result of an investor's failure to transmit cleared funds by the deadline shall be borne by the investor. In particular, in such an event the investor shall indemnify and hold harmless the Company and the Administrator for any loss suffered as a result of the investor's failure to transmit the subscription monies in a timely fashion. In the event that the Directors decide not to cancel a provisional allotment of Shares notwithstanding that cleared funds have not been received by the Company by the Settlement Deadline, the Directors reserve the right to charge interest (at a rate equal to any overdraft interest

¹ In certain jurisdictions an Anti-Dilution Adjustment is referred to as a swing pricing adjustment.

incurred by or on behalf of the Company as a result of cleared funds not being transmitted or such other reasonable rate as the Directors may from time to time determine) on such subscription monies commencing on the Settlement Deadline. In the event that a provisional allotment of Shares is subsequently cancelled, the Directors reserve the right to recover any market losses associated with the investor's failure to transmit cleared funds by the deadline and the resulting cancellation.

The Directors reserve the right to process a subscription order received after the dealing cut-off time of 10.00 a.m. (Irish time) in exceptional circumstances which are documented, provided that all subscription orders are received prior to 11.00 a.m. (Irish time) on the relevant Dealing Day. Subject to the Directors discretion, any subscription orders received after the dealing cut-off time of 10.00 a.m. (Irish time) will be held over until the next Dealing Day. The Directors may refuse to accept a new subscription or a switch from another Fund. The Articles of Association provide that the Company may issue Shares in a Fund in exchange for investments acquired in accordance with the investment objectives, policies and restrictions of the relevant Fund. No Shares shall be issued until the investments are vested in the Depositary. The number of Shares issued in exchange for a subscription *in specie* must not exceed the number of Shares that would have been issued for the cash equivalent. The value of the investments in the Company shall be determined by the Directors in accordance with the Articles of Association as at 11 a.m. (Irish time) on the relevant Dealing Day or at the end of the Initial Offer Period. The Directors and the Depositary must be satisfied that the terms of any such exchange will not be likely to result in any material prejudice to the existing Shareholders of the relevant Fund.

Measures aimed towards the prevention of money laundering, within the jurisdiction of the Administrator, will require a detailed verification of the applicant's identity, address and source of funds. Depending on the circumstances of each application, a detailed verification of source of funds might not be required where (i) the applicant makes the payment from an account held in the applicant's name at a recognised financial institution or (ii) the application is made through a recognised intermediary. These exceptions will only apply if the financial institution or intermediary referred to above is within a country recognised by Ireland as having equivalent anti-money laundering regulations. By way of example an individual will be required to produce a copy of a passport or identification card duly certified by a notary public, together with two documents verifying his/her address such as a utility bill or bank statement duly certified by a notary public. Corporate applicants will require production of certified copies of the certificate of incorporation (and any change of name), memorandum and article of association (or equivalent), a list of authorised signatories, a list of all directors and shareholders holding 10% or more of the share capital, and their names, occupations, residential address and business address and dates of birth. The Administrator reserves the right to request such information as is necessary to verify the identity, address, source of funds and certain other details of an applicant. In the event of delay or failure by the applicant to produce any information required for verification purposes the Administrator or the Company may refuse to accept the application and all subscription moneys. Each applicant for Shares acknowledges and agrees that each of the Administrator, the Distributor, and the Company shall be indemnified and held harmless by the applicant against any loss arising as a result of failure to process their application for, or request for the redemption of Shares, if such information and documentation as has been requested by the Administrator, the Distributor or the Company has not been provided by the applicant. If an application is rejected, subscription monies will be returned where permitted by Irish anti-money laundering legislation. In the event that any Shareholder fails to provide information required by the Administrator in connection with the prevention of money laundering the Company will suspend the payment of any redemption proceeds to such Shareholder until such time as the outstanding information has been provided.

Before subscribing for Shares, an investor will be required to complete a declaration of tax residency or status in the form prescribed by the Revenue Commissioners of Ireland.

Shares may not be issued other than to a person who represents in writing to the Directors that they (a) are not a U.S. Person and are not purchasing the Shares for the account or benefit of a U.S. Person, (b) agree to notify the Directors promptly if, at any time while they remain a holder of any Shares, they become a U.S. Person or shall hold any Shares for the account or benefit of a

U.S. Person, and (c) agree to compensate the Company and the Directors from and against any losses, damages, costs or expenses arising in connection with a breach of the above representation and agreements.

Form of Shares and Share Certificates

The Administrator records ownership of Shares electronically in the Share register, allocates an account number to each Shareholder and issues confirmations of ownership in the form of completion notices to Shareholders. It is not proposed to issue share certificates.

Redeeming Shares

Shareholders may redeem Shares on any Dealing Day by sending a completed redemption request form or a letter of instruction to the Administrator, a financial representative or the local dealing office by 10.00 a.m. (Irish time) on a Dealing Day. The Directors reserve the right to process a redemption order received after the dealing cut-off time of 10.00 a.m. (Irish time) in exceptional circumstances which are documented, provided that in any event the redemption order is received prior to 11.00 a.m. (Irish time) on the relevant Dealing Day. By prior agreement with the Investment Manager or a designated Distributor, payment will be made to Shareholders on the basis of a faxed redemption request form where a signed original account application form and any required supporting documentation including any documentation required for anti-money laundering purposes has been provided in advance to the Administrator. Redemption proceeds will not be paid unless the original of the application form used on initial subscription and all relevant anti-money laundering documentation has been received by the Administrator. Where redemption requests are received by fax, payments will be made only to the account on record of the relevant Shareholder. Any changes to a Shareholder's account details will be made only upon receipt of original documentation by the Administrator.

In addition, redemption requests may also be accepted electronically (in such format or method as shall be agreed in writing in advance with the Administrator and subject to and in accordance with the requirements of the Central Bank).

If you apply to redeem Shares via a financial representative or local dealing office, that intermediary is responsible for transmitting all documentation to the Administrator on a timely basis for each Dealing Day. Redemption payments will be made upon receipt by the Administrator of all required original documentation.

An Anti-Dilution Adjustment² may be payable by the Shareholder from time to time as determined by the Investment Manager (which Anti-Dilution Adjustment shall not exceed 2% of the redemption monies obtained on the Dealing Day on which the redemption is effected). If there are net redemptions of Shares by investors on a Dealing Day, then the Investment Manager may have to sell investments in the Fund and in doing so the Fund will incur dealing costs. An Anti-Dilution Adjustment reduces the effect of these costs by decreasing the Net Asset Value per Share to investors in these circumstances to cover those dealing costs. Any Anti-Dilution Adjustment applicable will be included in the redemption price on any day on which a Fund incurs net redemptions. The amount of the Anti-Dilution Adjustment is paid into the Fund for the protection of continuing Shareholders in that Fund. The Anti-Dilution Adjustment is not applied for the benefit of the Company. The Anti-Dilution Adjustment may be applied in respect of all of the Funds. The decision on whether or not to make a dilution adjustment, and the level of adjustment to make in particular circumstances or generally, will be made in line with the Investment Manager's policy on anti-dilution which has been specifically adopted in relation to the Company. The price of each Class of Share in a Fund will be calculated separately but any dilution adjustment will in percentage terms affect the price of Shares of each Class identically. Further information on how Anti-Dilution

21

² In certain jurisdictions an Anti-Dilution Adjustment is referred to as a swing pricing adjustment.

Adjustment is applied can be obtained on request from the Company or the Investment Manager.

Any purchase of Shares is intended to be a medium to long term investment. To the extent that any client is trading on their account by way of excessive or short term trading rather than investing, the Directors reserve the right to reject subsequent subscription orders from such clients.

In the interests of Shareholder protection, the Directors may limit the number of Shares of any Fund redeemed on any Dealing Day to 10% of the total number of Shares of that Fund in issue or 10% of the Net Asset Value of that Fund. Currently, unless the Directors determine otherwise, the limit applied to redemption requests on any Dealing Day is 10% of the total number of Shares of that Fund in issue as described above. The limitation will apply pro rata so that all Shareholders wishing to redeem Shares on that Dealing Day will realise the same proportion. Shares not redeemed but which would otherwise have been redeemed will be carried forward for redemption on the next Dealing Day and will be treated as if they were received on each subsequent Dealing Day until all of the Shares to which the original repurchase request related have been repurchased.

If requests for redemption are carried forward the Administrator will inform the relevant Shareholders.

Where a redemption request would result in more than 5% of the Net Asset Value of the Shares of any Fund being repurchased on any Dealing Day, the Company may satisfy the redemption request in whole or in part by a distribution of investments of the relevant Fund in specie. This will occur by serving a notice of the Company's intention to the relevant Shareholder provided that such a distribution is approved by the Depositary, would not be prejudicial to the interests of the remaining Shareholders and prior consent is obtained from the relevant Shareholder. After the Shareholder receives notice of the Company's intention to satisfy the redemption request in whole or part by such a distribution of assets, the Shareholder may require the Company instead of transferring those assets to arrange for the sale and payment of the net proceeds instead of transferring the assets. The Shareholder assumes the market risk in the event of any unfavourable market movement between the Dealing Day and the date the assets are sold.

Redemption proceeds will normally be paid by the Company within three Business Days of the acceptance of the redemption request and any other relevant documentation. The maximum time period between the deadline for receipt of a properly documented redemption request and the payment of redemption proceeds will be 14 calendar days. Payment may be made by electronic funds transfer to the account of the registered holder as indicated on the application form.

Subscription and Redemption Collection Account

The Company has established a collection account(s) at umbrella level in the name of the Company (an "**Umbrella Cash Collection Account**"), and has not established such accounts at sub-fund level. All subscriptions into and redemptions and distributions due from the Funds will be paid into an Umbrella Cash Collection Account. Monies in an Umbrella Cash Collection Account, including subscription monies received in respect of a Fund prior to the relevant deadline, do not qualify for the protections afforded by the Investor Money Regulations.

Pending issue of the Shares and / or payment of subscription proceeds to an account in the name of the relevant Fund, and pending payment of redemption proceeds or distributions, monies in an Umbrella Cash Collection Account are assets of the relevant Funds to which they are attributable, and the relevant investor will be an unsecured creditor of the relevant Fund in respect of amounts paid by or due to it.

All subscriptions (including subscriptions received in advance of the issue of Shares) attributable to, and all redemptions, dividends or cash distributions payable from, a Fund will be channelled and managed through an Umbrella Cash Collection Account. Subscriptions amounts paid into an Umbrella Cash Collection Account will be paid into an account in the name of the Company /

Depositary on behalf of the relevant Fund. Redemptions and distributions, including blocked redemptions or distributions, will be held in an Umbrella Cash Collection Account until payment due date (or such later date as blocked payments are permitted to be paid), and will then be paid to the relevant or redeeming Shareholder.

The Depositary will be responsible for safe-keeping and oversight of the monies in the Umbrella Cash Collection Accounts, and for ensuring that relevant amounts in the Umbrella Cash Collection Accounts are attributable to the appropriate Funds.

The Company and the Depositary have agreed an operating procedure in respect of the Umbrella Cash Collection Accounts, which identifies the participating Funds of the Company, the procedures and protocols to be followed in order to transfer monies from the Umbrella Cash Collection Accounts, the daily reconciliation processes, and the procedures to be followed where there are shortfalls in respect of a Fund due to late payment of subscriptions, and / or transfers to a Fund of moneys attributable to another Fund due to timing differences.

Where subscription monies are received in an Umbrella Cash Collection Account without sufficient documentation to identify the investor or the relevant Fund, such monies shall be returned to the relevant investor. Failure to provide the necessary complete and accurate documentation is at the investor's risk.

Compulsory Redemption or Transfer of Shares and Forfeiture of Distributions

The Company may from time to time impose such restrictions as it may think necessary for the purpose of ensuring that no Shares are acquired or held by any person in circumstances:

- a. which constitute a breach of the law or requirement of any country or governmental authority of any country or territory; or
- b. where in the opinion of the Directors, the holding might result in the Company incurring any liability to taxation or suffering pecuniary or administrative disadvantages which the Company or the Shareholders might not otherwise suffer or incur: or
- c. where such person is a U.S. Person or is holding the Shares for the account or benefit of a U.S. Person (other than pursuant to an exemption available under U.S. law).

In these circumstances, the Company may compulsorily repurchase or transfer the Shares of the relevant person in accordance with the Articles of Association.

The Articles of Association of the Company permit the Company to redeem Shares where, during a period of six years no cheque in respect of any dividend has been cashed and no acknowledgement has been received in respect of any Share certificate or other confirmation of ownership sent to the Shareholder. The redemption proceeds will be held in a separate interest bearing account and the Shareholder shall be entitled to claim the amount standing to his credit in such account.

Transfer of Shares

All transfers of Shares shall be effected by transfer in writing in any usual or common form and shall state the full name and address of the transferor and the transferee. The instrument of transfer of a Share shall be signed by or on behalf of the transferor. The transferor shall be deemed to remain the holder of the Share until the name of the transferee is entered in the share register. Where the transferee is not an existing Shareholder in a Fund, the transferee must complete an application form and comply with the relevant anti-money laundering procedures. The Directors may decline to register any transfer of Shares if it would leave the Shareholder holding below the currency equivalent of the minimum initial investment for the relevant Fund or would otherwise infringe the restrictions on holding Shares outlined above. The registration of transfers may be suspended for periods determined by the Directors, provided that registration shall never be

suspended for more than thirty days in any year. The Directors may decline to register any transfer of Shares unless the instrument of transfer is deposited at the registered office of the Company or any other place the Directors may reasonably require, and is provided together with evidence as the Directors may reasonably require showing the right of the transferor to make the transfer.

Shares may not be transferred other than to a person who represents in writing to the Directors that they (a) are not a U.S. Person and are not purchasing the Shares for the account or benefit of a U.S. Person, (b) agree to notify the Directors promptly if, at any time while they remain a holder of any Shares, they become a U.S. Person or shall hold any Shares for the account or benefit of a U.S. Person, and (c) agree to compensate the Company from and against any losses, damages, costs or expenses arising in connection with a breach of the above representation and agreements.

Market Timing

With reasonable grounds, the Directors may refuse to accept a new subscription or a switch from another Fund. In particular, the Directors may exercise this discretion if they believe the investor or potential investor has been engaged in, or intends to engage in, market timing activities.

Withholdings and Deductions

The Company will be required to withhold parts of certain payments to certain Shareholders as required by local laws, regulations or contractual obligations with other jurisdiction's tax authorities.

The Company will be required to account for Irish tax on the value of the Shares repurchased or transferred at the applicable rate unless it has received from the Shareholder a declaration in the prescribed form confirming that the Shareholder is not an Irish Resident. The Company will be required to account for non-Irish tax on the value of the Shares repurchased or transferred at the applicable rate unless it has received from the Shareholder a declaration in the prescribed form confirming that the Shareholder is not a person in respect of whom it is necessary to deduct tax.

The Company reserves the right to repurchase such number of Shares held by a Shareholder as may be necessary to discharge the tax liability arising. The Company reserves the right to refuse to register a transfer of Shares until it receives a declaration as to the transferee's residency or status in the form prescribed by the Company.

The Company may be required to collect additional information from Shareholders, throughout the duration of the relationship between the Company and its Shareholders, as required by local laws, regulations or contractual obligations with other jurisdictions' tax authorities, such as the IRS.

In addition to collecting additional information, the Company may require Shareholders to provide self-certifications or additional documents as required by local laws, regulations or contractual obligations with other jurisdictions' tax authorities.

Exchanges / Switching

Accumulation Shares of one Class in a Fund may be exchanged for Distributing Shares of a Class with the same Class designation in the same Fund or vice versa, at the Net Asset Value per Share subject to a discretionary switching fee of up to 1% of the Net Asset Value of the Shares to be exchanged. Shares of one Fund may be exchanged for Shares of the same class of another Fund at Net Asset Value per Share subject to a discretionary switching fee of up to 1% of the Net Asset Value of the Shares to be exchanged. The switch will be processed by redemption of the original Shares and subscription into the other Shares or Fund, as the case may be. Both transactions will be carried out under the same procedures as outlined above. A switch will not be processed when it would leave a Shareholder holding below the minimum holding in either Fund. The Company may refuse any exchange order in circumstances where the Company believes that such an order could have a detrimental effect on a Fund or the Company. Your financial representative or local dealing office may charge a fee to process exchanges or switches. Such fees are not paid by the

Fund and are a matter of agreement between the financial representative or local dealing office and the investor.

Publication of Prices

The Net Asset Value per Share of the relevant Classes of Shares or Funds that are available to Hong Kong investors will normally be published daily on the website **www.firstsentierinvestors.com**. Hong Kong investors should consult the latest available "Supplement for Hong Kong Investors" for further information on the publication of Net Asset Value per Share.

The Net Asset Value per Share of certain Classes (including the above exceptions) will also normally be quoted on the Reuters screen service and published daily on the website www.firstsentierinvestors.com.

Prices for all Shares of all Funds will also be available from the Investment Manager, the Administrator and the Distributors.

Currency Conversions

Where a subscription, redemption, switch or distribution takes place in a currency other than the Base Currency of the Fund and a currency conversion is required, it will take place at prevailing exchange rates.

VALUATION OF THE COMPANY

The Net Asset Value of each Fund is calculated at 11.00 a.m. (Irish time) on each Dealing Day.

The Net Asset Value of each Fund shall be determined by reference to the value of all the assets less all the liabilities of the relevant Fund. The Net Asset Value per Share shall be calculated by dividing the Net Asset Value of the relevant Fund by the number of Shares of the relevant type outstanding, and by rounding the result to the nearest four decimal places. This rounding may be up or down. For example, 12.443349 will be rounded down to 12.4433, whereas 12.443350 will be rounded up to 12.4434.

The Net Asset Value is calculated by the Administrator.

Where a Fund is made up of more than one Share Class, the Net Asset Value of each Class is determined by calculating the amount of the Net Asset Value of the Fund attributable to each Class. The Net Asset Value of a Fund attributable to a Class shall be determined by establishing the number of Shares in issue in that Class and the number of Shares of that Class in respect of which subscription orders (net of redemption orders) have been accepted as at the most recent Net Asset Value calculation and by allocating relevant fees and Class Expenses to the Class and making appropriate adjustments to take account of distributions paid out of the Fund, if applicable, and apportioning the Net Asset Value of the Fund accordingly. The Net Asset Value per Share of a Class shall be calculated by dividing the Net Asset Value of the Class by the number of Shares in issue in that Class plus the number of Shares of that Class in respect of which subscription orders after deduction of any redemption orders have been accepted (adjusted to the nearest whole unit of the Base Currency) as at the most recent Net Asset Value calculation immediately preceding the current calculation of the Net Asset Value per Share. Class Expenses, fees and charges relating specifically to a Class will be charged to the relevant Class. Class Expenses, fees and charges not attributable to any particular Class will be allocated amongst the Classes based on their respective Net Asset Values or any other reasonable basis approved by the Depositary, taking into account the nature of the Class Expenses, fees and charges.

Valuation of Assets

Securities listed or dealt in on a Regulated Market shall be valued on the basis of the middle market price (if bid and offer prices are available) as at 11.00 a.m. (Irish time) on the relevant Dealing Day, or if there is no middle market price available at such time (i.e. there are no bid and/or offer prices available), at the last traded price available as at 11.00am (Irish time) on the relevant Dealing Day. Where a security is listed or dealt on more than one Regulated Market, the Directors may, at their absolute discretion, select any one of these Regulated Markets for such purposes.

The value of any security which is not listed or dealt on a Regulated Market, or of any security which is normally listed or dealt on a Regulated Market but for which the price is unrepresentative or currently unavailable, shall be the probable realisation value thereof as ascertained with care and in good faith by either (1) the Directors or (2) a competent person appointed by or on behalf of the Directors and approved for the purpose by the Depositary. For this purpose the Directors may also value such security by any other means, provided that the value is approved by the Depositary.

The value of any cash in hand or on deposit, prepaid expenses, cash dividends and interest declared or accrued and not yet received as at 11.00 a.m. (Irish time) on each Dealing Day shall be deemed to be the full amount thereof, unless the Directors are of the opinion that the same is unlikely to be paid or received in full in which case the value shall be arrived at after making such discount to reflect the true value thereof as at 11.00 a.m. (Irish time) on the relevant Dealing Day.

The value of any demand notes, promissory notes and accounts receivable shall be deemed to be the face value or full amount thereof after making such discount as the Directors may consider appropriate to reflect the true current value thereof as at 11.00 a.m. (Irish time) on the relevant Dealing Day.

Certificates of deposit, treasury bills, bank acceptances, trade bills and other negotiable instruments shall each be valued on a "straight line" basis by which the difference between their gross costs and their value at maturity (including interest accrued at maturity) is divided by the number of days from acquisition to maturity and the appropriate sum is added daily as from the date of acquisition and totalled as at 11.00 a.m. (Irish time) on the relevant Dealing Day. A review of this amortised cost valuation vis-à-vis market valuation will be carried out in accordance with the requirements of the Central Bank.

Forward foreign exchange contracts shall be valued by reference to the price as at 11.00 a.m. (Irish time) at which a new forward contract of the same size and maturity could be undertaken.

The value of any futures contracts, share price index futures contracts and options which are dealt in on a Regulated Market shall be calculated by reference to the settlement price as determined by the Regulated Market in question as at 11.00 a.m. (Irish time) on the relevant Dealing Day, provided that where it is not the practice for the relevant Regulated Market to quote a settlement price, or such settlement price is not available for any reason at 11.00 a.m. (Irish time) on any Dealing Day, such value shall be the probable realisation value thereof as ascertained with care and in good faith by either (1) the Directors or (2) a competent person appointed by or on behalf of the Directors and approved for the purpose by the Depositary.

Derivative instruments not traded on an exchange shall be valued daily by the counterparty to the transaction and the valuation shall be approved or verified at least weekly by an independent party approved by the Depositary.

The value of units or shares or other similar participations in any collective investment scheme which provides for the units or shares or other similar participations therein to be redeemed at the option of the holder, shall be valued at the last available net asset value per unit or share or other similar participation or (if bid and offer prices are published) the last available bid price.

Notwithstanding any of the foregoing sub-paragraphs, the Directors may in consultation with the Depositary where required by applicable laws adjust the value of any investment(s) or other property of a Fund if, having regard to currency, applicable rate of interest, anticipated rate of dividend, maturity, marketability, liquidity and/or such other considerations as they may deem relevant, they consider that such adjustment is required to reflect the fair value thereof as at 11.00 a.m. (Irish time) on the relevant Dealing Day.

If in any case a particular value is not ascertainable as above provided or if the Directors shall consider that some other method of valuation better reflects the fair value of the relevant investment(s) then in such case the method of valuation of the relevant investment(s) shall be such as the Directors in their absolute discretion shall determine with the approval of the Depositary.

Suspension of Calculation of Net Asset Value

The Directors, after consulting with the Depositary and having regard to the best interest of the Shareholders of the relevant Class in a Fund, may temporarily suspend the calculation of the Net Asset Value of any Shares, the sale of Shares and the right of Shareholders to require the redemption or exchange of Shares of any Class during:-

- (a) any period when any of the principal markets or stock exchanges on which a substantial part of the investments of the relevant Fund are quoted, listed or dealt is closed, otherwise than for ordinary holidays, or during which dealings therein are restricted or suspended;
- (b) any period when, as a result of political, economic, military or monetary events or any circumstances outside the control, responsibility and power of the Directors, disposal or valuation of investments of the relevant Fund is not reasonably practicable without this being seriously detrimental to the interests of Shareholders of the relevant class or if, in the opinion of the Directors, the Net Asset Value per Share cannot fairly be calculated;

- (c) any breakdown in the means of communication normally employed in determining the price of any of the Fund's investments or when for any other reason the current prices on any market or stock exchange of any assets of the relevant Fund cannot be promptly and accurately ascertained; or
- (d) any period during which the Fund is unable to repatriate funds required for the purpose of making payments due on a redemption of Shares of any class or during which the transfer of funds involved in the acquisition or realisation of investments or payments due on redemption of Shares cannot, in the opinion of the Directors, be effected at normal prices or normal rates of exchange;
- (e) any period following the service of a notice convening a meeting of the Shareholders to consider a proposal to wind up the Company or a Fund; or
- (f) any period when the Directors determine that it is in the best interests of the Shareholders to do so.

The Central Bank may also require the suspension of the redemption of Shares of any Fund in the interests of the Shareholders.

The Company will notify Shareholders who have requested purchase, exchange or sale of Shares of any such suspension and any such request (save those in respect of which the Directors have accepted a withdrawal) will be dealt with on the first Dealing Day after the suspension is lifted subject to the limitation referred to above. Any such suspension will be notified without delay to the Central Bank. Where possible, all reasonable steps will be taken to bring any period of suspension to an end as soon as possible.

FEES AND EXPENSES

General

The Investment Manager and the Company have agreed that the ordinary operating expenses of the Class II Shares of the following funds shall be set at the following ratios as measured by the percentage of net assets:- FSSA China Growth Fund - 2.25%; FSSA Asian Growth Fund - 2.3%; and FSSA Indian Subcontinent Fund - 3%. For Class II Shares only, when normal operating expenses of a Fund exceed these expense ratios, the Investment Manager will waive its fees and absorb other expenses of the Fund to maintain the set expense ratio. When normal operating expenses of a Fund fall below the set expense ratios, the Fund will pay the Investment Manager the amount equal to the difference between the actual expense ratio and the set expense ratio. Any amount waived and/or absorbed by the Investment Manager and the amount of any difference paid to the Investment Manager will be disclosed in the annual audited report.

Subject to the above paragraph, each Fund shall pay all of the ordinary operating expenses and the proportion of the Company's ordinary operating expenses allocated to that Fund. To the extent that ordinary operating expenses are allocable to a specific Class of a Fund, that Class shall bear such expenses.

Ordinary operating expenses include investment management fees and expenses; depositary and sub-custodian fees, charges and expenses, administration fees, charges and expenses including fees payable to any sub-administrator, local dealing office and support service provider (whose fees and expenses will be at normal commercial rates); insurance; the costs and expenses of preparing, translating, printing, updating and distributing the Company's prospectuses, annual and semi-annual reports and other documents furnished to current and prospective Shareholders; the costs and expenses of obtaining authorisations or registrations of the Funds or of any of their Shares with regulatory authorities in various jurisdictions; the costs and expenses of listing and maintaining a listing of Shares on any stock exchange; the costs and expenses of publishing the Net Asset Value; the costs and expenses of convening and holding Directors' and Shareholders' meetings; Directors' fees and expenses as determined from time to time including Director and officer liability insurance premiums; and professional fees for legal, auditing and other consulting services and such other costs and expenses (excluding non-recurring and extraordinary costs and expenses) as may arise from time to time and which have been approved by the Directors as necessary or appropriate for the continued operation of the Company or a Fund. Operating expenses do not include the costs of acquiring and disposing of investments including transaction charges and brokerage, interest expenses, taxes withheld by a country in which a Fund invests, capital gains taxes and any exceptional or extraordinary taxes, losses, costs and expenses or any litigation costs or expenses incurred in connection therewith.

All costs and expenses incurred in the currency hedge transactions will be borne by the relevant Currency Hedged Share Class.

Investment Management Fees

The Investment Manager shall be paid an investment management fee out of the assets of each Fund. Such fee will be charged as a percentage of the Net Asset Value of each Fund. The Investment Manager may delegate the investment management function to Sub-Investment Managers. Details of the Sub-Investment Managers shall be provided to Shareholders on request. The Investment Manager shall pay out of its investment management fee the fees and out of pocket expenses of the Sub-Investment Managers.

The Investment Manager may under the Investment Management Agreement charge an investment management fee up to a rate of 3% per annum of the Net Asset Value of each relevant Fund or such other higher percentage per annum as may be approved by a resolution of Shareholders. Details of the investment management fee charged in respect of each Class of Shares of each Fund are set out in **Appendix 2**. The Company will give Shareholders three months' notice in writing of any increase in the current investment management fee. The Company

pays the investment management fee monthly in arrears and calculates it by reference to the Net Asset Value of each Share Class as at each Dealing Day. The Company also pays out of the assets of each Fund any expenses reasonably incurred by the Investment Manager in accessing computer systems where such access is necessary in order for it to perform its duties in relation to the Company.

The Investment Manager may, in its sole discretion, from time to time waive all or part of the investment management fee currently chargeable to the relevant class of Shares of each Fund as set out in Appendix 2.

Depositary and Administrator Fees

The Administrator is entitled to a fee of up to 0.03% per annum of the Net Asset Value of each Fund. The Administrator's fee described above is determined by reference to the calculation of the Net Asset Value of each Fund on each Dealing Day and is payable monthly in arrears.

Transaction charges are payable to the Administrator out of the assets of each Fund at normal commercial rates for processing subscriptions, redemptions, transfers and other Shareholder related transactions and administrative activities. The Administrator is entitled to reimbursement of all reasonable out-of-pocket expenses incurred on behalf of the relevant Fund, out of the assets of each Fund.

The Depositary is entitled to a fee of 0.01% per annum of the Net Asset Value of each Fund. The Depositary's fee described above is determined by reference to the calculation of the Net Asset Value of each Fund on each Dealing Day and is payable monthly in arrears.

In addition, the Depositary shall be entitled to receive safe-keeping fees. The fees depend on the location of the relevant assets and a Fund may pay, in aggregate in a given year, up to 0.45% of its Net Asset Value in such fees.

Transaction charges are payable to the Depositary out of the assets of each Fund at normal commercial rates for securities transactions. The Depositary is entitled to reimbursement of all reasonable out-of-pocket expenses incurred on behalf of the relevant Fund, out of the assets of each Fund.

Sub-custodial Fees and Expenses

The Depositary and the Administrator shall discharge all fees and charges of sub-custodians, delegates and agents appointed by it from its own fees in respect of all Share Classes.

General

The Directors of the Company who are not employed by or affiliated with the Investment Manager are entitled to receive annual remuneration from the Company for their services as Directors. Kevin Molony and Bronwyn Wright currently receive €45,000 and €40, 000 each respectively per annum for acting as Director. The Directors are entitled to be reimbursed for any reasonable out of pocket expenses incurred in execution of their duties as Directors.

The Directors, in their discretion and with the approval of the Depositary, allocate Fund expenses as they deem fair and equitable. In the case of any fees or expenses of a regular or recurring nature (such as audit fees), the Directors may calculate such fees and expenses on an estimated figure for yearly or other periods in advance and accrue the same in equal proportions over any period.

The cost of establishing any new Fund is not expected to exceed US\$50,000 and is to be borne by the new Fund and amortised over five accounting periods on a straight line basis (or such other period and in such manner as may be determined by the Directors at their discretion).

In the event that the Company is liquidated or terminated prior to the expiry of a particular amortisation period all unamortised preliminary expenses of such Funds will be written off against their Net Asset Values at that time.

RISK FACTORS

An investment in a Fund comes with a significant degree of risk. Some of these risks are general, which means that they apply to all investments. Others are specific, which means that they apply to individual Funds. Before you decide to invest, it is important to understand these risks. If you are unsure or do not fully understand the risks involved, we recommend that you contact a financial adviser about the suitability of an investment in any Fund.

The following section describes some of the general and specific risks that may affect your investment.

The Fund Risk Table in Appendix 7 also indicates which risks are particularly relevant to the Funds, but the list and table does not purport to be exhaustive. These risks should be carefully considered by investors.

All of the Funds are actively managed and therefore the returns seen by you may be higher or lower than their benchmark return.

A. The following risks are general risks and are applicable to all the Funds.

A.1. Investment Risk

The investments in securities of each Fund are subject to normal market fluctuations and other risks inherent in investing in securities. For example, the value of equity securities varies from day to day in response to activities of individual companies and general market and economic conditions. The value of investments and the income from them, and therefore the Net Asset Value of Shares may fall in value due to any of the risk factors applicable to the Fund and hence your investment in each Fund may suffer losses. There is no guarantee of the repayment of principal. Changes in exchange rates between currencies or the conversion from one currency to another may also cause the value of the investments to diminish or increase. As investors may be required to pay a sales charge upon a subscription for Shares, an investment in a Fund should be considered as a medium to long-term investment.

A.2. Market Risk

A Fund's investment in equity and debt securities is subject to general market risks, and their values may fluctuate due to various factors, such as changes in investor sentiment, political and economic conditions and issuer-specific factors.

In falling financial markets there may be increased volatility. Market prices in such circumstances may defy rational analysis or expectation for prolonged periods of time, and can be influenced by large market movements as a result of short-term factors, counter-speculative measures or other reasons. Market volatility of a large enough magnitude can sometimes weaken what is deemed to be a sound fundamental basis for investing in a particular market or stock. Investment expectations may therefore fail to be realised in such instances.

A.3. Volatility and Liquidity Risk

Equity and debt securities in certain markets may be subject to higher volatility and lower liquidity compared to more developed markets. The prices of securities traded in such markets may be subject to fluctuations.

In certain circumstances, a Fund may not be able to purchase or sell assets in a timely manner and/or at a reasonable price, as not all securities invested in by a Fund will be listed or rated and consequently liquidity may be low. Furthermore, shares or units in certain underlying investments may trade less frequently and in smaller quantities than others. If this is the case, sufficient cash may not be available to pay out redemptions and you may not be able to get your money back when you want it.

A.4. Specialist Investment Risk

Many of the Funds are specialist in nature and their investments are concentrated in specific sectors, industries, markets or regions. The value of these Funds may be more volatile than that of a fund having a more diversified portfolio of investments.

For the Funds with geographical concentration, the value of these Funds may be more susceptible to an adverse economic, political, policy, foreign exchange, liquidity, tax, legal or regulatory event affecting the relevant market.

For further information, please see the Fund specific risks set out in this section.

A.5. Inflation Risk

Inflation can adversely affect the value of your Investment.

A.6. Credit Risk

Investment in debt or other securities, including financial derivative instruments, may be subject to the credit risk of their issuers or counterparties respectively. In times of financial instability there may be increased uncertainty around the creditworthiness of issuers of these securities. Market conditions may mean that there are increased instances of default amongst issuers. If the issuer of any of the debt securities in which the assets of a Fund are invested defaults or suffers insolvency or other financial difficulties, the value of such Fund will be adversely affected.

A.6.1. Valuation Risk

Valuation of the Funds' investments may involve uncertainties and judgmental determinations such as, for example, during any period when any of the principal markets or stock exchanges on which investments are quoted, listed or dealt is closed, otherwise than for ordinary holidays, or during which dealings therein are restricted or suspended. If such valuation turns out to be incorrect, this may affect the Net Asset Value calculation of the relevant Fund.

A.7. Taxation Risk

Potential investors' attention is drawn to the taxation risks associated with an investment in the Company. Please see the section headed "Taxation" below.

A.8. Risk of Change of Laws, Regulations, Political and Economic Conditions

Changes in the applicable laws, regulations, political and economic conditions may affect substantially and adversely the business and prospects of a Fund. In addition, possible changes to the laws and regulations governing permissible activities of the Fund and the Investment Manager and any of their respective affiliates or delegates could restrict or prevent a Fund or the Investment Manager from continuing to pursue the Fund's investment objectives or to operate the Fund in the manner currently contemplated.

A.9. Risk of Suspension

The calculation of the Net Asset Value of a Fund may be temporarily suspended in accordance with the procedures set out in the section of the Prospectus headed "Suspension of Calculation of Net Asset Value". In such an event, the Fund may be unable to dispose of its investments. The delay in the disposal of a Fund's investments may adversely affect both the value of the investments being disposed of, and the value and liquidity of the Fund.

A.10. Derivatives Risk

The term "derivative" traditionally applies to certain contracts that "derive" their value from changes in the value of the underlying securities, currencies, commodities or index. Derivatives may be traded bilaterally with counterparties, or by investing in certain types of securities that incorporate performance characteristics of these contracts as derivatives. Derivatives are sophisticated instruments that typically involve a small investment of cash relative to the magnitude of risks assumed. These include swap agreements, options, futures, and convertible securities. Certain Funds may use derivative contracts and securities to reduce a Fund's volatility, increase its overall performance, or both. While the price reaction of certain derivatives to market changes may differ from traditional investments such as stocks and bonds, derivatives do not necessarily present greater market risks than traditional investments. However, exposure to financial derivative instruments may lead to a high risk of significant loss by the Fund.

The successful use of derivatives depends on a variety of factors, such as the Investment Manager's ability to manage these complex instruments, which require investment techniques and risk analysis that may be different from other investments, market movements and the quality of the correlation between derivative instruments and their underlying assets. The use of derivative instruments and hedging transactions may or may not achieve their intended objective and involves special risks, which may include the following risks.

Derivatives Market Risk: some derivatives are particularly sensitive to interest rate changes and market price fluctuations. A Fund could suffer losses related to its derivative positions as a result of unanticipated market movements, and these losses can be disproportionately magnified due to leverage. The leverage element/ component of a financial derivative instrument can result in a loss significantly greater than (a) the amount initially invested in the financial derivative instrument by a Fund; and/or (b) the amount(s) received by the Fund from the counterparty in respect of in the financial derivative instrument.

Derivatives Volatility Risk: a Fund's use of derivatives can increase the volatility of the Fund. Volatility can be defined as the extent to which the price of an investment changes within a short time period. Small changes in the value of an underlying asset on which the value of a derivative is based can cause a large change in the value of the derivative.

Derivatives Liquidity Risk: the inability of a Fund to sell or close a derivatives position could expose the Fund to losses. If the derivative transaction is particularly large or if the relevant market is illiquid (as can be the case with OTC derivative instruments) it may not be possible to initiate a transaction or liquidate a position at an advantageous price or within an advantageous timing, and the Fund may suffer losses.

Derivatives Counterparty Risk: a Fund can be subject to the risk that its direct counterparty will not comply with the terms of the derivative contract (in particular, with respect to the payment and/or delivery obligations of a transaction), due to a deterioration in the counterparty's creditworthiness or other reasons, and the Fund may sustain losses as a result. The counterparty risk for an exchange-traded derivative instrument is generally less than for an OTC derivative given that exchange-traded transactions involving a CCP are generally backed by a number of protections (including clearing organisation guarantees, daily marking-to-market and margining, and segregation and minimum capital requirements applicable to intermediaries). In respect of OTC transactions, EMIR requires that each Fund exchanges variation margin with its counterparties, in respect of mark to market exposure under certain types of derivative transaction, excluding physically settled FX forwards. Where a Fund is required to provide such margin to a counterparty, it will post cash on a title transfer basis. This means that the cash posted will become an asset of the counterparty, and may be used by the counterparty until such time as the counterparty is contractually obliged to return it. Should the counterparty become insolvent during the time it holds such cash, the relevant Fund will only have a claim as an unsecured creditor of such counterparty in respect of such cash. Should a counterparty fail to return variation margin for any other reason, the relevant Fund will again only have a claim as an unsecured creditor for the

return of the amount of cash posted. There is a risk that a counterparty may breach its obligations to provide variation margin to any Fund. Variation margin may be insufficient to cover mark to market exposure in full, due to market movements between the time of calculation of exposure in order to make a margin call and (a) the time variation margin is received by each party; or (b) in a default scenario, the time the variation margin is sold. The terms on which each Fund agrees to exchange variation margin allow for a minimum transfer amount, which is a threshold in respect of each party's exposure to the other, below which no variation margin need be posted. This threshold is generally set at EUR, USD or GBP 250,000. Any exposure below this threshold will therefore be uncollateralised.

No Fund currently expects to exchange initial margin under EMIR, since no Fund currently trades nor anticipates trading derivatives in an average aggregate notional amount of EUR 8 billion or greater.

Derivatives - Recovery and Resolution Risk: In light of the financial crisis, there has been a global initiative to establish a framework for the recovery and resolution of banks and investment firms. The intention behind this was to provide authorities with an opportunity to intervene early in a failing institution and to minimise the impact of that failure on the financial system.

A number of jurisdictions (including Europe and the US) have introduced or are in the process of introducing rules that would allow resolution authorities in the relevant country to write-down (i.e. reduce) or convert into equity the liabilities of a firm subject to resolution (a process known as 'bail-in').

The bail-in of liabilities due to a Fund might materially alter the nature of its rights against the counterparty and the value of its claim.

To assist them in establishing an orderly resolution of a failing bank or investment firm, authorities have been given the power to impose a stay on or to override certain payment, margining and termination rights otherwise exercisable against a firm in resolution (either directly or by the requirement for mandatory contractual provisions to this effect).

Where a resolution authority imposes a stay on a counterparty to a Fund, any rights the Fund may have to terminate the relevant financial contract would be suspended for the period of the stay. This means that the Fund would not during that period be able to terminate its contract with the counterparty in an effort to limit its loss.

The exercise of any resolution power or any suggestion of any such exercise could adversely affect the value of a Fund's investments and could lead to an investor losing some or all of the value of the investor's investment in the Fund.

Derivatives Hedging Risk: When the Investment Manager uses derivatives for hedging purposes there may be an imperfect correlation between the financial derivative instruments and the investments or market sectors being hedged. Where derivatives are used to hedge various risks, hedging in a rising market may restrict potential gains as a result of a corresponding decrease in the value of the relevant derivative. The use of derivatives transactions to hedge against a decrease(s) in the value(s) of any asset(s) does not prevent such decrease(s) nor remove fluctuations in such value(s). Instead, hedging establishes other positions which seek to gain from such decrease(s), so mitigating their financial impact, to the extent that hedging counterparties perform their obligations in full. The Investment Manager may not seek to hedge any given risk perfectly, for example due to cost or the lack of availability of such a hedging transaction in the market. Fluctuations in the values of derivatives may not correlate perfectly with those of the underlying assets. Unanticipated changes in currency, interest rate, credit, bond and equity markets may not be mitigated by hedging transactions.

Derivatives Clearing Risk: EMIR requires that certain types of derivatives be cleared through CCPs that are authorised under EMIR. It is currently not expected that any Fund will become subject to this obligation, but this may change as a result of revisions to EMIR by the EU (the "EMIR Refit" process), assuming the volume of its derivatives trading remains below certain thresholds, being EUR 1 billion or EUR 3 billion in notional amount, depending on the type of derivative. However, it is already common practice to clear certain derivative transactions through CCPs even when there is no regulatory requirement to do so, due to advantages perceived by market participants such as pricing, liquidity and mitigation of credit risk.

Derivatives transactions may be cleared on:

- (a) an agency basis, which is market practice when dealing on U.S exchanges or with US CCP's: in these transactions the Fund will face the U.S. exchange or CCP as principal; or
- (b) a principal basis, which is market practice when dealing on European exchanges or with European CCP's: in these transactions the Fund will face its clearing broker (not the Exchange or CCP), and the clearing broker will face the Exchange or CCP in a back-to-back transaction.

For both agency and principal models, it is usual for margin posted by each Fund to be held in an account of the clearing broker with the CCP, which also contains margin posted by other clients to the clearing broker (an "Omnibus Account"). Each Fund depends on the clearing broker informing the CCP as to which assets in the Omnibus Account are attributable to which client of the clearing broker, on an accurate and timely basis. To the extent that the clearing broker does not do this, margin provided by a Fund may be used to collateralise the positions of other clients of the clearing broker.

Should the clearing broker become insolvent, any assets the clearing broker holds on behalf of the Fund will be dealt with by the clearing broker's insolvency practitioner in accordance with the laws of the jurisdiction of the clearing broker, and may also be affected by the laws of the jurisdictions in which such assets are located. There can be no guarantee that such assets will be returned to the Fund in whole or part, and it is likely that such return will be delayed, and possible that such delay will be substantial.

It may be possible to arrange for the derivatives transactions of the Fund to be transferred or "ported" to another clearing broker, assuming an entity willing and able so to act can be identified. Any transfer is likely to require the agreement of other clients who have posted margin to the Omnibus Account. Where porting is not possible, the relevant derivatives transactions will be terminated in accordance with the rules of the relevant CCP, and the relevant collateral will be liquidated, which could result in a loss to the Fund due to a change in value of such transactions and/or the margin posted, any shortfall in the value of the assets in the Omnibus Account as against amounts owed to the relevant CCP, and any permitted deduction of expenses incurred by the CCP as a result of the insolvency of the clearing broker.

Should a CCP become insolvent, or fail to perform its obligations for any other reason, each Fund will usually have to rely on the relevant clearing broker to take action against the CCP. The clearing broker's rights when so acting will depend on the laws of the jurisdiction of the CCP and the rules of the CCP. Such rights may also be affected by the laws of the jurisdictions in which such assets are located, in particular in relation to the recovery of assets posted as margin. It may not prove possible to transfer derivatives transactions cleared by the failed CCP to another CCP, in which event such transactions will be terminated in accordance with the laws of the jurisdiction of the CCP and the rules of the relevant CCP, and the relevant collateral will be liquidated, which could result in a loss to the Fund due to a change in value of such transactions and/or the margin posted, any shortfall in the value of the assets in the Omnibus Account as against amounts owed to the relevant CCP, and any permitted deduction of expenses incurred by the administrator of the CCP. There can be no guarantee that this process will result in payment to the Fund of the amounts due to it in whole or part, and it is likely that such payment will be delayed, and that such delay will be substantial.

Derivatives – MiFID II: MiFID II (i.e. Markets in Financial Instruments (MiFID II) Directive 2014/65/EU and Markets in Financial Instruments (MiFIR) Regulation (EU) No 600/2014) requires certain standardised OTC derivatives to be executed on regulated trading venues. In addition, MiFID II introduces a new trading venue, the "Organised Trading Facility", which is intended to provide greater price transparency and competition for bilateral trades. The overall impact of such changes on the Company or any Fund is uncertain and it is unclear how the OTC derivatives markets will adapt to this new regulatory regime.

Derivatives - Collateral Posting Requirements - EMIR requires that each Fund exchanges variation margin with its counterparties, in respect of mark to market exposure under certain types of derivative transaction, excluding physically settled FX forwards. The variation margin each Fund receives from its derivatives counterparties will mitigate exposure. However, where a Fund is required to provide such margin to a counterparty, it will be required to post cash on a title transfer basis, which will decrease the assets of the Fund.

Other Derivatives Risks: other risks in using derivative instruments include the risk of mispricing or improper valuation. Some derivative instruments and in particular OTC derivatives may not have available or representative pricing. Improper valuations could result in increased cash payment requirements to counterparties or a loss of value to the Company and/or a Fund. A Fund may incur greater transaction costs by entering into a derivative transaction than it would have done by investing in the underlying or referenced asset(s) directly. Also, there are legal risks involved in using derivatives which may result in loss due to the unexpected application of a law or regulation or because contracts are not legally enforceable or documented correctly.

In respect of the risks relating to particular types of derivatives, see section A10.1, "Additional Derivatives Risks" below.

The Investment Manager uses a risk management process, to monitor and measure as frequently as appropriate the risk of the relevant Fund's portfolio and contribution of the underlying investments to the overall risk profile of the Fund.

Entering into any of the derivative transactions described above is a specialised form of portfolio management, which requires different skills from those required to manage a portfolio of securities only, and incurs different risks. If the Investment Manager's view of how the value of or credit risk of the relevant bonds, interest rates or currency exchange rates may move proves incorrect, losses may be incurred and the performance of the relevant Fund may be worse than would have been the case had the Fund not entered into any derivative transactions.

A.10.1 Additional Derivatives Risks

Certain Funds (referred to in this section A10.1 as "the Funds") may use derivatives to both facilitate more complex efficient portfolio management techniques and for investment purposes. In particular this may include, but is not limited to, the following:

Currency Forwards and Currency Futures

In addition to the use of techniques and instruments to control currency risk (see 'Currency Risk'), the Funds may invest in currencies or utilise techniques and instruments in relation to currencies other than the Base Currency with the aim of generating positive returns. The Funds may use currency forwards and currency futures that create long or short positions, and synthetic pair trades in currencies to implement tactical views.

Interest Rate Futures

Interest rate futures prices are highly volatile, with price movements being influenced by a multitude of factors such as changing supply and demand relationships, government fiscal, monetary and exchange control programs and policies and government intervention in currency and interest-rate

markets. Unexpected fluctuations in underlying interest rate positions could cause corresponding prices of a futures position to move in a direction which was not initially anticipated.

The low margin deposits normally required in futures trading permit an extremely high degree of leverage; margin requirements for futures trading being in some cases as little as 2% of the face value of the contracts traded. Accordingly, a relatively small price movement in a futures contract may result in an immediate and substantial loss to the investor.

There can be no assurance that a liquid market will exist at a time when a Fund seeks to close out an interest rate futures contract. Lack of a liquid market for any reason may prevent a Fund from liquidating an unfavourable position and the Fund would remain obligated to meet margin requirements until the position is closed.

Interest Rate, Currency and Total Return Swaps

Interest rate swaps involve an exchange with another party of respective commitments to pay or receive interest, such as an exchange of fixed rate payments for floating rate payments. Currency swaps may involve the exchange of rights to make or receive payments in specified currencies. The Funds may enter into swaps as either the payer or receiver of payments.

Where the Funds enter into interest rate swaps on a net basis, the two payment streams are netted out, with each party receiving or paying, as the case may be, only the net amount of the two payments. Interest rate or total return swaps entered into on a net basis do not involve the physical delivery of investments, other underlying assets or principal. Accordingly, it is intended that the risk of loss with respect to interest rate swaps is limited to the net amount of interest payments that a Fund is contractually obliged to make. If the other party to an interest rate swap defaults, in normal circumstances each Fund's risk of loss consists of the net amount of future interest payments that each party is contractually entitled to receive.

Currency swaps usually involve the delivery of the entire principal value of one designated currency in exchange for the other designated currency. Therefore, the entire principal value of a currency swap is subject to the risk that the other party to the swap may default on its contractual delivery obligations.

Total return swaps involve an exchange where one party makes payments based on a set rate (fixed or variable), while the other party makes payments based on the return of an underlying asset, which includes both the income it generates and any capital gains. If, over the life of a total return swap: (a) the aggregate amount of such return of the underlying asset is less than the aggregate amount of the payments based on the relevant set rate, the party receiving the return of the underlying asset will make a loss. This is particularly likely to occur if the underlying asset defaults, although there may be many other reasons for a decline in the return on the underlying asset; and (b) the aggregate amount of such payments based on the relevant set rate is less than the return of the underlying asset, the party receiving the payments based on the relevant set rate will make a loss.

Options

An option gives the purchaser the right (but not the obligation) to buy or sell a particular asset at a stated price at some date in the future within a particular period. The Funds may enter into option transactions as either the buyer or seller of this right. Options may be used for either hedging or cross hedging purposes, or for investment purposes to seek to increase total return or income. The writing and purchase of options is a specialised activity which involves specialist investment risks. If the Investment Manager is incorrect in its expectation of changes in the market prices or determination of the correlation between the instruments or indices on which the options are written or purchased in relation to the instruments in a Fund's investment portfolio, the Fund may incur losses that it would not otherwise incur.

The Funds may also buy or sell options on interest rate swap contracts (or "swaptions"). These give the purchaser the right, but not the obligation to enter into an interest rate swap at a preset interest rate within a specified period of time. The interest rate swaption buyer pays a premium to the seller for this right. A receiver interest rate swaption gives the purchaser the right to receive fixed payments in return for paying a floating rate of interest. A payer interest rate swaption would give the purchaser the right to pay a fixed rate of interest in return for receiving a floating rate payment stream.

Credit Default Swaps

The Funds may use credit default swaps ("CDS"), although it is not envisaged that they will make regular use of CDS. The use of CDS may carry a higher risk than investing in bonds directly. A CDS allows the transfer of default risk. This allows investors to effectively buy protection akin to insurance on a bond they hold (hedging the investment) or buy protection on a bond they do not physically own where the investment view is that the stream of fixed coupon payments required will be less than the payments received due to the decline in credit quality of the issuer of the bond. Conversely, where the investment view is that the payments due to decline in credit quality of the issuer of the bond will be less than the fixed coupon payments, protection will be sold by means of entering into a credit default swap. Accordingly, one party, the protection buyer, makes a stream of fixed payments to the seller of protection, and a payment is due to the buyer in the event that there is a "credit event" (a decline in credit quality of the issuer of the bond, which will be predefined in the agreement). If the credit event does not occur the buyer pays all the required fixed payments and the swap terminates on maturity with no further payments. The risk of the buyer is therefore limited to the value of the fixed paid.

The market for credit default swaps may sometimes be more illiquid than bond markets. A Fund entering into credit default swaps must at all times be able to meet the redemption requests. CDS are valued on a regular basis according to verifiable and transparent valuation methods reviewed by the Company's auditor.

Equity Derivatives

Equity derivatives involve an exchange with another party of respective commitments to (a) receive the equivalent of amounts (generally dividends and any increase in value) that would have been received had one party invested in an equity index or in the equities of a particular company or group of companies, in return for (b) payment of an agreed rate, which is generally a floating rate with a spread added. The market risk assumed by one party is therefore the same as if it had invested in the relevant equity index or equities. The market risk assumed by the other party is that the rate it receives is less than the return on the relevant equity index or equities. The payment streams of equity derivatives are netted in the same way as described for interest rate and currency swaps above.

Exchange Traded Derivatives – Futures

Exchange traded futures are subject to the same market and volatility risks as described in relation to other derivatives contracts, as described in "Derivatives Risk" above. Futures contracts are not usually terminated prior to their expiration; instead if required a party may enter into an equal and offsetting a futures contract. There can be no guarantee that market liquidity will allow a party to enter into such equal and offsetting transaction at the relevant time; therefore it may not be possible to mitigate the risk of a futures contract; equally the cost of such equal and offsetting transaction is likely to vary over time, and may therefore prove expensive if the market has moved against the holder of the original position.

Futures contracts are traded on standard economic terms set by the relevant exchange. The Investment Manager's ability to use futures to hedge specific risks will depend on the degree of correlation between those risks and the terms of the relevant futures contract. Where there is a lack of correlation, which can arise commonly, it is possible that a futures hedge will not protect

significantly against losses.

The exchanges on which futures are traded are subject to rules set by these exchanges which allow for trading to be suspended or stopped altogether, intervention by regulatory authorities and prescribed procedures in the event of the insolvency of a clearing broker. These rules may have a material effect on the ability of the Investment Manager to trade futures, and on the enforcement of the terms of any futures contract at any time.

A.11. Umbrella Structure of the Company and Cross-Liability Risk

Each Fund will be responsible for paying its own fees and expenses regardless of the level of its profitability. The Company is an umbrella fund with segregated liability between Funds and under Irish law the Company generally will not be liable as a whole to third parties and there generally will not be the potential for cross liability between the Funds. Notwithstanding the foregoing, there can be no assurance that, should an action be brought against the Company in the courts of another jurisdiction, the segregated nature of the Funds would necessarily be upheld.

A.12. Cyber Security Risk

Like other business enterprises, the use of the internet and other electronic media and technology exposes the Company, the Company's service providers, and their respective operations, to potential risks from cyber-security attacks or incidents (collectively, "cyber-events"). Cyber-events may include, for example, unauthorised access to systems, networks or devices (such as, for example, through "hacking" activity), infection from computer viruses or other malicious software code, and attacks which shut down, disable, slow or otherwise disrupt operations, business processes or website access or functionality. In addition to intentional cyber-events, unintentional cyber-events can occur, such as, for example, the inadvertent release of confidential information. Any cyber-event could adversely impact the Company and the Shareholders, and cause a Fund to incur financial loss and expense, as well as face exposure to regulatory penalties, reputational damage, and additional compliance costs associated with corrective measures. A cyber-event may cause the Company, a Fund, or the Company's service providers to lose proprietary information, suffer data corruption, lose operational capacity (such as, for example, the loss of the ability to process transactions, calculate the Net Asset Value of a Fund or allow Shareholders to transact business) and/or fail to comply with applicable privacy and other laws. Among other potentially harmful effects, cyber events also may result in theft, unauthorised monitoring and failures in the physical infrastructure or operating systems that support the Company and the Company's service providers. In addition, cyber-events affecting issuers in which a Fund invests could cause the Fund's investments to lose value.

A.13. Eurozone Risk

In light of ongoing concerns on the sovereign debt risk of certain countries within the Eurozone, the Funds' investments in the region may be subject to higher volatility, liquidity, currency and default risks. Any adverse events, such as credit downgrade of a sovereign or exit of EU members from the Eurozone, may have a negative impact on the value of the Funds.

A.14. Risk of Termination

Each of the Funds may be terminated in certain circumstances which are summarised under the section entitled "Winding Up" in this Prospectus. In the event of the termination of a Fund, assets of the Fund will be realised and, after satisfaction of creditors' claims, will be paid to the Shareholders pro rata to their interests in the Fund. It is possible that at the time of such realisation, certain investments held by the relevant Fund might be worth less than the last valuation of such investments, resulting in a loss to the Shareholders. Moreover, any organisational expenses with regard to the relevant Fund that had not yet been fully amortised would be written off against the Fund's Net Asset Value at the time of termination.

A.15. FATCA Related Risk

The Company will require Shareholders to certify information relating to their status for FATCA (as defined under the sub-section headed "The Foreign Account Tax Compliance Act and similar measures" under the section "TAXATION" in this Prospectus) purposes and to provide other forms, documentation and information in relation to their FATCA status.

The Company may be unable to comply with its FATCA obligations if Shareholders do not provide the required certifications or information. The Company could become subject to US FATCA withholding tax in respect of its US source income if the US Internal Revenue Service specifically identified the Company as being a 'non-participating financial institution' for FATCA purposes. Any such US FATCA withholding tax would negatively impact the financial performance of the Company and all Shareholders may be adversely affected in such circumstances.

A.16. Provisional Allotments

As the Company may provisionally allot Shares to proposed investors prior to receipt of the requisite subscription monies for those Shares, the Company may suffer losses as a result of the non-payment or delayed payment of such subscription monies, including, for example, the administrative costs involved in updating the records of the Company to reflect Shares allotted provisionally which are not subsequently issued. The Company will attempt to mitigate this risk by obtaining an indemnity from investors, however, there is no guarantee that the Company will be able to recover any relevant losses pursuant to such indemnity.

A.17. Operation of the Umbrella Cash Accounts

Subscriptions monies received in respect of a Fund in advance of the issue of Shares will be held in an Umbrella Cash Collection Account in the name of the Company and will be an asset of the relevant Fund. Investors will be unsecured creditors of such Fund with respect to the amount subscribed until such Shares are issued, and will not benefit from any appreciation in the Net Asset Value of the Fund or any other Shareholder rights (including dividend entitlement) until such time as Shares are issued. In the event of an insolvency of the Fund or the Company, there is no guarantee that the Fund or Company will have sufficient funds to pay unsecured creditors in full.

Payment by the Fund of redemption proceeds and dividends is subject to compliance with all antimoney laundering procedures. Notwithstanding this, redeeming Shareholders will cease to be Shareholders, with regard to the redeemed Shares, from the relevant Dealing Day. Redeeming Shareholders and Shareholders entitled to distributions will, from the relevant Dealing Day or distribution date, as appropriate, be unsecured creditors of the Fund, and will not benefit from any appreciation in the Net Asset Value of the Fund or any other Shareholder rights (including further dividend entitlement), with respect to the redemption or distribution amount. In the event of an insolvency of the Fund or the Company during this period, there is no guarantee that the Fund or Company will have sufficient funds to pay unsecured creditors in full. Redeeming Shareholders and Shareholders entitled to distributions should therefore ensure that any outstanding documentation and information is provided to the Administrator promptly. Failure to do so is at such Shareholder's own risk.

In the event of the insolvency of a Fund of the Company, recovery of any amounts to which another Fund is entitled, but which may have transferred to such insolvent Fund as a result of the operation of the Umbrella Cash Collection Accounts, will be subject to the principles of Irish trust law and the terms of the operational procedures for the Umbrella Cash Collection Accounts including the segregation of assets attributable to each Fund. There may be delays in effecting and / or disputes as to the recovery of such amounts, and the insolvent Fund may have insufficient funds to repay amounts due to the relevant Fund. Accordingly, there is no guarantee that such Fund or the Company will recover such amounts. Furthermore, there is no guarantee that in such circumstances such Fund or the Company would have sufficient funds to repay any unsecured creditors.

A.18. Custody Risk

Custodians or sub-custodians may be appointed in local markets for purpose of safekeeping assets in those markets. Where a Fund invests in markets where custodial and/or settlement systems are not fully developed, the assets of the Fund may be exposed to custodial risk. In case of liquidation, bankruptcy or insolvency of a custodian or sub-custodian, the Fund may take a longer time to recover its assets. In extreme circumstances such as the retroactive application of legislation and fraud or improper registration of title, the Fund may even be unable to recover all of its assets. The costs borne by the Fund in investing and holding investments in such markets will be generally higher than in organised securities markets.

A.19. Timing of Settlement of Redemption Proceeds

Redemption proceeds will normally be paid by the Company within three Business Days of the acceptance of the redemption request and any other relevant documentation (and in any event within 14 calendar days). An indicative settlement date may from time to time be included in the contract notes and/or SWIFT messages sent in respect of a redemption request. Due to currency settlement holidays and other factors outside the control of the Company, the date of actual settlement of your redemption proceeds may not be the same date as the date indicated on such contract notes and/or SWIFT messages. In some cases, the actual settlement may be later than the indicative date. In addition, the date of actual receipt of your redemption proceeds may be further delayed if your redemption proceeds need to pass through third party intermediaries or other intermediary bank accounts once it is paid by the Company. The Company does not guarantee and is not responsible nor liable for any loss, cost, interest or damages associated with the non-payment of your redemption proceeds on the date indicated in the contract note and/or SWIFT message.

A.20. Regulations, restrictions and sanctions

Regulations, restrictions and sanctions may be imposed by governments or international bodies (such as the United Nations) or their agencies which impact investments held by a Fund. Limits may be imposed on the amount and type of securities that may be purchased by a Fund or the sale and timing of sale of such securities once purchased or the identity of permissible counterparties. Limits may also be imposed on potential purchasers of securities held by a Fund. thereby preventing certain purchasers and counterparties from transacting in those securities. limiting the liquidity of those securities and/or otherwise affecting the market price that is available for those securities. It is also possible that such limits may initially be introduced by one or a small group of countries or bodies and other countries or bodies may after the relevant securities are purchased by the Fund introduce the same or similar limits thereby further reducing market liquidity. If such limits are adopted by all countries or bodies on a global basis, then there may be no liquidity available if the Fund wishes to sell those securities. Restrictions that are not directly targeted at a company or country may still have an incidental effect on the Fund including the manner of settlement of purchases or sales of securities. Generally, prospective counterparties may decline to participate in transactions involving relevant securities based on their individual policies and risk tolerances, regardless of their ability to do so under laws applicable to the counterparties, further reducing liquidity in ways that cannot be predicted.

The ability of a Fund to invest or otherwise deal in securities of companies or governments of certain countries may be limited or, in some cases, prohibited. As a result, larger portions of a Fund's assets may be invested in those companies or countries where such limitations do not exist. Such restrictions may also affect the market price, liquidity and rights of securities that may be purchased by a Fund, and may increase Fund expenses. In addition, policies established by the governments or international bodies may adversely affect a Fund's investments and the ability of a Fund to achieve its investment objective.

In addition, the repatriation of both investment income and capital is often subject to restrictions such as the need for certain governmental consents, and even where there is no outright

restriction, the mechanics of repatriation or, in certain countries, the inadequacy of major currencies available to non-governmental entities, may affect certain aspects of the operation of a Fund. In countries that have an inadequate supply of major currencies, issuers that have an obligation to pay a Fund in a major currency (e.g. US Dollars) may experience difficulty and delay in exchanging local currency to the relevant major currency and thus hinder the Fund's repatriation of investment income and capital. Moreover, such difficulty may be exacerbated in instances where governmental entities in such countries are given priority in obtaining such scarce currency. Furthermore, a Fund's ability to invest in the securities markets of several countries is restricted or controlled to varying degrees by laws restricting foreign investment and these restrictions may, in certain circumstances, prohibit a Fund from making direct investments. Further, regulators and exchanges are authorised to regulate trading or other activity with respect to certain markets and may impose other restrictions which could have significant adverse effects on a Fund's portfolio and the ability of the Fund to pursue its investment strategies and achieve its investment objective.

A.21. Counterparty Risk to the Depositary

The Funds' cash held in accounts with the Depositary and other banks (including Umbrella Cash Collection Accounts) is at risk of loss due to the failure or insolvency of those institutions. A Fund's cash held with the Depositary or other bank may not be segregated from the Depositary's / bank's own cash or the cash held under custody for other clients, and the Fund may therefore rank as an unsecured creditor in relation the cash balance in the case of insolvency of the Depositary or other bank.

The assets of the Company are held by the Depositary for safekeeping. In accordance with the UCITS Directive, in safekeeping the assets of the Company, the Depositary shall: (a) hold in custody all financial instruments that may be registered in a financial instruments account opened in the Depositary's books and all financial instruments that can be physically delivered to the Depositary; and (b) for other assets, verify the ownership of such assets and maintain a record accordingly. The assets of the Company are required to be identified in the Depositary's books as belonging to the Company. Securities held by the Depositary should also be segregated from other securities / assets of the Depositary in accordance with applicable law and regulation. This reduces but does not exclude the risk that assets will not be returned to the relevant Fund in the event of the insolvency of the Depositary. Investors are therefore exposed to the risk of the Depositary not being able to fully meet its obligation to return all of the assets of the Company in the case of insolvency of the Depositary. The Depositary may not keep all the assets of the Company itself but may use a network of sub-custodians which are not always part of the same group of companies as the Depositary. Investors may be exposed to the risk of insolvency of the sub-custodians in circumstances where the Depositary may have no liability.

A Fund may invest in markets where custodial and/or settlement systems are not fully developed. The assets of the Fund that are traded in such markets and which have been entrusted to such sub-custodians may be exposed to risk in circumstances where the Depositary may have no liability.

A.22. Pandemic / Epidemic Risk

Outbreaks of infectious diseases may have a negative impact on the performance of the Funds. For example, an outbreak of respiratory disease caused by a novel coronavirus was first detected in December 2019 and has spread globally. This coronavirus has had a large and negative impact on economies which is likely to be long-lasting. It has resulted in borders closing, restrictions on movement of people, quarantines, cancellations of transportation and other services, disruptions to supply chains, businesses and customer activity, closure of businesses, as well as general concern and uncertainty. It is possible that there may be similar outbreaks of other infectious diseases and variants of the existing virus in circulation in the future. The impact of this coronavirus, and other epidemics and pandemics that may arise in the future, could affect the economies of many nations, individual companies and the market in general in ways that cannot be foreseen. The impact of infectious diseases in emerging developing or emerging market countries may be

greater due to less established health care systems. Health crises caused by the coronavirus outbreak may exacerbate political, social and economic risks in certain countries.

The following risks are Fund specific risks and are applicable to certain Funds only.

B. Emerging Markets Risk

Applicable to the First Sentier Asia Strategic Bond Fund, the FSSA All China Fund, the FSSA Asian Equity Plus Fund, the FSSA Asian Growth Fund, the FSSA Asia Focus Fund, the FSSA Asia Opportunities Fund, the FSSA Asia Pacific All Cap Fund, the First Sentier Asian Property Securities Fund, the First Sentier Asian Quality Bond Fund, the FSSA China Focus Fund, the FSSA China A Shares Fund, the FSSA China Growth Fund, the First Sentier Emerging Markets Bond Fund, the First Sentier Global Credit Income Fund, the FSSA Global Emerging Markets Focus Fund, the First Sentier Global Property Securities Fund, the First Sentier Global Resources Fund, the FSSA Greater China Growth Fund, the FSSA Hong Kong Growth Fund, the FSSA Indian Subcontinent Fund, the First Sentier Multi-Asset Growth and Income Fund, the FSSA ASEAN All Cap Fund, the Stewart Investors Asia Pacific and Japan Sustainability Fund, the Stewart Investors Asia Pacific Leaders Sustainability Fund, the Stewart Investors Asia Pacific Sustainability Fund, the Stewart Investors European Sustainability Fund, the Stewart Investors Global Emerging Markets Leaders Fund, the Stewart Investors Global Emerging Markets Leaders Sustainability Fund, the Stewart Investors Global Emerging Markets Sustainability Fund, the Stewart Investors Indian Subcontinent Sustainability Fund, the Stewart Investors Latin America Fund, the Stewart Investors Worldwide Equity Fund, the Stewart Investors Worldwide Leaders Sustainability Fund and the Stewart Investors Worldwide Sustainability Fund.

Certain Funds may invest more than 20% of their Net Asset Value in the securities of issuers located in Emerging Markets and these are listed in Appendix 1.

Where a Fund invests in securities of issuers located in countries with emerging securities markets, increased risks and special considerations not typically associated with investment in more developed markets may be involved.

These risks include:-

- Currency depreciation. A Fund's assets may be invested in securities which are
 denominated in currencies other than those of developed countries and any income
 received by the Fund from those investments will be received in those currencies.
 Historically, many developing countries' currencies have experienced significant
 depreciation against the currencies of developed countries. The currencies of some
 developing countries may continue to fall in value against currencies of developed
 countries. As the Company computes the Net Asset Value of its Funds and makes
 distributions in U.S. dollars or Euro, there is a currency exchange risk which may affect the
 value of the Shares.
- Country risk. The value of a Fund's assets may be affected by uncertainties within each
 individual Emerging Market Country in which it invests such as changes in government
 policies, nationalisation of industry, taxation, the underdeveloped and often untested legal
 system, currency repatriation restrictions and other developments in the law, practice or
 regulations of the countries in which the Fund may invest and, in particular, by changes in
 legislation relating to the level of foreign ownership in companies in some emerging
 countries.
- Social, Political and Economic Factors. The economies of many of the emerging countries
 where the Funds may invest may be subject to a substantially greater degree of social,
 political and economic instability than certain developed countries. Such instability may
 result from, among other things, the following; authoritarian governments, popular unrest
 associated with demands for improved political, economic and social conditions, internal

insurgencies and terrorist activities, hostile relations with neighbouring countries and drugs trafficking. This instability might impair the financial conditions of issuers or disrupt the financial markets in which the Funds invest.

- Taxation risk. The tax law and practices of certain Emerging Markets may not be fully developed or sufficiently certain. Any future changes in these law and practices or their interpretation may adversely affect the Net Asset Value of a Fund.
- Stock market practices. Many Emerging Markets are undergoing a period of rapid growth and are less regulated than many of the world's leading stock markets. In addition market practices in relation to settlement of securities transactions and custody of assets in Emerging Markets can provide increased risk to a Fund and may involve delays in obtaining accurate information on the value of securities (which may affect the calculation of the Net Asset Value as a result) and the risk that the investments may not be accurately registered. These stock markets, in general, are less liquid than those of the world's leading stock markets. Purchases and sales of investments may take longer than would otherwise be expected on developed stock markets and transactions may need to be conducted at unfavourable prices. Some Emerging Markets require that moneys for settlement be received by a local broker significantly in advance of settlement and that assets are not transferred until some time after settlement. This exposes a Fund to additional counterparty risk arising from the activities of the broker during these periods. Liquidity may also be less and volatility of prices higher than in leading markets because of a high degree of concentration of market capitalisation and trading volumes in a small number of companies. In some Emerging Markets evidence of legal title to securities is maintained in "book-entry" form and the role of the local registrar is critical to the registration and custody process. Such registrars may not be subject to effective governmental or regulatory supervision and it may be difficult to successfully claim against them.
- Information quality. Accounting, auditing and financial reporting standards, practices and
 disclosure requirements applicable to some companies in Emerging Markets in which a
 Fund may invest may differ from those applicable in developed countries because less
 information is available to investors and such information may be out of date or carry a
 lower level of assurance.
- Custody. Local custody services remain underdeveloped in many emerging market
 countries and there is a transaction and custody risk involved in dealing in such markets.
 In certain circumstances a Fund may not be able to recover some of its assets. Such
 circumstances may include the liquidation, bankruptcy or insolvency of a sub-custodian,
 retroactive application of legislation and fraud or improper registration of title. The costs
 borne by the Fund in investing and holding investments in such markets will be generally
 higher than in organised securities markets.
- Registration. In some emerging market countries evidence of legal title to shares is maintained in "book-entry" form. In order to be recognised as the registered owner of the shares of a company, a purchaser or purchasers' representative must physically travel to a registrar and open an account (which, in certain cases, requires the payment of an account opening fee). Thereafter, each time that the purchaser purchases additional shares of the company, the purchasers' representative must present to the registrar, powers of attorney from the purchaser and the seller of such shares, along with evidence of such purchase, at which time the registrar will debit such purchased shares from the seller's account maintained on the register and credit such purchased shares to the purchaser's account to be maintained on the register.

The role of the registrar in such custodial and registration processes is crucial. Registrars may not be subject to effective government supervision and it is possible for a Fund to lose its registration through fraud, negligence or mere oversight on the part of the registrar. Furthermore, while companies in certain emerging market countries may be required to

maintain independent registrars that meet certain statutory criteria, in practice, there can be no guarantee that this regulation has been strictly enforced. Because of this possible lack of independence, management of companies in such emerging market countries can potentially exert significant influence over the shareholding in such companies. If the company register were to be destroyed or mutilated, the Fund's holding of the relevant shares of the company could be substantially impaired, or in certain cases, deleted. Registrars often do not maintain insurance against such occurrences, nor are they likely to have assets sufficient to compensate the Fund. While the registrar and the company may be legally obliged to remedy such loss, there is no guarantee that either of them would do so, nor is there any guarantee that the Fund would be able to successfully bring a claim against them as a result of such loss. Furthermore, the registrar or the relevant company could wilfully refuse to recognise the Fund as the registered holder of shares previously purchased by the Fund due to the destruction of the company's register.

• Investment in Russia. A Fund may invest in the securities of Russian issuers. Investment in these securities presents many of the same risks as investing in securities of issuers in other emerging market economies, as described in the immediately preceding section. However, the social, political, legal and operational risks of investing in Russian issuers, and of having assets custodied within Russia may be particularly pronounced. Certain Russian issuers may also not meet internationally accepted standards of corporate governance. A risk of particular note with respect to investment in Russian securities is the way in which ownership of shares of private companies is recorded. The ownership of, and settlement of transactions in, many Russian securities has been moved to a central securities depository, the National Settlement Depository ("NSD"). The Depositary or its local agent in Russia is a participant on the NSD. The NSD in turn is reflected as the nominee holder of the securities on the register of the relevant issuer. Therefore, while this is intended to provide a centralised and regulated system for recording of the ownership of, and settlement of transactions in, Russian securities, it does not eliminate all of the risks associated with the registrar system outlined above.

As a result of Russia's action in Crimea, as at the date of this Prospectus, the US, the EU and other countries have imposed sanctions on Russia. The scope and level of the sanctions may increase and there is a risk that this may adversely affect the Russian economy and result in a decline in the value and liquidity of Russian securities, a devaluation of the Russian currency and/or a downgrade in Russia's credit rating. These sanctions could also lead to Russia taking counter measures more broadly against Western and other countries. Depending on the form of action which may be taken by Russia and other countries, it could become more difficult for the Fund(s) with exposure to Russia to continue investing in Russia and/or to liquidate Russian investments and expatriate funds out of Russia. Measures taken by the Russian government could include freezing or seizure of Russian assets of European residents which would reduce the value and liquidity of any Russian assets held by the Fund(s).

- Volatility. High market volatility and potential settlement difficulties in certain markets may also result in significant fluctuations in the prices of the securities traded on such markets and thereby may adversely affect the value of the Funds.
- Limitations on trading. Securities exchanges in certain countries/regions typically have the
 right to suspend or limit trading in any security traded on the relevant exchange. The
 government or the regulators in such countries/regions may also implement policies that
 may adversely affect the financial markets. All these may have a negative impact on the
 Funds.

In addition to the above risks, investors' attention is drawn to the fact that while the objective of all the Funds is medium to long-term capital growth, those Funds that invest in fast-growing

economies or limited or specialist sectors may be expected to experience above-average volatility and the Net Asset Value of those Funds will be affected accordingly. Investors should regard investment in such Funds as long-term in nature, although the possibility of a change in an investor's personal circumstances is recognised by permitting redemptions on each Dealing Day. Investment in the securities of small-capitalisation / mid-capitalisation companies can involve greater risk than is customarily associated with investment in large, more established companies. In particular, small-capitalisation / mid-capitalisation companies often have limited product lines, markets or financial resources and may be dependent for their management on a limited number of key individuals. Although the Directors consider that a truly diversified global portfolio should include a certain level of exposure to Emerging Markets, it is recommended that an investment in any of the Funds which invest primarily in Emerging Markets should not constitute a substantial proportion of an investor's portfolio.

C. Indian Subcontinent Risk

Applicable to the FSSA Indian Subcontinent Fund and the Stewart Investors Indian Subcontinent Sustainability Fund.

Investing to a large extent in companies incorporated in or listed on regulated markets in India and the other countries of the Indian subcontinent carry specific risks (see the risk entitled "Single Country/ Specific Region Risk").

India's political, social and economic stability is due to its developing status. Certain developments, beyond the control of a Fund could adversely affect the Fund's investments.

Being a rural economy, severe monsoons or drought conditions could impact India's agricultural production and decrease momentum in some sectors of the Indian economy, which could adversely affect a Fund's investments.

The Indian stock exchanges may be more volatile than the stock markets of more developed countries.

D. China Market Risk

Applicable to the FSSA All China Fund, the FSSA Asian Equity Plus Fund, the FSSA Asian Growth Fund, the FSSA Asia Focus Fund, the FSSA Asia Opportunities Fund, the FSSA Asia Pacific All Cap Fund, the First Sentier Asian Property Securities Fund, the First Sentier Asia Strategic Bond Fund, the First Sentier Asian Quality Bond Fund, the FSSA China A Shares Fund, the FSSA China Focus Fund, the FSSA China Growth Fund, the First Sentier Emerging Markets Bond Fund, the FSSA Global Emerging Markets Focus Fund, the FSSA Greater China Growth Fund, the FSSA Hong Kong Growth Fund, the FSSA ASEAN All Cap Fund, the First Sentier Multi-Asset Growth and Income Fund, the Stewart Investors Asia Pacific and Japan Sustainability Fund, the Stewart Investors Asia Pacific Sustainability Fund, the Stewart Investors Global Emerging Markets Leaders Fund, the Stewart Investors Global Emerging Markets Sustainability Fund, the Stewart Investors Global Emerging Markets Sustainability Fund, the Stewart Investors Worldwide Sustainability Fund.

Investing to a large extent in companies incorporated in or listed on regulated markets in the PRC carry specific risks (see the risk entitled "Single Country/ Specific Region Risk").

The value of a Fund's assets may be affected by uncertainties such as political developments, changes in government policies, taxation, foreign exchange controls, currency repatriation restrictions, restrictions on foreign investment in China and other adverse liquidity, legal or regulatory events affecting the Chinese market. Accounting, auditing and reporting standards in China may not provide the same degree of investor protection or information to investors as would generally apply in more established securities markets. Furthermore, the legislative framework in

China for the purchase and sale of investments and in relation to beneficial interests in those investments is relatively new and untested.

Both the Shanghai and Shenzhen securities markets are in the process of development and change. This may lead to trading volatility, difficulty in the settlement and recording of transactions and difficulty in interpreting and applying the relevant regulations.

Securities exchanges in China typically have the right to suspend or limit trading in any security traded on the relevant exchange. The government or the regulators may also implement policies that may affect the financial markets. All these may have a negative impact on the Funds.

Under the prevailing tax policy in China, there are certain tax incentives available to foreign investment. There can be no assurance, however, that these tax incentives will not be abolished in the future.

Many of the PRC economic reforms are unprecedented or experimental and are subject to adjustment and modification, and such adjustment and modification may not always have a positive effect on investment in listed securities such as China A Shares.

The choice of China A Share issues currently available to the Investment Manager may be limited as compared with the choice available in other markets. There may also be a lower level of liquidity in the China A Share markets, which are relatively smaller in terms of both combined total market value and the number of China A Shares which are available for investment as compared with other markets. This could potentially lead to severe price volatility. High market volatility and potential settlement difficulties in the Chinese market may also result in significant fluctuations in the prices of the securities traded on such markets and thereby may adversely affect the value of the Funds.

The national regulatory and legal frameworks for capital markets and joint stock companies in the PRC are still developing when compared with those of developed countries. Currently, joint stock companies with listed China A Shares are undergoing split-share structure reform to convert state owned shares or legal person shares into transferable shares with the intention to increase liquidity of China A Shares. However, the effects of such reform on the A-Shares market remain to be seen.

Also, the PRC government's control of currency conversion and future movements in exchange rates may adversely affect the operations and financial results of the companies invested in by a Fund.

In light of the above mentioned factors, the price of China A Shares may fall significantly in certain circumstances.

The tax laws, regulations and practice in the PRC are constantly changing, and they may be changed with retrospective effect.

A Fund may invest directly in China A Shares via QFII/RQFII or the Stock Connects. A Fund may also invest indirectly in China A Shares by investing in open-ended collective investment schemes that have obtained access to China A Shares through QFII/RQFII, Stock Connects, or in equity linked or participation notes.

Under current rules in China, a single foreign investor's shareholding in a listed company or an NEEQ-admitted company is limited to 10% of the company's total shares. In addition, all foreign investors' shareholdings in the China A Shares of a listed company or in the domestically listed shares of an NEEQ-admitted company (whether through Stock Connects, QFII/RQFII) are not permitted in aggregate to exceed 30% of its total shares. If the aggregate foreign investors' shareholdings of China A Shares of a single issuer exceeds the 30% threshold, the foreign investors concerned will be requested to sell the shares on a last-in-first-out basis within five trading days. The Company and its brokers are unlikely to have visibility on whether the Company's

investments will be subject to the force-sell requirements but when the aggregate shareholding of China A Shares of a single issuer held by all the foreign investors reaches or exceeds 26%, the relevant exchange (i.e. Shanghai Stock Exchange or Shenzhen Stock Exchange) will publish on its official website the aggregate shareholding held by all foreign investors in respect of a particular issuer. Where the Company is subject to a forced sale of its China A Shares, the usual investment parameters under which investment decisions are made for the relevant Fund may not be adhered to.

Based on professional and independent tax advice, the Investment Manager currently does not intend to make any provision for PRC taxes in relation to the Fund's investments in any securities that are linked to the China markets. If such PRC taxes are imposed on the Fund, the net asset value of the Fund may be adversely impacted and investors may as a result suffer loss.

D.1. RMB Currency and Conversion Risk

RMB is currently not freely convertible and is subject to exchange controls and restrictions. Non-RMB based investors are exposed to foreign exchange risk and there is no guarantee that the value of RMB against the investors' base currencies (for example HKD) will not depreciate. Any depreciation of RMB could adversely affect the value of investor's investment in the Fund. Although offshore RMB (CNH) and onshore RMB (CNY) are the same currency, they trade at different rates. Any divergence between CNH and CNY may adversely impact investors. Under exceptional circumstances, payment of redemptions and/or dividend payment in RMB may be delayed due to the exchange controls and restrictions applicable to RMB.

D.2. Risks associated with the ChiNext market and/or the Science and Technology Innovation Board (STAR Board)

Applicable to the First Sentier Multi-Asset Growth and Income Fund, the FSSA All China Fund, the FSSA Asian Equity Plus Fund, the FSSA Asian Growth Fund, the FSSA Asia Focus Fund, the FSSA Asia Opportunities Fund, the FSSA Asia Pacific All Cap Fund, the FSSA China A Shares Fund, the FSSA China Focus Fund, the FSSA China Growth Fund, the FSSA Global Emerging Markets Focus Fund, the FSSA Greater China Growth Fund, the FSSA Hong Kong Growth Fund, the FSSA ASEAN All Cap Fund, the Stewart Investors Asia Pacific and Japan Sustainability Fund, the Stewart Investors Asia Pacific Sustainability Fund, the Stewart Investors Asia Pacific Sustainability Fund, the Stewart Investors Global Emerging Markets Leaders Fund, the Stewart Investors Global Emerging Markets Sustainability Fund, the Stewart Investors Worldwide Equity Fund, the Stewart Investors Worldwide Leaders Sustainability Fund and the Stewart Investors Worldwide Sustainability Fund.

The relevant Funds may invest in the ChiNext market of the SZSE and/or the STAR board of the SSE. Investments in the ChiNext market and/or the STAR board may result in significant losses for a relevant Fund and its investors. The following additional risks apply:

Higher fluctuation on stock prices

Listed companies the ChiNext market and/or the STAR board are usually of emerging nature with smaller operating scale. Listed companies on the ChiNext market and STAR board are subject to wider price fluctuation limits, and due to higher entry thresholds for investors, such listed companies may have limited liquidity, compared to other boards. Hence, they are subject to higher fluctuation in stock prices and liquidity risks and have higher risks and turnover ratios than companies listed on the main board of the SZSE and/or the SSE.

Over-valuation risk

Stocks listed on the ChiNext market and/or the STAR board may be overvalued and such exceptionally high valuation may not be sustainable. The stock price may be more susceptible to

manipulation due to fewer circulating shares.

Differences in regulations

The rules and regulations regarding companies listed on the ChiNext market and/or the STAR board are less stringent in terms of profitability and share capital than those in the main boards of the SZSE and/or the SSE.

Delisting risk

It may be more common and faster for companies listed on the ChiNext market, and/or the STAR board to delist. The ChiNext market and STAR board have stricter criteria for remaining listed compared to other boards. This may have an adverse impact on a Fund if the companies that it invests in are delisted.

Concentration risk (for the STAR board)

The STAR board is a newly established board and may have a limited number of listed companies during the initial stage. Investments in the STAR board may be concentrated in a small number of stocks and subject the relevant Fund to higher concentration risk.

E. Real Estate Funds Risk

Applicable to the First Sentier Asian Property Securities Fund and the First Sentier Global Property Securities Fund.

The ability to trade REITS in the secondary market can be more limited than other stocks. The liquidity of REITS on the major stock exchanges is on average less than the typical stock quoted on a particular index on an exchange. This may also be the case in jurisdictions other than the U.S.

The prices of equity REITs are affected by changes in the value of underlying property owned by the REITs and changes in capital markets and interest rates. The prices of mortgage REITs are affected by the quality of any credit they extend, the creditworthiness of the mortgages they hold, as well as by the value of the property that secures the mortgages.

While the Fund will not invest in real property directly, the Fund may be subject to risks similar to those associated with the direct ownership of real property (in addition to securities market risks) because of its policy of concentrating its investments in the real estate industry. These risks include declines in the value of real property, risks related to general and local economic conditions, dependency on management skill, heavy cash flow dependency, adverse changes in the operations of any property or the financial condition of any tenant, possible lack of availability of mortgage funds, overbuilding, extended vacancies of properties, increased competition, increases in property taxes and operating expenses, changes in zoning laws, losses due to costs resulting from the clean-up of environmental problems, liability to third parties for damages resulting from environmental problems, casualty or condemnation losses, limitations on rents, changes in neighbourhood values and in appeal of properties to tenants and changes in interest rates.

In addition to these risks, equity REITs may be affected by changes in the value of the underlying property owned by the trusts, while mortgage REITs may be affected by the quality of any credit they extend. Further, equity REITs and mortgage REITs are dependent upon management skills and generally may not be diversified. Equity REITs and mortgage REITs are also subject to heavy cash flow dependency, defaults by borrowers and self-liquidation. There is also the risk that borrowers under mortgages held by REITs or lessees of a property that REITs may own may be unable to meet their obligations to the REITs. In the event of a default by a borrower or lessee, the REITs may experience delays in enforcing its rights as a mortgage or lessor and may incur substantial costs associated with protecting its investments.

F. Industry or Sector Risk

Applicable to the First Sentier Asian Property Securities Fund, the First Sentier Global Listed Infrastructure Fund, the First Sentier Global Property Securities Fund, the First Sentier Global Resources Fund and the First Sentier Responsible Listed Infrastructure Fund.

Where a Fund invests primarily in fast growing economies or limited or specialist sectors, the value of the Fund may be more volatile than a fund having a more diversified portfolio of investments covering different economic sectors. Technology and technology-related industries may be subject to greater government regulation than many other industries. Accordingly, changes in governmental policies and the need for regulatory approvals may have an adverse effect on these industries. Additionally, companies in those industries will be subject to the inherent risks of developing technologies, competitive pressures and other factors particularly affecting the technology sector and are dependent upon consumer and business acceptance as new technologies evolve.

Where a Fund invests in specialist sectors such as the agricultural sector, it may also be subject to greater risk from changing supply and demand relationships, adverse weather, natural disasters, livestock diseases, governmental policies and trade regimes, as well as international economic and political developments. As a result, the value of such Fund may be subject to adverse and sudden changes.

G. Single Country/ Specific Region Risk

Applicable to the FSSA Asia Focus Fund, the FSSA Asia Opportunities Fund, the FSSA Asia Pacific All Cap Fund, the First Sentier Asia Strategic Bond Fund, the FSSA All China Fund, the FSSA Asian Equity Plus Fund, the FSSA Asian Growth Fund, the First Sentier Asian Property Securities Fund, the First Sentier Asian Quality Bond Fund, the FSSA China A Shares Fund, the FSSA China Focus Fund, the FSSA China Growth Fund, the First Sentier Emerging Markets Bond Fund, the FSSA Greater China Growth Fund, the First Sentier Global Bond Fund, the First Sentier Global Credit Income Fund, the First Sentier High Quality Bond Fund, the FSSA Hong Kong Growth Fund, the FSSA Indian Subcontinent Fund, the FSSA Japan Equity Fund, the First Sentier Long Term Bond Fund, the FSSA ASEAN All Cap Fund, the First Sentier US High Yield Bond Fund, the First Sentier US High Yield Quality Bond Fund, the Stewart Investors Asia Pacific and Japan Sustainability Fund, the Stewart Investors Asia Pacific Sustainability Fund, the Stewart Investors European Sustainability Fund, the Stewart Investors European Sustainability Fund, the Stewart Investors Indian Subcontinent Sustainability Fund and the Stewart Investors Latin America Fund.

A Fund's investments may be concentrated in a single country or a small number of countries or a specific region. The value of the Fund may be more volatile than a fund having a more diversified portfolio of investments covering multiple countries.

The value of the Fund may be more susceptible to an adverse economic, political, policy, foreign exchange, liquidity, tax, legal or regulatory event affecting the relevant market.

H. Single Sector Risk

Applicable to the FSSA Asia Focus Fund, the FSSA Asia Opportunities Fund, the FSSA Asia Pacific All Cap Fund, the FSSA All China Fund, the FSSA Asian Equity Plus Fund, the FSSA Asian Growth Fund, the First Sentier Asian Property Securities Fund, the FSSA China A Shares Fund, the FSSA China Focus Fund, the FSSA China Growth Fund, the FSSA Global Emerging Markets Focus Fund, the First Sentier Global Listed Infrastructure Fund, the First Sentier Global Property Securities Fund, the First Sentier Global Resources Fund, the FSSA Greater China Growth Fund, the FSSA Hong Kong Growth Fund, the FSSA Indian Subcontinent Fund, the FSSA Japan Equity Fund, the FSSA ASEAN All Cap Fund, the First Sentier Responsible Listed Infrastructure Fund, the Stewart Investors Asia

Pacific Leaders Sustainability Fund, the Stewart Investors Asia Pacific Sustainability Fund, the Stewart Investors Global Emerging Markets Leaders Fund, the Stewart Investors Global Emerging Markets Leaders Sustainability Fund, the Stewart Investors Global Emerging Markets Sustainability Fund, the Stewart Investors Indian Subcontinent Sustainability Fund, the Stewart Investors Worldwide Equity Fund, the Stewart Investors Worldwide Leaders Sustainability Fund and the Stewart Investors Worldwide Sustainability Fund.

A Fund's investments may be concentrated in a single sector. Investing in a single sector offers the potential of higher returns but the value of the Fund may be more volatile than a fund having a more diversified portfolio of investments.

I. Small-capitalisation / Mid-capitalisation Companies Risk

Applicable to the First Sentier Multi-Asset Growth and Income Fund, the FSSA All China Fund, the FSSA Asian Equity Plus Fund, the FSSA Asian Growth Fund, the FSSA Asia Focus Fund, the FSSA Asia Opportunities Fund, the FSSA Asia Pacific All Cap Fund, the First Sentier Asian Property Securities Fund, the FSSA China A Shares Fund, the FSSA China Focus Fund, the FSSA China Growth Fund, the FSSA Global Emerging Markets Focus Fund, the First Sentier Global Listed Infrastructure Fund, the First Sentier Global Property Securities Fund, the First Sentier Global Resources Fund, the FSSA Greater China Growth Fund, the FSSA Hong Kong Growth Fund, the FSSA Indian Subcontinent Fund, the FSSA Japan Equity Fund, the FSSA ASEAN All Cap Fund, the First Sentier Responsible Listed Infrastructure Fund, the Stewart Investors Asia Pacific and Japan Sustainability Fund, the Stewart Investors Asia Pacific Leaders Sustainability Fund, the Stewart Investors Asia Pacific Sustainability Fund, the Stewart Investors European Sustainability Fund, the Stewart Investors Global Emerging Markets Leaders Fund, the Stewart Investors Global Emerging Markets Leaders Sustainability Fund, the Stewart Investors Global Emerging Markets Sustainability Fund, the Stewart Investors Indian Subcontinent Sustainability Fund, the Stewart Investors Latin America Fund, the Stewart Investors Worldwide Equity Fund and the Stewart Investors Worldwide Sustainability Fund.

Securities in small-capitalisation/mid-capitalisation companies may provide the potential for higher returns, but also involve additional risks. The stock of small-capitalisation/mid-capitalisation companies may have lower liquidity and their prices are more volatile to adverse economic developments than those of larger capitalisation companies in general.

J. Listed Infrastructure Risk

Applicable to the First Sentier Global Listed Infrastructure Fund and the First Sentier Responsible Listed Infrastructure Fund.

Investments in new infrastructure projects during the construction phase carry certain risks. For example, there may be a residual risk that projects will not be completed within budget, within the agreed timeframe or to the agreed specifications; that the operations of infrastructure projects might be exposed to unplanned interruptions caused by natural disasters or terrorist attacks; or that operational and/or supply disruption, could adversely impact the cash flows available from infrastructure assets.

National and local environmental laws and regulations may also affect the operations of infrastructure projects. Standards set and regulations imposed regarding certain aspects of health and environmental quality, impose penalties and other liabilities for the violation of such standards, and may establish obligations to rehabilitate facilities and locations where operations are, or were conducted, which may have an impact on the financial performance of infrastructure projects.

K. Currency Risk

Applicable to the FSSA All China Fund, the FSSA Asian Equity Plus Fund, the FSSA Asian Growth Fund, the First Sentier Asia Strategic Bond Fund, the First Sentier Asian Quality Bond Fund, the FSSA Asia Focus Fund, the FSSA Asia Opportunities Fund, the FSSA Asia Pacific All Cap Fund, the First Sentier Asian Property Securities Fund, the FSSA China A Shares Fund, the FSSA China Focus Fund, the FSSA China Growth Fund, the First Sentier Emerging Markets Bond Fund, the First Sentier Global Bond Fund, the FSSA Global Emerging Markets Focus Fund, the First Sentier Global Credit Income Fund, the First Sentier Global Listed Infrastructure Fund, the First Sentier Global Property Securities Fund, the First Sentier Global Resources Fund, the FSSA Greater China Growth Fund, the First Sentier High Quality Bond Fund, the FSSA Hong Kong Growth Fund, the FSSA Indian Subcontinent Fund, the FSSA Japan Equity Fund, the First Sentier Long Term Bond Fund, the First Sentier Multi-Asset Growth and Income Fund, the FSSA ASEAN All Cap Fund, the First Sentier Responsible Listed Infrastructure Fund, the First Sentier US High Yield Bond Fund, the First Sentier US High Yield Quality Bond Fund, the Stewart Investors Asia Pacific and Japan Sustainability Fund, the Stewart Investors Asia Pacific Leaders Sustainability Fund, the Stewart Investors Asia Pacific Sustainability Fund, the Stewart Investors European Sustainability Fund, the Stewart Investors Global Emerging Markets Leaders Fund, the Stewart Investors Global Emerging Markets Leaders Sustainability Fund, the Stewart Investors Global Emerging Markets Sustainability Fund, the Stewart Investors Indian Subcontinent Sustainability Fund, the Stewart Investors Latin America Fund, the Stewart Investors Worldwide Equity Fund, the Stewart Investors Worldwide Leaders Sustainability Fund and the Stewart Investors Worldwide Sustainability Fund.

Investments of a Fund may be denominated in currencies other than the Base Currency of a Fund. A Share Class may be designated in a currency other than the Base Currency of a Fund. The Net Asset Value of a Fund may be affected unfavourably by fluctuations in the exchange rate between these currencies and the Base Currency and by changes in exchange rate controls.

As a result, the Investment Manager may utilise financial derivative instruments to seek to hedge against fluctuations in the relative values of the portfolio positions. Such investments require consideration of certain risks which include, among other things, trade balances and imbalances and related economic policies, unfavourable currency exchange rate fluctuations, impositions of exchange control regulation by governments, withholding taxes, limitations on the removal of Funds or other assets, policies of governments with respect to possible nationalisation of their industries, political difficulties, including expropriation of assets, confiscatory taxation and economic or political instability.

The Company offers Currency Hedged Share Classes which use currency hedging techniques to endeavour to remove certain currency exposure. Please see the risk entitled "Currency Hedged Share Class Risk" below for risks associated with currency hedging.

Where a Fund invests in underlying investments denominated in a currency that is currently not freely convertible and is subject to exchange controls and restrictions, investors may be exposed to foreign exchange risk and the NAV of the Fund may be affected unfavourably by fluctuations in the exchange rates between these currencies and the Base Currency.

L. Reliability of Credit Ratings / Downgrading Risk

Applicable to the First Sentier Asia Strategic Bond Fund, the First Sentier Asian Quality Bond Fund, the First Sentier Emerging Markets Bond Fund, the First Sentier Global Bond Fund, the First Sentier Global Credit Income Fund, the First Sentier High Quality Bond Fund, the First Sentier Long Term Bond Fund, the First Sentier Multi-Asset Growth and Income Fund, the First Sentier US High Yield Bond Fund, and the First Sentier US High Yield Quality Bond Fund.

Reliability of Credit Ratings

The ratings of fixed-income securities by institutions such as Moody's and Standard & Poor's are a generally accepted barometer of credit risk. They are, however, subject to certain limitations from an investor's standpoint and do not guarantee the creditworthiness of the security and/or issuer. The rating of an issuer is heavily weighted by past developments and does not necessarily reflect probable future conditions. There is frequently a lag between the time the rating is assigned and the time it is updated. In addition, there may be varying degrees of difference in the credit risk of securities within each rating category.

In determining the credit quality of the debt securities in which a Fund invests, the credit ratings provided by the relevant rating agencies only serve as a point of reference. The Investment Manager conducts its own independent assessment based on its internal credit research and assign an internal credit rating to each issuer, which is independent of any external credit rating. The Investment Manager's credit research process aims to ensure that all debt securities in a Fund's portfolio are of the relevant credit quality prescribed in its investment policy.

Downgrading Risk

The credit rating of a debt instrument or its issuer may subsequently be downgraded. In the event of such downgrading, the value of the debt instrument held may be adversely affected which in turn will affect the value of the Fund. The Investment Manager may or may not be able to dispose of the debt instruments that are being downgraded.

Credit rating agency risk

Debt securities from issuers in Mainland China may fall under the credit appraisal system of the PRC. The credit appraisal system in the PRC and the rating methodologies employed in the PRC may be different from those employed in other markets. Credit ratings given by PRC rating agencies may therefore not be directly comparable with those given by other international rating agencies.

M. Interest Rate Risk

Applicable to the First Sentier Asia Strategic Bond Fund, the First Sentier Asian Quality Bond Fund, the First Sentier Emerging Markets Bond Fund, the First Sentier Global Bond Fund, the First Sentier Global Credit Income Fund, the First Sentier High Quality Bond Fund, the First Sentier Long Term Bond Fund, the First Sentier Multi-Asset Growth and Income Fund, the First Sentier US High Yield Bond Fund, and the First Sentier US High Yield Quality Bond Fund.

Where a Fund invests primarily in fixed income securities, the value of the Fund's investments fluctuates in response to movements in interest rates. If rates go up, the value of debt securities fall; if rates go down, the value of debt securities rise. Bonds with longer maturities tend to be more sensitive to interest rate movements than those with shorter maturities. Periods of high interest rates and recession may adversely affect the issuer's ability to pay interest and principal, and to obtain additional business.

N. High Yield Risk

Applicable to the First Sentier Asia Strategic Bond Fund, the First Sentier Emerging Markets Bond Fund, the First Sentier Global Bond Fund, the First Sentier Global Credit Income Fund, the First Sentier High Quality Bond Fund, the First Sentier Multi-Asset Growth and Income Fund, the First Sentier US High Yield Bond Fund, and the First Sentier US High Yield Quality Bond Fund.

To the extent that the Fund invests in debt securities that are rated below investment grade or are unrated, these securities, while usually offering higher yields, are generally subject to lower liquidity, higher volatility and greater risk of loss of principal and interest than high-rated debt securities.

N.1. "Dim Sum" Bond Market Risk

Applicable to the First Sentier Asia Strategic Bond Fund, and the First Sentier Asian Quality Bond Fund.

The "Dim Sum" bond market is a relatively small market in bonds issued outside of Mainland China but denominated in RMB which is susceptible to volatility and illiquidity. The operation of the "Dim Sum" bond market as well as new issuances could be disrupted causing a fall in the Net Asset Value of a Fund should there be any promulgation of new rules which limit or restrict the ability of issuers to raise RMB by way of bond issuances and/or reversal or suspension of the liberalisation of the offshore RMB (CNH) market by the relevant regulator(s).

O. Investment in Equity Linked Notes Risk

Applicable to the FSSA All China Fund, the FSSA Asian Equity Plus Fund, the FSSA Asian Growth Fund, the FSSA Asia Focus Fund, the FSSA Asia Opportunities Fund, the FSSA Asia Pacific All Cap Fund, the FSSA China A Shares Fund, the FSSA China Focus Fund, the FSSA China Growth Fund, the FSSA Global Emerging Markets Focus Fund and the FSSA Greater China Growth Fund, the FSSA Hong Kong Growth Fund, the FSSA ASEAN All Cap Fund, the First Sentier Multi-Asset Growth and Income Fund, the Stewart Investors Asia Pacific and Japan Sustainability Fund, the Stewart Investors Asia Pacific Sustainability Fund, the Stewart Investors Asia Pacific Sustainability Fund, the Stewart Investors Global Emerging Markets Leaders Sustainability Fund, the Stewart Investors Global Emerging Markets Leaders Sustainability Fund, the Stewart Investors Worldwide Equity Fund, the Stewart Investors Worldwide Leaders Sustainability Fund and the Stewart Investors Worldwide Sustainability Fund.

Equity linked notes are subject to the terms and conditions imposed by their issuers. These terms may lead to delays in implementing the Investment Manager's investment strategy due to the restrictions they may place on the issuer acquiring or disposing of the securities underlying the equity linked notes, or on the implementation of redemptions and payment of redemption proceeds to a Fund. Investment in equity linked notes can be illiquid as there is no active market in equity linked notes. In order to meet realisation requests, a Fund relies upon the counterparty issuing the equity linked notes to quote a price to unwind any part of the equity linked notes. This price will reflect the market liquidity conditions and the size of the transaction.

Investment through equity linked notes may lead to a dilution of performance of the Fund when compared to a Fund investing directly in similar assets due to fees embedded in the notes. In addition, when a Fund intends to invest in a particular security through equity linked notes, there is no guarantee that subsequent application monies for Shares in a Fund can be immediately invested in a particular security through equity linked notes. This may impact the performance of the Fund.

As a Fund will invest in equity linked notes, performance of the Fund may be adversely affected if the issuer of the equity linked notes defaults due to a credit or liquidity problem.

An investment in an equity linked note entitles the holder to certain cash payments calculated by reference to the shares to which the equity linked note is linked. It is not an investment directly in the shares themselves. An investment in the equity linked note does not entitle the holder to the beneficial interest in the shares nor to make any claim against the institution issuing the shares.

A Fund may invest in the China A Share market through the equity linked notes issued by institutions which have obtained the QFII/RQFII status in China. QFII/RQFII holders are subject to restrictions on the maximum stake which can be held in any one listed company or an NEEQ-admitted company and transaction sizes for QFII/RQFII holders are large. These restrictions will impact on the terms of any equity linked notes acquired by the Fund. In order to reduce such

impact, the Fund will generally invest in equity linked notes that are realisable on each Dealing Day under normal market conditions, subject to the credit risk of the counterparty.

Valuation of the equity linked notes will be the probable realisation value which shall be performed in accordance with the terms of the Articles of Association and therefore may be obtained from the issuer (in accordance with the terms of the equity linked notes), or independent third parties. Investors should note that different issuers of equity linked notes may have different terms for the equity linked notes and may have varying valuation principles. Generally, valuation will be based on, among other factors, the closing price of the relevant China A Shares underlying the equity linked notes. If the equity linked notes are not denominated in RMB, the value of the equity linked notes may also be subject to the foreign exchange conversion between RMB and the currency in which the equity linked notes are denominated. Valuation of the equity linked notes may also involve the imposition of any bid and offer spread or any other charges by the issuer. Valuation uncertainties such as foreign exchange conversion risk, bid and offer spread and other charges could have an adverse effect on the net asset value of a Fund.

As the assets and liabilities of a Fund may be denominated in currencies different from the Base Currency of the Fund, the Fund may be affected favourably or unfavourably by exchange control regulations or changes in the exchange rates between the Base Currency and other currencies.

P. Investments in Other Collective Investment Schemes Risk

Applicable to the FSSA All China Fund, the FSSA Asian Equity Plus Fund, the FSSA Asian Growth Fund, the FSSA Asia Opportunities Fund, the FSSA Asia Pacific All Cap Fund, the FSSA Asia Focus Fund, the First Sentier Asia Strategic Bond Fund, the First Sentier Asian Property Securities Fund, the First Sentier Asian Quality Bond Fund, the FSSA China A Shares Fund, the FSSA China Focus Fund, the FSSA China Growth Fund, the First Sentier Emerging Markets Bond Fund, the First Sentier Global Bond Fund, the First Sentier Global Credit Income Fund, the FSSA Global Emerging Markets Focus Fund, the First Sentier Global Listed Infrastructure Fund, the First Sentier Global Property Securities Fund, the First Sentier Global Resources Fund, the FSSA Greater China Growth Fund, the First Sentier High Quality Bond Fund, the FSSA Hong Kong Growth Fund, the FSSA Indian Subcontinent Fund, the FSSA Japan Equity Fund, the First Sentier Long Term Bond Fund, the First Sentier Multi-Asset Growth and Income Fund, the FSSA ASEAN All Cap Fund, the First Sentier Responsible Listed Infrastructure Fund, the First Sentier US High Yield Bond Fund, the First Sentier US High Yield Quality Bond Fund, the Stewart Investors Asia Pacific and Japan Sustainability Fund, the Stewart Investors Asia Pacific Leaders Sustainability Fund, the Stewart Investors Asia Pacific Sustainability Fund, the Stewart Investors European Sustainability Fund, the Stewart Investors Global Emerging Markets Leaders Fund, the Stewart Investors Global Emerging Markets Leaders Sustainability Fund, the Stewart Investors Global Emerging Markets Sustainability Fund, the Stewart Investors Indian Subcontinent Sustainability Fund, the Stewart Investors Latin America Fund, the Stewart Investors Worldwide Equity Fund, the Stewart Investors Worldwide Leaders Sustainability Fund and the Stewart Investors Worldwide Sustainability Fund.

The Equity Funds, the Bond Funds and the Multi-Asset Funds will be subject to the risks associated with the underlying collective investment schemes. The Equity Funds, the Bond Funds and the Multi-Asset Funds do not have control of the underlying investments of the collective investment schemes and there is no assurance that the investment objective and strategy of the underlying collective investment schemes will be successfully achieved which may have a negative impact on the Net Asset Value of the Equity Funds, the Bond Funds and the Multi-Asset Funds.

There may be additional costs involved when investing into these underlying collective investment schemes.

There is also no guarantee that the underlying collective investment schemes will always have sufficient liquidity to meet the redemption requests of the Equity Funds, the Bond Funds and Multi-Asset Funds as and when made. A collective investment scheme in which an Equity Fund, Bond Fund or Multi-Asset Fund may invest may have less frequent dealing days than the Equity Fund,

Bond Fund, or Multi-Asset Fund and this could impair the Fund's ability to distribute redemption proceeds to a Shareholder who wishes the Company to redeem its Shares because of the Fund's inability to realise its investments. In circumstances where the underlying scheme has less frequent dealing days than the Equity Fund, Bond Fund or Multi-Asset Fund and where requests for the redemption of Shares exceed 10% of the Fund's Net Asset Value on a Dealing Day, it may be necessary for the Company to impose a restriction on the redemption of its Shares in excess of that specified amount because the Fund is unable to realise its investments in the underlying scheme or other investments to meet the redemption requests on that Dealing Day. This may mean that a Shareholder's redemption request is not met on that Dealing Day but will then be dealt with on the next and/or subsequent Dealing Days, in which case Shares will be subject to the treatment described in the sub-section "Redeeming Shares" beginning on page 19. In addition, the underlying scheme may itself impose a restriction on the redemption of its shares in circumstances where the redemption requests it receives exceed a certain threshold or percentage of its shares in issue on a particular dealing day. The imposition of such a restriction by the underlying scheme will also affect the Fund's ability to realise its investment in that scheme in a timely manner.

Q. Charges against Capital Risk

Applicable to the FSSA Asian Equity Plus Fund, the First Sentier Asian Property Securities Fund, the First Sentier Emerging Markets Bond Fund, the First Sentier Global Credit Income Fund, the First Sentier Global Listed Infrastructure Fund, the First Sentier Global Property Securities Fund, the First Sentier Multi-Asset Growth and Income Fund, the First Sentier Responsible Listed Infrastructure Fund, the First Sentier US High Yield Bond Fund, and the First Sentier US High Yield Quality Bond Fund.

Fees and expenses are charged against the capital of certain Funds. Deducting expenses from capital reduces the potential for capital growth and on any redemption Shareholders may not receive back the full amount invested.

Payment of dividends out of capital amounts to a return or withdrawal of part of an investor's original investment and/or from any capital gains attributable to that original investment. Any such distributions may result in an immediate reduction of the NAV per Share. Where dividends are paid out of capital, the distribution amount and Net Asset Value of the Currency Hedged Share Class may be adversely affected by differences in the interest rates of the reference currency of the Currency Hedged Share Class and the Fund's Base Currency, and this may result in a greater (or lesser) erosion of capital than other Share Classes.

Similarly, if fees and expenses are paid out of capital this may result in an increase in distributable income available for the payment of dividends which means that a Fund may effectively pay dividends out of capital.

R. Below Investment Grade and Unrated Debt Securities Risk

Applicable to the First Sentier Asia Strategic Bond Fund, the First Sentier Asian Quality Bond Fund, the First Sentier Emerging Markets Bond Fund, the First Sentier Global Credit Income Fund, the First Sentier Global Bond Fund, the First Sentier High Quality Bond Fund, the First Sentier Long Term Bond Fund, the First Sentier Multi-Asset Growth and Income Fund, the First Sentier US High Yield Bond Fund, and the First Sentier US High Yield Quality Bond Fund.

Certain Funds may invest in debt securities which are below investment grade (as described in more detail in the investment policies of the relevant Funds) or which are unrated. These securities are more volatile and involve a greater risk of default and price changes and a greater risk of loss of principal and interest than high-rated debt securities than investment grade debt securities due to changes in the issuer's creditworthiness. Low rated debt securities generally offer a higher current yield than higher grade issues. The market for lower rated debt securities may not be liquid at all times. In a relatively illiquid market a Fund may not be able to acquire or dispose of such securities quickly and as such a Fund may experience adverse price movements upon liquidation

of its investments. Settlement of transactions may be subject to delay and administrative uncertainties.

R.1. Convertible Bond Risk

Applicable to the First Sentier Asia Strategic Bond Fund, the First Sentier Asian Quality Bond Fund, the First Sentier Emerging Markets Bond Fund, the First Sentier Global Credit Income Fund, the First Sentier High Quality Bond Fund, the First Sentier Multi-Asset Growth and Income Fund, the First Sentier US High Yield Bond Fund and the First Sentier US High Yield Quality Bond Fund.

Convertible bonds are a hybrid between debt and equity securities, permitting holders to convert the bonds into shares of the company issuing the bonds at a specified future date. Convertible bonds will be exposed to equity movement and may show greater volatility than straight bond investments with an increased risk of capital loss. Factors that may affect the value of convertible bonds include credit risk, equity price risk, interest rate risk, liquidity risk and prepayment risk associated with comparable straight bond investments. Convertible bonds may also have call provisions and other features which may give rise to the risk of a call. The value and performance of the Fund may be affected as a result of these risks.

R.2. Risk associated with collateralised and/or securitised products

Applicable to the First Sentier Asia Strategic Bond Fund, the First Sentier Asian Quality Bond Fund, the First Sentier Global Credit Income Fund, the First Sentier High Quality Bond Fund, the First Sentier Multi-Asset Growth and Income Fund, the First Sentier US High Yield Bond Fund, and the First Sentier US High Yield Quality Bond Fund.

A Fund may invest in collateralised and/or securitised products (e.g. asset-backed securities) which may be highly illiquid and prone to substantial price volatility. These instruments may be subject to greater credit, liquidity and interest rate risk compared to other debt securities. They are often exposed to extension risks, prepayment risks and risks that the payment obligations relating to the underlying assets are not met, which may adversely impact the returns of the securities.

R.3. Risk associated with instruments with loss-absorption features

Applicable to the First Sentier Asia Strategic Bond Fund, the First Sentier Asian Quality Bond Fund, the First Sentier Global Bond Fund, the First Sentier Global Credit Income Fund, the First Sentier High Quality Bond Fund, the First Sentier Long Term Bond Fund, the First Sentier Multi-Asset Growth and Income Fund, the First Sentier US High Yield Bond Fund, and the First Sentier US High Yield Quality Bond Fund.

A Fund may invest in instruments with loss-absorption features which are subject to greater risks when compared to traditional debt instruments as such instruments typically include terms and conditions which may result in them being partly or wholly written off, written down, or converted to ordinary shares of the issuer upon the occurrence of a pre-defined trigger event (e.g. when the issuer is near or at the point of non-viability or when the issuer's capital ratio falls to a specified level).

Such trigger events are likely to be outside of the issuer's control and commonly include a reduction in the issuer's capital ratio below a specified level or upon specific government or regulatory action being taken as a result of the issuer's ongoing financial viability. Trigger events are complex and difficult to predict and can result in a significant or total reduction in the value of such instruments, giving rise to consequential loss of the Fund.

Investors should note that in the event of the activation of a trigger in respect of the instruments with loss-absorption features which the relevant Fund may invest in, there may be potential price contagion and volatility to the entire asset class. Instruments with loss-absorption features may also be exposed to liquidity, valuation and sector concentration risk.

For example, a Fund may invest in contingent convertible debt securities ("CoCos"). CoCos are hybrid capital securities that absorb losses when the capital of the issuer falls below a certain level. Upon the occurrence of a predetermined event (known as a trigger event), CoCos will be converted into shares of the issuing company (potentially at a discounted price as a result of the deterioration in the financial condition of the issuing company), or cause the permanent writedown to zero of the principal investment and/or accrued interest such that the principal amount invested may be lost on a permanent or temporary basis. CoCos are subject to the general risks associated with bonds and equities, and to the risks specific to convertible securities in general. CoCos are also subject to additional risks specific to their structure including:

Conversion risk

Trigger levels differ and determine exposure to conversion risk. It might be difficult for the Investment Manager to anticipate the trigger events and assess how the CoCos will behave upon conversion. In case of conversion into equity, the Investment Manager might be forced to sell these new equity shares subject to the investment policy of the Fund. Given the trigger event is likely to be some event depressing the value of the issuer's common equity, this forced sale may result in the Fund experiencing losses.

• Coupon cancellation risk

Coupon payments on CoCos are discretionary and may be cancelled by the issuer at any point, for any reason, and for any length of time. As a result of the uncertainty surrounding coupon payments, CoCos may be volatile and their price may decline rapidly in the event that coupon payments are suspended.

Capital structure inversion risk

CoCos are typically structurally subordinated to traditional convertible bonds in the issuer's capital structure. In certain scenarios, investors in contingent convertible securities may suffer a loss of capital ahead of equity holders or when equity holders do not.

Call extension risk

CoCos are perpetual instruments and may only be callable at predetermined dates upon approval of the applicable regulatory authority. There is no guarantee that a Fund will receive return of principal on contingent convertible securities.

Valuation and write-down risk

CoCos often offer attractive yield which may be viewed as a complexity premium and is subject to a higher risk of overvaluation of such asset class on the relevant eligible markets. Therefore, the Fund may lose its entire investment or may be required to accept cash or securities with a value less than its original investment.

Subordinated instruments

CoCos will, in the majority of circumstances, be issued in the form of subordinated debt instruments. Accordingly, in the event of liquidation, dissolution or winding-up of an issuer prior to a conversion, the Fund's rights and claims against the issuer in respect of or arising under the terms of the CoCos shall generally rank junior to the claims of all holders of unsubordinated obligations of the issuer.

Novelty and untested nature

The structure of CoCos is innovative yet untested. It is uncertain how CoCos will perform in a stressed environment.

In addition, a Fund may invest in senior non-preferred debts. While senior non-preferred debts are generally senior to subordinated debts, they may be subject to write-down upon the occurrence of a trigger event and will no longer fall under the creditor ranking hierarchy of the issuer. This may result in total loss of principal invested.

S. Currency Hedged Share Class Risk

Applicable to the FSSA Asia Focus Fund, the FSSA Asia Opportunities Fund, the FSSA Asia Pacific All Cap Fund, the First Sentier Asia Strategic Bond Fund, the FSSA All China Fund, the FSSA Asian Equity Plus Fund, the FSSA Asian Growth Fund, the First Sentier Asian Property Securities Fund, the First Sentier Asian Quality Bond Fund, the FSSA China A Shares Fund, the FSSA China Focus Fund, the FSSA China Growth Fund, the First Sentier Emerging Markets Bond Fund, FSSA Global Emerging Markets Focus Fund, the First Sentier Global Bond Fund, the First Sentier Global Credit Income Fund, the First Sentier Global Listed Infrastructure Fund, the First Sentier Global Property Securities Fund, the First Sentier Global Resources Fund, the FSSA Greater China Growth Fund, the FSSA Hong Kong Growth Fund, the First Sentier High Quality Bond Fund, the FSSA Indian Subcontinent Fund, the FSSA Japan Equity Fund, the First Sentier Long Term Bond Fund, the First Sentier Multi-Asset Growth and Income Fund, the FSSA ASEAN All Cap Fund, the First Sentier Responsible Listed Infrastructure Fund, the First Sentier US High Yield Bond Fund, and the First Sentier US High Yield Quality Bond Fund.

A Fund may issue Classes where the class currency is different to the Base Currency of the Fund. Accordingly the value of a Shareholder's investment may be affected favourably or unfavourably by fluctuations in the rates of the different currencies. The Company may create Currency Hedged Share Classes to hedge the resulting currency exposure back into the currency of the relevant Class. In addition a Fund may invest in assets with various currency denominations other than the Base Currency, and, as an alternative, the Company may hedge currency exposure due to investing in assets denominated in currencies other than the Fund's Base Currency (although no Fund will employ both these strategies in respect of the same Currency Hedged Shares Class).

Whilst these hedging strategies aim to reduce the losses to a Shareholder's investment if the currency of that Currency Hedged Share Class or the currencies of the underlying assets which are denominated in currencies other than the Fund's Base Currency fall against that of the Base Currency of the relevant Fund the use of hedging strategies may substantially limit Shareholders of Shares in the relevant Class from benefiting if the currency of that Currency Hedged Share Class rises against that of the Base Currency of the relevant Fund and/or the currency in which the assets of the relevant Fund are denominated.

Investors should be aware that there may be circumstances in which a hedging transaction may reduce currency gains that would otherwise arise in the valuation of the relevant Fund. The gains/losses on, and the costs of, such hedging transactions will, to the extent permitted by applicable law and regulation, be borne on a pro rata basis by the Currency Hedged Share Classes.

Investors in Currency Hedged Share Classes should be aware that the currency hedging process for both types of Currency Hedged Share Classes may not give a precise hedge. Hedging transactions are designed to reduce, as much as possible, the currency risk for investors. However, there is no guarantee that the hedging will be totally successful and no hedging strategy can eliminate currency risk entirely. Should a hedging strategy be incomplete or unsuccessful, the value of that Fund's assets and income can remain vulnerable to fluctuations in currency exchange rate movements.

In the case of a subscription or redemption request for Shares in a Currency Hedged Share Class, the hedging strategies may not be accurately adjusted and reflected in the Net Asset Value of the relevant Currency Hedged Share Class until the Business Day following the day on which the subscription or redemption request was accepted.

Investors in the Currency Hedged Share Classes may have exposure to currencies other than the currency of their Share Class and may also be exposed to the risks associated with the instruments used in the hedging process.

The assets and liabilities of each Fund in respect of each Currency Hedged Share Class are not legally segregated as between Class, which gives rise to "contagion risk". This means that if the Currency Hedged Share Class or Classes denominated in the same currency does/do not have sufficient assets to meet its/their liabilities incurred from currency hedge transactions, such liabilities may fall on other Classes of the Fund, whether such Classes are Currency Hedged Share Classes or not. Contagion risk could therefore disadvantage Shareholders in all Share Classes of a Fund, not just those participating in the Currency Hedged Share Class.

Share Classes which present such contagion risk are those identified by the suffix "(Hedged N)" (for the NAV hedged share class) or "(Hedged P)" (for the portfolio hedged share class) appearing in the Share Class name after the currency denomination of the Share Class concerned.

Since share class hedging transactions are derivatives, they are subject to the risks set out in Derivatives Risk above.

T. Global Resources Risk

Applicable to the First Sentier Global Resources Fund.

Where a Fund invests primarily in the global resources sector (such as the natural resources and energy sectors), it may be vulnerable to price fluctuations and other factors that particularly affect the relevant sectors (See also Single Sector Risk above).

U. Property Securities Risk

Applicable to the First Sentier Asian Property Securities Fund and the First Sentier Global Property Securities Fund.

Where a Fund invests primarily in the shares of companies that are involved in property (like REITS) rather than property itself, the Fund is subject to the risks associated with direct ownership of the property (in addition to securities markets risks). Accordingly, the value of these investments may fluctuate more than actual property.

V. Concentration Risk

Applicable to the FSSA All China Fund, the FSSA Asian Equity Plus Fund, FSSA ASEAN All Cap Fund, FSSA Asian Growth Fund, FSSA Asia Focus Fund, FSSA Asia Opportunities Fund, FSSA Asia Pacific All Cap Fund, First Sentier Asian Property Securities Fund, the FSSA China A Shares Fund, FSSA China Focus Fund, FSSA Global Emerging Markets Focus Fund, First Sentier Global Property Securities Fund, First Sentier Global Resources Fund, FSSA Greater China Growth Fund, FSSA Indian Subcontinent Fund, First Sentier Asia Strategic Bond Fund, First Sentier Asian Quality Bond Fund, First Sentier Global Bond Fund, Stewart Investors European Sustainability Fund, the Stewart Investors Global Emerging Markets Leaders Fund, the Stewart Investors Uorldwide Equity Fund and the Stewart Investors Worldwide Leaders Sustainability Fund.

Where a Fund invests in a relatively small number of positions, it may be subject to greater risk of the Fund suffering proportionately higher loss should the shares in a particular company decline in value or otherwise be adversely affected than a Fund that invests in a large number of companies.

In addition, although a Fund has a global or regional investment universe, it may at times invest a large portion of its assets in certain geographical area(s) or countries. The value of the Fund may

be more volatile than that of a fund having a more diverse portfolio of investments. The value of the Fund may be more susceptible to an adverse economic, political, policy, foreign exchange, liquidity, tax, legal or regulatory event affecting the relevant geographical area(s) or countries.

W. Sovereign Debt Risk

Applicable to the First Sentier Asia Strategic Bond Fund, the First Sentier Asian Quality Bond Fund, the First Sentier Emerging Markets Bond Fund, the First Sentier Global Bond Fund, the First Sentier Global Credit Income Fund, the First Sentier High Quality Bond Fund, the First Sentier Long Term Bond Fund and the First Sentier Multi-Asset Growth and Income Fund,.

Certain Funds may invest substantially in debt securities issued or guaranteed by governmental entities or their agencies and these securities may be exposed to political, social and economic risks. In adverse situations, sovereign issuers may not be able or willing to repay the principal and/or interest when due or may be requested to participate in restructuring such debt and to extend further loans to government debtors.

If the government debtor defaults, the Funds may have limited legal recourse against the issuer and/or guarantor. There is no assurance that the sovereign debts for which the relevant government debtor has defaulted may be collected in whole or in part. If these risks materialise, the Funds may suffer significant losses.

X. Risks of Investing in China A Shares and other eligible PRC securities and futures via QFII/RQFII

The risk of investing via QFII/RQFII is applicable to the FSSA All China Fund, the FSSA Asian Equity Plus Fund, the FSSA China A Shares Fund, the FSSA China Growth Fund, the FSSA Greater China Growth Fund, the FSSA Asian Growth Fund, the FSSA Asia Focus Fund, the FSSA Asia Pocus Fund, the FSSA Asia Pocus Fund, the FSSA China Focus Fund, the FSSA Global Emerging Markets Focus Fund, the FSSA ASEAN All Cap Fund, the Stewart Investors Asia Pacific and Japan Sustainability Fund, and the Stewart Investors Asia Pacific Leaders Sustainability Fund, the Stewart Investors Global Emerging Markets Sustainability Fund, the Stewart Investors Global Emerging Markets Leaders Sustainability Fund, the Stewart Investors Worldwide Leaders Sustainability Fund, the Stewart Investors Worldwide Sustainability Fund, and the Stewart Investors Worldwide Equity Fund.

FSIM UK has been granted the licence from the CSRC to act as QFII holder and RQFII holder. The Investment Manager has also been granted a licence from the CSRC to act as RQFII holder. Under the previous QFII regime, a QFII holder may have by way of a facility arrangement made available its QFII licence as an investment facility to enable funds which are not managed by the QFII holder itself but by the affiliates of the QFII holder to invest directly in China A Shares and other eligible PRC securities. Such facility arrangement that has already been put in place before the QFII/RQFII Measures and QFII/RQFII Provisions (as defined below) taking effect will continue to be valid unless the relevant PRC regulator(s) explicitly requires the QFII holder to terminate such arrangement.

On 7 May 2020, the PBOC and SAFE issued the *Provisions on the Administration of Funds of Foreign Institutional Investors for Domestic Securities and Futures Investment*, which took effect on 6 June 2020 ("Funds Administration Provisions"). On 25 September 2020, the CSRC, PBOC and SAFE jointly issued the *Measures for the Administration of Domestic Securities and Futures Investment by QFII and RQFII* ("QFII/RQFII Measures") and the *Provisions on Issues Concerning the Implementation of the Measures for the Administration of Domestic Securities and Futures Investment by QFII and RQFII* ("QFII/RQFII Provisions"), which took effect from 1 November 2020. Based on the above QFII/RQFII regulations, the QFII regime and RQFII regime have been merged and are regulated by the same set of regulations, and the previously separate requirements for QFII and RQFII qualifications are unified. A foreign institutional investor having held either a QFII

licence or a RQFII licence will automatically be regarded as having QFII/RQFII licence and there is no need for such foreign institutional investor to re-apply for the QFII/RQFII licence. In this regard, FSIM UK and the Investment Manager both have QFII/RQFII licences and may freely select to use funds in foreign currencies which can be traded on CFETS and/or offshore RMB funds to be remitted in to carry out PRC domestic securities and futures investment as long as separate cash accounts for receiving such cash are duly opened. In light of the merger of the QFII and RQFII regimes, the "QFII" and the "RQFII" are collectively referred to as the "QFII/RQFII"; and the "QFII holder" and the "RQFII holder" are collectively referred to as the "QFII/RQFII holder" throughout the Prospectus.

Various Funds of the Company invest directly in China A Shares and other eligible PRC securities and futures under the QFII/RQFII, including stocks which are traded and transferred on a stock exchange in the PRC, debt securities, equity securities, investment funds and other financial instruments permitted by the CSRC or PBOC, subject to the relevant Funds' investment policies. Such investments may be managed on behalf of the relevant Funds by Sub-Investment Manager(s) who are the affiliates of FSIM UK by way of the facility arrangement mentioned above and the Investment Manager. Affiliates of FSIM UK and affiliates of the Investment Manager may also from time to time apply for a QFII/ RQFII licence. Under the QFII/RQFII Measures and QFII/RQFII Provisions, for Funds which do not currently adopt the facility arrangement but are managed by the Sub-Investment Manager(s) rather than FSIM UK or the Investment Manager, such Sub-Investment Manager(s) shall be granted QFII/RQFII licence from the CSRC to act as QFII/RQFII holder(s) before such Funds may directly invest in China A Shares and other eligible securities and futures under the QFII/RQFII.

The relevant Funds can also gain exposure to China A Shares by investing in other collective investment schemes (each, for the purpose of this risk factor, an "Other Scheme") which invest in China A Shares via the QFII/RQFII status held by FSIM UK or the Investment Manager.

General China A Shares Risks

Exposure to China A Shares involves the taking of certain risks which are inherent in such an investment, including the following:

<u>Uncertainty on the applicable regulations</u>: Investments in China A Shares and other eligible securities and futures are subject to certain rules and regulations which are promulgated by the Government of the PRC. These rules and regulations may be applied inconsistently or not at all and are subject to change at any time. Such change may have potential retrospective effect. There is no assurance that any future changes in the rules and regulations or their interpretation or their enforcement will not have a material adverse effect on the relevant Fund's investments in the PRC.

Risks relating to suspension of the PRC stock markets: Securities exchanges in the PRC typically have the right to suspend or limit trading in any security traded on the relevant exchange. In particular, trading band limits are imposed by the stock exchanges on China A Shares, whereby trading in any China A Shares on the relevant stock exchange may be suspended if the trading price of the security fluctuates beyond the trading band limit. Such a suspension would make any dealing with the existing positions impossible and would potentially expose the relevant Fund to losses. Further, when the suspension is subsequently lifted, it may not be possible for the Fund to liquidate positions at a favourable price, which could also entail losses for the Fund.

Risks Specific to Direct Investments in China A Shares and other eligible PRC securities and futures via QFII/RQFII

Risks associated with QFII/RQFII rules and regulations: Pursuant to the Funds Administration Provisions, a QFII/RQFII holder may freely choose the timing and currency in which investment capital will be remitted into China, which can be in offshore RMB and/or foreign currency based on its investment plan and the process for routine remittance and repatriations has been further simplified. According to the QFII/RQFII Measures and QFII/RQFII Provisions, the QFII and RQFII

regimes have been merged and are regulated by the same set of regulations including eligibilities requirements and ongoing operations.

However, applicable laws, QFII/RQFII rules and regulations (including restrictions on investments and regulations on repatriation of principal and profits) under which the relevant Fund will invest in the PRC via the QFII/RQFII give the CSRC, the PBOC and the SAFE wide discretion on their interpretation. There are no precedents on how such discretion might be exercised for issues that have not been clearly provided for in the QFII/RQFII regulations, therefore leaving a considerable amount of uncertainty. The QFII/RQFII regulations are undergoing continual change: they may therefore be subject to further revisions in the future, and there is no assurance that such revisions would not prejudice QFIIs or RQFIIs, or have any potential retrospective effect. As a result, this may affect the relevant Fund's ability to make the relevant investments or to fully implement or pursue its investment objective and strategy. The CSRC, the PBOC and/or SAFE may have power in the future to impose new restrictions or conditions on or terminate a QFII/RQFII holder's QFII/RQFII status or determine that a Fund is no longer permitted to operate under the QFII/RQFII which may adversely affect the relevant Funds and their Shareholders. It is not possible to predict how such changes would affect the relevant Funds.

The prevailing rules and regulations governing QFII/ RQFII holders may impose certain restrictions/requirements on the types of investments and regulations on remittance as well as on the repatriation of principal and profits in relation to investments made by or through QFII/RQFII, which may restrict or affect a Fund's investments. For remittance of foreign currencies, a QFII/RQFII holder shall open foreign exchange account(s) for the remitted funds in foreign currencies and a corresponding RMB special deposit account for each relevant foreign exchange account; for remittance of offshore RMB funds, a QFII/RQFII holder shall open RMB special deposit account(s) for the remitted funds in offshore RMB.

Repatriations in Renminbi conducted by QFII/RQFII holders are not subject to any lock-up periods, or prior approval, although authenticity and compliance reviews will be conducted, and monthly reports on remittances and repatriations will be submitted to SAFE by Citibank (China) Co., Ltd. as the PRC custodian in respect of the Funds' investments in China A Shares via the QFII/RQFII and/or other PRC custodian(s). The Funds Administration Provisions allow QFII/RQFII holders to repatriate funds according to their own investment requirements. To repatriate profits, a QFII/RQFII holder only needs to provide its PRC custodian(s) with a written application or repatriation order. There is no assurance, however, that PRC rules and regulations will not change or that repatriation restrictions will not be imposed in the future. Any restrictions on repatriation of the invested capital and net profits may impact on the relevant Fund's ability to meet redemption requests made by the Shareholders.

<u>Liquidity Risks</u>: Under the Funds Administration Provisions, a QFII/RQFII holder shall appoint the PRC custodian(s) to handle the formalities for repatriation of the principal and/or profits with no limits, provided that funds that the QFII/RQFII holder remits in and out of PRC for domestic securities and futures investment shall be denominated in the same currency. However, the repatriation of monies conducted by a QFII/RQFII holder is still subject to relevant reporting requirements, authenticity and compliance reviews by PRC custodian(s), and the supervision and administration by SAFE. Further, as mentioned above, the QFII/RQFII regulations are subject to uncertainty in the application of their provisions. The QFII/RQFII regulations and/or the approach adopted in relation to the repatriation limit may change from time to time (although removed for now). If the repatriation limit is imposed in the future, a repatriation of principal and/or profits over and above the limit may require approval from SAFE which may delay payment of redemption proceeds; there is no assurance that such approval will be granted, and redemption of Shares may be adversely affected.

Any future restrictions on the repatriation of principal and profits imposed by the QFII/RQFII regulations may have an adverse impact on the liquidity of the relevant Funds' portfolio. In such circumstances the Company will nevertheless ensure that the overall liquidity of the relevant Funds' portfolios is maintained.

Furthermore, as the PRC custodian(s)' review on authenticity and compliance is conducted on repatriation, under certain circumstances, repatriation may be delayed or even rejected by the PRC custodian(s) in cases of non-compliance with the relevant regulations. In such a case, there may be an impact on the relevant Fund's ability to meet redemption requests in a timely manner. It should be noted that the actual time required for the completion of any repatriation will be beyond the Company's control.

QFII/RQFII holders may carry out foreign exchange derivatives investments through qualified custodians or PRC financial institutions to hedge their foreign exchange risk exposure incurred from its China A Shares or other eligible securities investments. The foreign exchange derivatives positions held by a QFII/RQFII holder shall not exceed the RMB assets size corresponding to its domestic securities investments at the end of the preceding month. The QFII/RQFII holder shall inform its main PRC custodian its foreign exchanges derivatives positions or overall positions. Foreign exchanges derivatives positions may be adjusted based on the month-end RMB assets size every month within 5 days after the end of each month. Please note that if the PRC custodian(s) violate relevant foreign exchange administration rules when assisting the QFII/RQFII holder in the derivatives investments or fails to monitor and assess the RMB assets size of the QFII/RQFII holder's domestic securities investments, the SAFE will impose relevant sanctions on the PRC custodian(s) and therefore may affect the foreign exchange derivatives investments of the QFII/RQFII holder.

Moreover, pursuant to the Funds Administration Provisions, where a QFII/RQFII holder needs to open only one RMB bank settlement account in the PRC, it may directly open the special RMB deposit account, and where a QFII/RQFII holder needs to open several RMB bank settlement accounts for its proprietary funds, client funds, and open-end fund products, it shall open both basic RMB deposit account and special RMB deposit account. The special RMB deposit accounts which contain securities transaction account(s) and domestic derivatives account(s) shall be opened by PRC custodian(s) or by futures margin depositary bank, qualified custodian or domestic financial institution or other relevant institution for QFII/RQFII holders and the funds in different securities transaction accounts opened for one same product/capital (self-owned funds, client funds, open-ended fund) of a QFII/RQFII holder can be transferred from one to another. Investors should also note that there can be no assurance that FSIM UK, the Investment Manager or any other affiliate to the extent relevant will continue to maintain the QFII/RQFII status to achieve the investment objective and policy of the relevant Fund, or that redemption requests can be processed in a timely manner in the case of adverse changes in relevant laws or regulations. Such restrictions may result in a rejection of applications for subscriptions or a suspension of dealings of the relevant Fund. In extreme circumstances, the relevant Fund may incur significant losses due to limited investment capabilities, or may not be able to fully implement or pursue its investment objective or strategy, due to the failure to obtain/maintain or the restrictions that apply in respect of the QFII/RQFII status of FSIM UK, the Investment Manager or any other affiliate.

Dependence on FSIM UK's, the Investment Manager's and/or any other affiliate's QFII/RQFII licences: To gain direct exposure to the China A Shares and other eligible securities and futures, the relevant Funds are dependent on the QFII/RQFII licences held by FSIM UK, or the Investment Manager and/or any other affiliate and subject to certain investment discretion of the QFII/RQFII holder.

The QFII/RQFII holder's licences may be revoked or terminated or otherwise invalidated at any time by reason of a change in applicable law, regulations, practice or other circumstances, an act or omission of the QFII/RQFII holder or for any other reasons. In such event, the relevant Fund may no longer be able to invest directly into China A Shares and other eligible securities and futures via the QFII/RQFII. The relevant Funds may also be prohibited from trading of these securities and all assets held by the relevant PRC custodian(s) for the account of the relevant Funds will be liquidated and repatriated in accordance with applicable laws and regulations; this may lead to significant losses to the relevant Funds and there may be delays in the payment of the amount invested in China A Shares and other eligible securities and futures.

Investors should be aware that the QFII/RQFII regulations generally apply to the QFII/RQFII holder as a whole and not solely in relation to the investments made by the relevant Funds: such Funds may therefore be adversely affected for reasons due to the investment of the Other Schemes in China A Shares via the relevant QFII/RQFII holder (for example, the Funds could be exposed to particular disclosure requirements or suffer from regulatory action linked to a breach of the QFII/RQFII regulations by the relevant QFII/RQFII holder).

The relevant Funds may also suffer substantial losses if any of the key operators or parties (including the PRC custodian(s)/brokers) are bankrupt/in default and/or are disqualified from performing its obligations (including execution or settlement of any transaction or transfer of monies or securities).

CSRC, SAFE and PBOC are vested with the power to impose regulatory sanctions if the QFII/RQFII holder or the PRC custodian(s) violate any provision of the QFII/RQFII regulations. Any violations could result in the revocation of the QFII/RQFII holder's licences or other regulatory sanctions and may adversely impact the investment of the relevant Fund.

<u>Currency risk</u>: The Renminbi is not, as of the date of this Prospectus, a freely convertible currency, and is subject to the foreign exchange control policies of the PRC government.

Direct investments by the relevant Funds in China A Shares are made through the QFII/ RQFII in Renminbi, and the relevant Funds will therefore be exposed to any fluctuation in the exchange rate between the Base Currency of each relevant Fund and the Renminbi in respect of such investment. The relevant Funds may also be adversely affected by controls of currency conversions by the PRC government.

For the purposes of investment through QFII/RQFII in foreign currencies, such foreign currency shall be tradable on the China foreign exchange market and will be exchangeable into Renminbi at prevailing market rates and vice versa. The relevant Fund will be subject to bid/offer spread on currency conversion and transaction costs. Such foreign exchange risk and costs of conversion may result in losses to the relevant Fund. There can be no assurance that the Renminbi will not be subject to devaluation or revaluation or that shortages in the availability of foreign currency will not develop.

<u>Custody risks</u>: China A Shares traded on the Shanghai and Shenzhen Stock Exchanges are dealt and held in dematerialized form through the China Securities Depository and Clearing Corporation Limited ("CSDCC"). Securities purchased on behalf of a relevant Fund via the QFII/RQFII are required to be recorded by CSDCC as credited to a securities trading account maintained in the joint names of the QFII/RQFII holder and the relevant Fund. As a matter of PRC law, the QFII/RQFII holder should have no ownership interest in the securities and the relevant Fund should be ultimately and exclusively entitled to ownership of the securities. However, given that the QFII/RQFII holder belongs to a group of companies, there is a risk that creditors of the group may incorrectly assume that the relevant Fund's assets belong to the group or to the QFII/RQFII holder and such creditors may seek to gain control of such Fund's assets to meet the liabilities of the QFII/RQFII holder or its group.

The evidence of title of exchange-traded securities in the PRC consists only of electronic bookentries in the depository and/or registry associated with the exchange. These arrangements of the depositories and registries are new and not fully tested in regard to their efficiency, accuracy and security.

In the event that there is an over-purchase of PRC securities by the relevant Fund, the CSDCC may require collateral from the Fund's securities trading account. It is possible that the PRC custodian(s) may also be required by law to select and provide CSDCC with PRC securities from the securities account as collateral for the over-purchase of a party other than the relevant Fund and investors should note that the relevant Fund's assets may be so provided to the CSDCC.

Investors should note that cash deposited in the cash account of a relevant Fund with the PRC custodian(s) will not be segregated but will be a debt owed from that custodian to the QFII/RQFII holder on behalf of the relevant Fund as a custodian. Such cash will be co-mingled with cash belonging to other clients of the PRC custodian(s). In the event of bankruptcy or liquidation of a PRC custodian, the relevant Fund will not have any proprietary rights to the cash deposited in such cash account, and such Fund will become an unsecured creditor, ranking pari passu with all other unsecured creditors of the PRC custodian(s). The relevant Fund may face difficulty and/or encounter delays in recovering such debt, or may not be able to recover it in full or at all, in which case such Fund will suffer losses.

PRC Brokers and Best Execution: The relevant Funds may have difficulty in consistently obtaining best execution for all transactions in China A Shares or other eligible securities and futures as a consequence of restrictions/limitations under applicable QFII/RQFII regulations or operational constraints. Each relevant Fund will use one or more PRC brokers appointed to execute transactions in the PRC markets for the account of such Fund. If a PRC broker offers the standards of execution which the QFII/RQFII holder reasonably believes to be amongst best practice in the PRC marketplace, the QFII/RQFII holder may determine that it should consistently execute transactions with that PRC broker (including where it is an affiliate) notwithstanding that such transactions may not be executed at the best price and such PRC brokers shall have no liability to account to the relevant Fund in respect of the difference between the price at which the relevant transactions have been executed and any other price that may have been available in the market at that relevant time. There can be no guarantee that the execution of transactions will be at the best price available or that best execution of all transactions can be achieved.

<u>Disclosure of Interests and Short Swing Profit Rule</u>: Under the PRC disclosure of interests requirements, the Company or the relevant Funds may be deemed to be acting in concert with other investors (for example, funds managed within FSIM UK's or the Investment Manager's group) and may be subject to the risk that the Company or the relevant Funds' holdings may have to be reported in aggregate with the holdings of such other funds should the aggregate holding trigger the reporting threshold under the PRC law, currently being 5% of the total issued shares with voting rights of the relevant PRC listed company. Within three days of such event, the QFII/RQFII holder is required to report to the CSRC and the relevant securities exchange, notify the relevant PRC listed company and make a public announcement. The Company or the relevant Funds shall not purchase or sell the shares of the relevant PRC listed company within such period, unless otherwise stipulated by the CSRC.

In addition, in the event the aggregate holding of the first 5% further increases or decreases by 1%, the QFII/RQFII holder is required to further notify the relevant PRC listed company and make a public announcement on the day following the occurrence of such event; and in the event the aggregate holding of the first 5% further increases or decreases by 5%, the QFII/RQFII holder is required to report to the CSRC and the relevant securities exchange, notify the relevant PRC listed company and make a public announcement within three days upon the occurrence such event, and the Company or the relevant Funds shall not purchase or sell the shares of the relevant PRC listed company from the day when the event occurs to the end of three days after the public announcement is made, unless otherwise stipulated by the CSRC.

The above obligations may expose the relevant Funds' holdings to the public which may have an adverse impact on the Funds.

In addition, subject to the interpretation of PRC courts and PRC regulators, the operation of the PRC short swing profit rule may be applicable to the relevant Fund's investments with the result that where the holdings of the relevant Fund (possibly in aggregate with the holdings of other investors deemed as persons acting in concert with the Fund) reach 5% or more of the total shares in issue of a PRC listed company, the relevant Fund may not profit from selling shares or other securities with equity features (such as depositary receipts) of that company within six months of acquiring the same, or buying such shares or securities with equity features back within six months of selling the same.

<u>Investment Restrictions</u>: There are limits on the total number of China A Shares held by all foreign investors in one PRC listed company or a NEEQ-admitted company and so the capacity of a relevant Fund to make investments in China A Shares will be affected by the activities of all other foreign investors investing through QFII/RQFII or Stock Connects.

In particular, each relevant Fund, by obtaining exposure to the PRC securities markets via QFII/RQFII, is subject to the following restrictions:

- (a) the shareholding of a single foreign investor (such as the relevant QFII/RQFII holder on behalf of the relevant Fund), who invests via QFII/RQFII and/or Stock Connect in a single listed company, cannot exceed 10% of the total shares in such company;
- (b) the aggregate shareholding of China A Shares by all foreign investors, who invest via QFII/RQFII and/or Stock Connect in a single listed company, cannot exceed 30% of the total shares in such company.

PRC Taxation Risk: In November 2014, the Chinese authorities released a statement confirming that foreign investors will not be subject to corporate income tax in the PRC on capital gains derived from the trading of shares and other equity interest investments through the QFII licence or RQFII licence on or after 17 November 2014. This is on the basis that the QFII/RQFII holder is without an establishment or place in the PRC or having an establishment or place in the PRC but the income so derived in the PRC is not effectively connected with such establishment or place. This is a temporary exemption with no indication of an expiry date therefore there can be no certainty that the China A Shares or other eligible securities will not attract a liability to tax in the future. This tax may be levied on any capital gain that such China A Shares or other eligible securities have or on any other aspect of such China A Shares or other eligible securities. There can be no certainty of the level of tax which will apply or the period in respect of which it will be levied. The QFII/RQFII holder may retain an amount from the performance of such China A Shares or other eligible securities to be able to satisfy any such liability in the event that a tax liability arises, however any level of provision (or no provision) may be inadequate to meet the PRC tax liabilities that may arise.

Based on professional and independent tax advice, the relevant Fund does not currently make any tax provision to cover any potential capital gains tax liability.

There are risks and uncertainties associated with the current PRC tax laws, regulations and practice in respect of capital gains realised via QFII/RQFII on the relevant Fund's investments in the PRC (which are subject to change and may have retrospective effect). Any increased tax liabilities on the relevant Fund may adversely affect the relevant Fund's value.

Investors should seek their own tax advice on their tax position with regard to their investment in the relevant Fund, including the possible implications of capital gain tax in the PRC.

Risks Specific to Indirect Investment in China A Shares via an Other Scheme

The above restrictions imposed on QFII/RQFII holders by the PRC government may have an adverse effect on an Other Scheme's liquidity and performance. Accordingly, the Company, the relevant Fund or the Other Scheme itself may not be able to sell or decrease exposure to China A Shares or other eligible securities and futures in which the Other Scheme has invested even in the event that it wishes to do so.

Conflicts of Interest

Due to the investment restrictions under prevailing PRC rules (such as foreign shareholding limits), there may be conflicting interests in terms of the investments of relevant Funds of the Company, Other Scheme and any other clients of FSIM UK, the Investment Manager and any other affiliate. However, in accordance with its conflicts of interest policy, FSIM UK, the Investment Manager and any other affiliate will endeavour to act in the best interests of the Company so far as practicable,

having regard to its obligations to other clients in the event that any such conflict arises.

Y. Risks specific to Investment in eligible China A Shares via the Stock Connects

Applicable to the First Sentier Multi-Asset Growth and Income Fund, the FSSA All China Fund, the FSSA Asian Equity Plus Fund, the FSSA Asian Growth Fund, the FSSA Asia Focus Fund, the FSSA Asia Opportunities Fund, the FSSA Asia Pacific All Cap Fund, the FSSA China A Shares Fund, the FSSA China Focus Fund, the FSSA China Growth Fund, the FSSA Global Emerging Markets Focus Fund, the FSSA Greater China Growth Fund, the FSSA Hong Kong Growth Fund, the FSSA ASEAN All Cap Fund, the Stewart Investors Asia Pacific and Japan Sustainability Fund, the Stewart Investors Asia Pacific Sustainability Fund, the Stewart Investors Asia Pacific Sustainability Fund, the Stewart Investors Global Emerging Markets Leaders Fund, the Stewart Investors Global Emerging Markets Sustainability Fund, the Stewart Investors Worldwide Equity Fund, the Stewart Investors Worldwide Leaders Sustainability Fund and the Stewart Investors Worldwide Sustainability Fund.

General Overview

The Shanghai-Hong Kong Stock Connect is a securities trading and clearing links program developed by the Hong Kong Exchanges and Clearing Limited ("HKEx"), the Shanghai Stock Exchange ("SSE") and the China Securities Depositary and Clearing Corporation Limited ("ChinaClear") and the Shenzhen-Hong Kong Stock Connect is a securities trading and clearing links program developed by the HKEx, the Shenzhen Stock Exchange ("SZSE") and ChinaClear. The aim of the Shanghai-Hong Kong Stock Connect and the Shenzhen-Hong Kong Stock Connect (the "Stock Connects") is to achieve mutual stock market access between the PRC and Hong Kong.

The Shanghai-Hong Kong Stock Connect comprises a Northbound Shanghai Trading Link and a Southbound Hong Kong Trading Link. Under the Northbound Shanghai Trading Link, Hong Kong and overseas investors (including the relevant Funds), through their Hong Kong brokers, subcustodians and a securities trading service company established by the Stock Exchange of Hong Kong ("SEHK"), may be able to trade eligible China A Shares listed on the SSE ("SSE securities") by routing orders to SSE. Under the Southbound Hong Kong Trading Link under Shanghai-Hong Kong Stock Connect, investors in the PRC will be able to trade certain stocks listed on the SEHK.

The Shanghai-Hong Kong Stock Connect commenced trading on 17 November 2014 under a joint announcement issued by the Securities and Futures Commission of Hong Kong ("SFC") and the CSRC on 10 November 2014.

The Shenzhen-Hong Kong Stock Connect comprises a Northbound Shenzhen Trading Link and a Southbound Hong Kong Trading Link. Under the Northbound Shenzhen Trading Link, Hong Kong and overseas investors (including the relevant Funds), through their Hong Kong brokers, subcustodians and a securities trading service company established by SEHK, may be able to trade eligible China A Shares listed on the SZSE ("SZSE securities") by routing orders to SZSE. Under the Southbound Hong Kong Trading Link under Shenzhen-Hong Kong Stock Connect, investors in the PRC will be able to trade certain stocks listed on the SEHK.

The Shenzhen-Hong Kong Stock Connect commenced trading on 5 December 2016 under a joint announcement issued by the SFC and the CSRC on 25 November 2016.

Eligible Securities

(i) The Shanghai-Hong Kong Stock Connect

Under the Shanghai-Hong Kong Stock Connect, the relevant Funds, through the Hong Kong brokers may trade SSE securities. These include all the constituent stocks from time to time of the

SSE 180 Index and SSE 380 Index, and all the SSE-listed China A shares that are not included as constituent stocks of the relevant indices but which have corresponding H Shares listed on SEHK, except the following:

- SSE-listed shares which are not traded in RMB: and
- SSE-listed shares which are included in the "risk alert board" or under a delisting arrangement.

It is expected that the list of eligible securities will be subject to review and may change.

(i) The Shenzhen-Hong Kong Stock Connect

Under the Shenzhen-Hong Kong Stock Connect, the relevant Funds, through the Hong Kong brokers may trade SZSE securities. These include any constituent stock of the SZSE Component Index and SZSE Small/Mid Cap Innovation Index which has a market capitalisation of RMB6 billion or above and all the SZSE-listed China A Shares which have corresponding H Shares listed on SEHK, except the following:

- SZSE-listed shares which are not traded in RMB; and.
- SZSE-listed shares which are included in the "risk alert board" or under a delisting arrangement.

At the initial stage of the Northbound Shenzhen Trading Link, investors eligible to trade shares that are listed on the ChiNext Board of SZSE under the Northbound Shenzhen Trading Link will be limited to institutional professional investors (and the relevant Funds will qualify as such) as defined in the relevant Hong Kong rules and regulations.

It is expected that the list of eligible securities will be subject to review and may change.

Trading Quota

The trading is subject to rules and regulations issued from time to time. Trading under the Stock Connects will be subject to a daily quota ("Daily Quota"). The Northbound Shanghai Trading Link and the Southbound Hong Kong Trading Link under the Shanghai-Hong Kong Stock Connect and the Northbound Shenzhen Trading Link and the Southbound Hong Kong Trading Link under the Shenzhen-Hong Kong Stock Connect, will be subject to a separate set of Daily Quota respectively. The Daily Quota limits the maximum net buy value of cross-boundary trades under the Stock Connects each day.

SEHK will monitor the Daily Quota and publish the remaining balance of the Northbound Daily Quota regularly on the HKEx's website.

Settlement and Custody

The Hong Kong Securities Clearing Company Limited ("HKSCC"), a wholly-owned subsidiary of HKEx, and ChinaClear will be responsible for the clearing, settlement and the provision of depositary, nominee and other related services of the trades executed by their respective market participants and investors. The SSE securities and SZSE securities traded through the Stock Connects are issued in uncertificated form and investors will not hold any physical certificates in relation to these securities. Hong Kong and overseas investors who have acquired SSE securities or SZSE securities through Northbound trading should maintain the SSE securities or SZSE securities with their brokers' or custodians' stock accounts with CCASS (the Central Clearing and Settlement System operated by HKSCC for the clearing securities listed or traded on SEHK).

Corporate Actions and Shareholders' Meetings

Although HKSCC does not claim proprietary interests in the SSE securities and SZSE securities held in its omnibus stock account in ChinaClear, ChinaClear as the share registrar for SSE and SZSE listed companies will still treat HKSCC as one of the shareholders when it handles corporate actions in respect of such SSE securities and SZSE securities.

HKSCC will monitor the corporate actions affecting SSE securities and SZSE securities and keep the relevant brokers or custodians participating in CCASS ("CCASS participants") informed of all such corporate actions that require CCASS participants to take steps in order to participate in them.

Companies listed on the SSE or SZSE usually announce information regarding their annual general meetings / extraordinary general meetings about two to three weeks before the meeting date. A poll is called on all resolutions for all votes. HKSCC will advise CCASS participants of all general meeting details such as meeting date, time, venue and the number of resolutions.

A failure or delay by HKSCC in the performance of its obligations may result in a failure of settlement, or the loss, of SSE securities and/or SZSE securities and/or monies in connection with them and the relevant Funds may suffer losses as a result.

Trading Fees

Under the Stock Connects, Hong Kong and overseas investors (including the relevant Funds) will be subject to the fees and levies imposed by SSE, SZSE, ChinaClear, HKSCC or the relevant Mainland Chinese authority when they trade and settle SSE securities and SZSE securities. Further information about the trading fees and levies is available online at the website: http://www.hkex.com.hk/eng/market/sec_tradinfra/chinaconnect/chinaconnect.htm

Safekeeping by the Depositary under UCITS requirements

In accordance with the UCITS requirements and the conditions imposed by the Central Bank, the Depositary shall provide for the safekeeping of the Fund's assets in the PRC through its Global Custody Network. Such safekeeping requires the Depositary to retain control over the SSE securities and SZSE securities at all times.

Specific Risks Applicable to investing via the Stock Connects

In addition to the risk factors "B. Emerging Markets Risks" and "D. China Market Risk" the following additional risks apply:-

• Quota Limitations

The Stock Connects are subject to quota limitations, as detailed above. In particular, the Stock Connects are subject to a Daily Quota which does not relate to the relevant Funds and can only be utilised on a first-come-first-serve basis. Once the remaining balance of the Northbound Daily Quota drops to zero or is exceeded during the opening call auction session, new buy orders will be rejected (although investors will be permitted to sell their cross-boundary securities regardless of the quota balance). Therefore, quota limitations may restrict the relevant Fund's ability to invest in SSE securities and SZSE securities through the Stock Connects on a timely basis, and the relevant Fund may not be able to effectively pursue its investment strategy.

Taxation Risk

Pursuant to the Notice about the tax policies related to the Shanghai-Hong Kong Stock Connect (Caishui [2014] No. 81) (Notice No. 81) and the Notice about the tax policies related to the Shenzhen-Hong Kong Stock Connect (Caishui [2016] No. 127) (Notice No.

127) promulgated by the Ministry of Finance of the People's Republic of China, the State Taxation Administration of the People's Republic of China and the CSRC on 14 November 2014 and 5 November 2016 respectively, corporate income tax (CIT) is temporarily exempted on capital gains derived by Hong Kong and overseas investors (including the relevant Funds) on the trading of China A Shares through the Stock Connects. For both Stock Connects, during the business tax to value-added tax transformation pilot programme, value-added tax shall be exempt on the income earned by Hong Kong and overseas investors (including the relevant Funds) from the trading of SSE securities and SZSE securities.

Based on Notice No. 81 and Notice No. 127, and having consulted professional and independent tax advisers, no provision for gross realised or unrealised capital gains derived from trading of China A Shares via the Stock Connects is made by the Company on behalf of the relevant Funds.

The duration of the period of temporary exemption has not been stated and is subject to termination by the PRC tax authorities with or without notice and worst case, retrospectively. In addition, the PRC tax authorities may implement other tax rules with retrospective effect which may adversely affect the relevant Funds. If the temporary exemption is withdrawn a foreign investor would be subject to PRC taxation in respect of gains on China A Shares and the resultant tax liability would be payable by the relevant Funds, and thus borne by its investors. However, this liability may be mitigated under the terms of an applicable tax treaty, and if so, any such benefits will be passed to investors.

Legal / Beneficial Ownership

The SSE securities and SZSE securities in respect of the relevant Funds will be held by the Depositary/sub-custodian in accounts in the Hong Kong Central Clearing and Settlement System maintained by the HKSCC as central securities depositary in Hong Kong. HKSCC in turn holds the SSE securities and SZSE securities, as the nominee holder, through an omnibus securities account in its name registered with ChinaClear, HKSCC is only a nominee holder and relevant Funds remain the beneficial owner of the SSE securities and SZSE securities. The relevant Fund's title or interests in, and entitlements to SSE securities and SZSE securities (whether legal, equitable or otherwise) will therefore be subject to applicable requirements, including laws relating to any disclosure of interest requirement or foreign shareholding restriction. CCASS Rule 824 confirms that all proprietary interests in respect of China A Shares held by HKSCC as nominee holder belong to CCASS participants or their clients (as the case may be). Also as set out in CCASS Rule 824, HKSCC is prepared to provide assistance to the beneficial owners of China A Shares, where necessary, to provide certification to ChinaClear for the purpose of providing evidential proof of the CCASS participant's or its client's holding in China A Shares; and to assist the CCASS participant or its client bringing the legal action in the PRC in the manner as may be required under PRC law. after having regard to its statutory duties and subject to such conditions as HKSCC may reasonably require (including payment of fees and costs upfront and indemnities to the satisfaction of HKSCC).

Although the relevant CSRC regulations and ChinaClear rules generally provide for the concept of a nominee holder and recognise the Hong Kong and overseas investors (including the relevant Fund) as the ultimate owners who would be recognised under the laws and regulations of the PRC as having beneficial ownership in the China A Shares traded via the Stock Connects, how an investor such as the relevant Fund, as the beneficial owner of the China A Shares, under the Stock Connects structure, exercises and enforces its rights over the China A Shares in the PRC courts are to be tested.

Clearing and Settlement Risk

HKSCC and ChinaClear have established clearing links and each has become a participant of each other to facilitate clearing and settlement of cross-boundary trades. For cross-boundary trades initiated in a market, the clearing house of that market will on the one hand clear and settle with its own clearing participants, and on the other hand undertake to fulfil the clearing and settlement obligations of its clearing participants with the counterparty clearing house. As the national central counterparty of the PRC's securities market, ChinaClear operates a comprehensive network of clearing, settlement and stock holding infrastructure. ChinaClear has established a risk management framework and measures that are approved and supervised by the CSRC. The chances of ChinaClear default are considered to be remote. In the remote event of a ChinaClear default, HKSCC's liabilities in Northbound trades under its market contracts with clearing participants will be limited to assisting clearing participants in pursuing their claims against ChinaClear, but it is not obliged to do so. HKSCC will in good faith, seek recovery of the outstanding stocks and monies from ChinaClear through available legal channels or through ChinaClear's liquidation process, if available. In the event of a ChinaClear default, the relevant Fund may suffer delay in the recovery process or may not fully recover its losses from ChinaClear.

Suspension Risk

Each of the SEHK, SSE and SZSE reserves the right to suspend trading of SSE securities and SZSE securities purchased on the Stock Connects if necessary for ensuring an orderly and fair market and that risks are managed prudently. Consent from the relevant regulator would be sought before a suspension of Northbound trading is triggered. Where a suspension in the Northbound trading through the Stock Connects is effected, the relevant Fund's ability to access the PRC market through Stock Connects will be adversely affected.

Differences in Trading Day

The Stock Connects will only operate on days when the Shanghai or Shenzhen and Hong Kong markets are open for trading and when banks in both sets of markets are open on the corresponding settlement days. Therefore, it is possible that there are occasions when it is a normal trading day for the SSE or SZSE market but the relevant Funds cannot carry out any SSE securities or SZSE securities trading via the Stock Connects. The relevant Funds may be subject to a risk of price fluctuations in SSE securities and SZSE securities during any time when the Stock Connects are not trading.

Restrictions on Selling Imposed by Front-end Monitoring

PRC regulations require that before an investor sells any share, there should be sufficient shares in the account otherwise the SSE or SZSE will reject the sell order concerned. SEHK will carry out pre-trade checking on SSE securities and SZSE securities sell orders of its participants (i.e. the stock brokers) to ensure there is no over-selling. If a Fund intends to sell certain SSE securities and SZSE securities it holds, it must ensure the availability of those securities is confirmed by its broker(s) before the market opens on the day of selling ("**trading day**"). If it fails to meet this deadline, it will not be able to sell those shares on the trading day. Because of this requirement, the relevant Fund may not be able to dispose of its holdings of SSE securities and SZSE securities in a timely manner.

Operational Risk

The Stock Connects are premised on the functioning of the operational systems of the relevant market participants. Market participants are permitted to participate in this program subject to meeting certain information technology capability, risk management

and other requirements as may be specified by the relevant exchange and/or the relevant clearing house.

The securities regimes and legal systems of the two markets differ significantly and market participants may need to address issues arising from the differences on an ongoing basis. There is no assurance that the systems of the SEHK and market participants will function properly or will continue to be adapted to changes and developments in both markets. In the event that the relevant systems fail to function properly, trading in both markets through the program could be disrupted. A relevant Fund's ability to access the PRC market (and hence to pursue its investment strategy) may be adversely affected.

Regulatory Risk

The current regulations relating to the Stock Connects are untested and there is no certainty as to how they will be applied. Using the Stock Connects as a means of investment will result in trades being subject to additional restrictions to those usually traded directly on exchange, which may result in investments being subject to greater or more frequent rises and falls in value and the investments may be harder to liquidate. In addition, the current regulations are subject to change which may have potential retrospective effects and there can be no assurance that the Stock Connects will not be abolished. New regulations may be issued from time to time by the regulators / stock exchanges in the PRC and Hong Kong in connection with operations, legal enforcement and cross-border trades under the Stock Connects. The relevant Funds may be adversely affected as a result of such changes.

Recalling of Eligible Stocks

When a stock is recalled from the scope of eligible stocks for trading via the Stock Connects, the stock can only be sold but is restricted from being bought. This may affect the investment portfolio or strategies of the relevant Funds, for example, if the Investment Manager or Sub-Investment Manager wishes to purchase a stock which is recalled from the scope of eligible stocks.

No Protection by the China Securities Investor Protection Fund

Investment in SSE securities and SZSE securities via the Stock Connects is conducted through securities brokers in Hong Kong. Since the relevant Funds' investments via the Northbound trading under the Stock Connects are through securities brokers in Hong Kong but not Mainland Chinese brokers, they are not protected by the China Securities Investor Protection Fund in Mainland China.

Z. Risks associated with Bond Connect

Applicable to the First Sentier Asia Strategic Bond Fund, the First Sentier Asian Quality Bond Fund, the First Sentier Emerging Markets Bond Fund, the First Sentier Global Bond Fund, the First Sentier Global Credit Income Fund, the First Sentier High Quality Bond Fund, the First Sentier Long Term Bond Fund and the First Sentier Multi-Asset Growth and Income Fund.

Overview

Bond Connect is an initiative launched in July 2017 for mutual bond market access between the PRC and Hong Kong, established by the CFETS, China Central Depository & Clearing Co., Ltd ("CCDC"), Shanghai Clearing House ("SHCH"), Hong Kong Exchanges and Clearing Limited and Central Moneymarkets Unit ("CMU").

The PBOC and the Hong Kong Monetary Authority ("HKMA") have approved programmes which establish Bond Connect, a mutual bond market access programme between mainland Chinese and Hong Kong financial infrastructure institutions. Bond Connect allows investors to trade electronically between the mainland Chinese and Hong Kong bond markets without many of the limits of existing schemes, such as quota restrictions and requirements to identify the ultimate investment amount, and to invest in China's Interbank Bond Market ("CIBM").

Currently, Bond Connect comprises a northbound trading link between CFETS, the operator of the CIBM trading system, and recognised offshore electronic trading access platforms, to facilitate investment by Hong Kong and overseas investors in eligible bonds traded on the CIBM (the "Northbound Trading Link" or "Northbound Trading"). A southbound trading link, facilitating investment in overseas bond markets by mainland Chinese investors is still under development but is intended to form part of Bond Connect once established.

Eligible Securities

Hong Kong and overseas investors will be able to conduct cash trading over the entire range of instruments traded on the CIBM, including products on both the secondary and primary markets.

Trading Day

Northbound investors are able to trade through Bond Connect on days upon which the CIBM is open to trade, regardless of whether they are a public holiday in Hong Kong.

Settlement and Custody

Settlement and custody of northbound bond trades under Bond Connect will be implemented under the link between the CMU) of the HKMA and Mainland China's two bond settlement systems, CCDC and SHCH. The CMU settles northbound trades and holds the CIBM bonds on behalf of members in nominee accounts with each of the CCDC and the SHCH. The CCDC and SHCH provide services to foreign investors, directly and indirectly, using Bond Connect.

Bonds purchased by Hong Kong and overseas investors are recorded in an omnibus nominee account at the CCDC and the SHCH in the name of the CMU. The CMU itself maintains the bonds in segregated sub-accounts of the relevant CMU members, who in turn may hold the bonds on their own account or on behalf of other investors or custodians. Accordingly, bonds purchased by Hong Kong and overseas purchasers through Bond Connect are held by the purchaser's global or local custodian in a segregated sub-account opened in their name at the CMU.

Currency

Hong Kong and overseas investors may trade through Bond Connect using offshore RMB (CNH) or by converting offshore currency into onshore RMB (CNY) under Bond Connect.

Where an investor uses offshore currency to invest through the Northbound Trading Link, it must open a segregated RMB capital account with a Hong Kong RMB clearing bank or an eligible offshore RMB business participating bank (each an "RMB Settlement Bank") to convert its foreign currency into CNY. Where bonds are purchased in CNY in this manner, the proceeds of the sale must be converted back into the foreign currency upon sale of the bonds and remittance of the proceeds out of Mainland China.

Investors using CNH to invest in bonds through Bond Connect do not need to appoint an RMB Settlement Bank, nor do they need to open a segregated RMB capital account.

Bond Connect Specific Risks

A Fund may invest through Bond Connect in eligible bonds traded on the CIBM, which subjects the Fund to risks including but not limited to:

Suspension Risks

It is contemplated that the mainland Chinese authorities will reserve the right to suspend northbound and/or southbound trading of Bond Connect if necessary for ensuring an orderly and fair market and that risks are managed prudently. The relevant PRC government authority may also impose "circuit breakers" and other measures to halt or suspend Northbound Trading. Where a suspension in the Northbound Trading through the Bond Connect is effected, the Funds' ability to access the PRC bond market will be adversely affected.

Differences in Trading Day

Northbound Trading through Bond Connect is able to be undertaken on days upon which the CIBM is open to trade, regardless of whether they are a public holiday in Hong Kong. Accordingly, it is possible that bonds traded through Bond Connect may be subject to fluctuation at times where a Fund is unable to buy or sell bonds, as its Hong Kong or globally-based intermediaries are not available to assist with trades. Accordingly, this may cause the Funds to be unable to realise gains, avoid losses or to benefit from an opportunity to invest in mainland Chinese bonds at an attractive price.

Operational Risk

Bond Connect provides a channel for investors from Hong Kong and overseas to access the PRC bond markets directly.

The "connectivity" in Bond Connect requires routing of orders across the border, requiring development of new trading platforms and operational systems. There is no assurance that these platforms and systems will function properly (in particular, under extreme market conditions) or will continue to be adapted to changes and developments in both markets. In the event that the relevant systems fail to function properly, trading through Bond Connect may be disrupted. A Fund's ability to trade through Bond Connect (and therefore pursue its investment strategy) may therefore be adversely affected.

Not Protected by Investor Compensation Fund

Investors should note that if a Fund engages in any Northbound Trading through the Bond Connect, the Fund will not be covered by Hong Kong's Investor Compensation Fund or the China Securities Investor Protection Fund and thus investors will not benefit from compensation under such schemes.

Currency Risk

CIBM Bonds (as defined below) under Northbound Trading will be traded and settled in RMB. If a Fund issues Share Classes denominated in a currency other than RMB, the Fund will be exposed to currency risk if the Fund invests in a RMB product due to the need for the conversion of the currency into RMB. The Fund will also incur currency conversion costs. Even if the price of the RMB asset remains the same when the Fund purchases it and when the Fund redeems / sells it, the Fund will still incur a loss when it converts the redemption / sale proceeds into local currency if RMB has depreciated. Also, as the Fund may either settle CIBM Bonds using CNH or by converting offshore currency into CNY, any divergence between CNH and CNY may adversely impact investors.

Regulatory risk

For a Fund's investment under Bond Connect, although there is no quota restriction, relevant information about the Fund's investments needs to be filed with Shanghai Head Office of PBOC and an updating filing may be required if there is any significant change to the filed information. It cannot be predicted whether Shanghai Head Office of PBOC will make any comments on or require any changes with respect to such information for the purpose of filing. If so required, the Fund will need to follow Shanghai Head Office of PBOC instructions and make the relevant changes accordingly, which, may not be in the best interests of the Fund and the Shareholders from a commercial perspective.

In addition, Bond Connect is novel in nature and will be subject to regulations promulgated by regulatory authorities and implementation rules made by regulators in the PRC and Hong Kong. Further, new regulations may be promulgated from time to time by the regulators in connection with operations and cross-border legal enforcement in connection with cross-border trades under Bond Connect.

It should be noted that the regulations are untested and there is no certainty as to how they will be applied. Moreover, the current regulations are subject to change. There can be no assurance that Bond Connect will not be abolished. Where a Fund invests in the PRC markets through Bond Connect, it may be adversely affected as a result of such changes. In addition, Bond Connect and its technology and risk management capability has only a short operating history. There is no assurance that the systems and controls of the Bond Connect programme will function as intended or whether they will be adequate.

Local Market Rules

Under Bond Connect, bond issuers and trading of bonds traded on the CIBM (the "CIBM Bonds") are subject to market rules in the PRC. Any changes in laws, regulations and policies of the China bond market or rules in relation to Bond Connect may affect prices and liquidity of the relevant CIBM Bonds. Among others, the relevant information disclosure requirements applicable to the investors of the CIBM bonds will apply to the Fund (to the extent that it invests in the CIBM Bonds).

Moreover, PBOC, together with SAFE, will exercise on-going supervision of a Fund's trading of CIBM Bonds and may take relevant administrative actions such as suspension of trading and mandatory exit against the Fund and/or the Investment Manager in the event of non-compliance with the local market rules.

Nominee Holding Structure and Ownership

CIBM Bonds which a Fund may invest in will be held by the CMU as the nominee holder, opening nominee account(s) with the CCDC and the SHCH respectively. While the distinct concepts of "nominee holder" and "beneficial owner" are generally recognised under the local regulations, the application of such rules is untested, and there is no assurance that PRC courts will recognise such rules, e.g. in liquidation proceedings of PRC companies or other legal proceedings.

In addition, CIBM Bonds are uncertificated and are held by CMU for its account holders. Physical deposit and withdrawal of CIBM Bonds are not available under the local regulations for the Funds.

Risk of CMU / CCDC / SHCH Default

A failure or delay by CMU, CCDC or SHCH in the performance of their respective obligations may result in a failure of settlement, or the loss, of CIBM Bonds and/or monies in connection with them and a Fund may suffer losses as a result. In the event that the nominee holder (i.e. CMU) becomes insolvent, such bonds may form part of the pool of assets of the nominee holder available for distribution to its creditors and the Fund, as a beneficial owner, may have no rights whatsoever in respect thereof.

Risk of Third Party Default

Under the prevailing applicable Bond Connect regulations, a Fund may participate in the Bond Connect through CEFTS, an onshore custody agent, CIBM settlement agent or other recognised third parties (as the case may be), who would be responsible for making the relevant filings and account opening with the relevant authorities. The relevant Fund is therefore subject to the risk of default or errors on the part of such agents.

Liquidity and Volatility

Market volatility and potential lack of liquidity due to low trading volume of certain debt securities in the CIBM may result in prices of certain debt securities traded on such market fluctuating significantly. Where a Fund invests in such markets it will be subject to liquidity and volatility risks. The bid and offer spreads of the prices of such securities may be large, and the relevant Fund may therefore incur significant trading and realisation costs and may even suffer losses when disposing of such investments.

Hedging Activities

Hedging activities under Bond Connect are subject to the local regulations and any prevailing market practice. There is no guarantee that a Fund will be able to carry out hedging transactions at terms which are satisfactory to the Investment Manager and to the best interest of the Fund. The Fund may also be required to unwind its hedge in unfavourable market conditions.

Settlement Risk

Although delivery-versus-payment (DVP) settlement (e.g. simultaneous delivery of security and payment) is the dominant settlement method adopted by CCDC and SHCH for all bond transactions in the CIBM, there is no assurance that settlement risks can be eliminated. In addition, DVP settlement practices in the PRC may differ from practices in developed markets. In particular, such settlement may not be instantaneous and be subject to a delay of a period of hours. Where the counterparty does not perform its obligations under a transaction or there is otherwise a failure due to CCDC or SHCH (as applicable), a Fund may sustain losses.

The above may not cover all risks related to Bond Connect and any above-mentioned laws, rules and regulations are subject to change and there is no assurance as to whether or how such changes or developments may restrict or affect a Fund's investments via Bond Connect.

Taxation Risk

Except for interest income from certain bonds (i.e. government bonds, local government bonds and railway bonds which are entitled to a 100% corporate income tax (CIT) exemption and 50% CIT exemption respectively in accordance with the Enterprise Income Tax Law, the Implementation Rules to the Enterprise Income Tax Law, a circular dated 6 February 2013 on the Circular on Exemption of Income Tax on interest income from Local Government Bonds. a circular dated 10 March 2016 on the Circular on Income Tax Policies on Interest Income from Railway Bonds under Caishui [2016] No. 30), and an announcement dated 16 April 2019 on the Announcement on Income Tax Policies on Interest Income from Railway Bonds under MOF and STA [2019] No. 57 interest income derived by non-resident institutional investors from other bonds traded through Bond Connect is PRC-sourced income and should be subject to PRC withholding income tax at a rate of 10% and value-added tax ("VAT") at a rate of 6%. On 22 November 2018, the Ministry of Finance and State Taxation Administration jointly issued Circular 108, the circular dated 7 November 2018 on the Taxation Policy of Corporate Income Tax and Value-Added Tax in relation to Bond Investments made by Offshore Institutions in Domestic Bond Market, to clarify that foreign institutional investors (including foreign institutional investors under Bond Connect), who do not have an establishment or place in the PRC and the income so derived in the PRC is not connected with such establishment or place, are temporarily exempt from PRC withholding income tax and VAT

with respect to bond interest income derived in the PRC bond market for the period from 7 November 2018 to 6 November 2021. Circular 108 is silent on the PRC withholding income tax and VAT treatment with respect to non-government bond interest derived prior to 7 November 2018, which is subject to clarification from the PRC tax authorities.

Capital gains derived by non-resident institutional investors (with no place or establishment or permanent establishment in the PRC) from the trading of bonds through the Bond Connect are technically non PRC-sourced income under the current CIT law and regulations, therefore, not subject to PRC CIT. While the PRC tax authorities are currently enforcing such non-taxable treatment in practice, there lacks clarity on such non-taxable treatment under the current CIT regulations.

According to Caishui [2016] No. 70 ("Circular 70"), the Supplementary Notice of the Ministry of Finance and the State Taxation Administration on VAT Policies for Interbank Dealings of Financial Institutions, gains derived by foreign institutions approved by PBOC from the investment in the interbank RMB markets (including currency market, bond market and derivative market) shall be exempt from VAT.

There is no guarantee that the temporary tax exemption or non-taxable treatment with respect to bonds traded via Bond Connect described above will continue to apply, will not be repealed and reimposed retrospective, or that no new tax regulations and practice in China specifically relating to such programs will not be promulgated in the future. Such uncertainties may operate to the advantage or disadvantage of Shareholders in a Fund and may result in an increase or decrease in Net Asset Value of the relevant Fund.

AA. Risk of Specific Investment Strategy

Applicable to the First Sentier Multi-Asset Growth and Income Fund.

The investment process of Multi-Asset Funds including the range of different asset classes permitted and the Investment Manager's ability to allocate between them at its discretion, top-down approaches to asset allocation and the risk/return profile, dynamic asset allocation strategy and adjustment of the exposure of the portfolio as a whole, each as further described in Appendix 1 may not achieve the desired results under all circumstances and market conditions.

BB. Risk relating to Dynamic Asset Allocation Strategy and other Investment Processes

Applicable to the First Sentier Multi-Asset Growth and Income Fund.

In common with other actively managed funds, the investments of Multi-Asset Funds are periodically rebalanced in accordance with their investment processes referred to in AA. above and therefore Multi-Asset Funds may incur greater transaction costs than a Fund with static asset allocation strategies.

CC. LIBOR Risk

Applicable to the First Sentier Asia Strategic Bond Fund, the First Sentier Asian Quality Bond Fund, the First Sentier Emerging Markets Bond Fund, the First Sentier Global Bond Fund, the First Sentier Global Credit Income Fund, the First Sentier High Quality Bond Fund, the First Sentier Long Term Bond Fund, the First Sentier US High Yield Bond Fund, the First Sentier US High Yield Quality Bond Fund, and the First Sentier Multi-Asset Growth and Income Fund.

The London Interbank Offered Rate (typically referred to as "LIBOR") is one of the most commonly used interest rate benchmarks in global financial markets. A major transition is currently underway across the financial industry to switch from LIBOR to alternative near Risk-Free-Rates ("RFRs"). The publication of LIBOR is expected to cease by the end of 2021.

Interest rate benchmarks, such as LIBOR, are used to determine the interest rate payable on a large number of loans, bonds, derivatives and many other financial contracts and investments, and certain funds use LIBOR as a benchmark in their investment objectives, performance fee calculations, asset allocation models and comparators. The LIBOR rate is also relied on by financial firms from an operational perspective, including in valuation curves, stress testing, pricing and asset allocation models.

There are a large number of potential risks arising from LIBOR transition. Existing LIBOR-referencing positions within a Fund may become illiquid as the end-2021 deadline gets closer and their functioning and value may be impacted. It may also not be possible to transition certain assets from LIBOR to the new RFRs, which is particularly the case for assets issued to multiple investors (for example bonds paying a LIBOR-based return). Where a Fund is just one investor among many in a financial asset, the Fund is unlikely to be able to control the timing of transition. Delays in obtaining investor, bank, broker or other counterparty consents, or regulatory approvals, may also delay transition. If an asset for whatever reason continues to reference LIBOR when the rate ceases to be published, that asset will no longer function as originally intended, its price may be negatively affected and it may become hard to value.

Transitioning existing assets away from LIBOR to RFRs, however, may lead to a Fund paying more or receiving less on that asset than if it had remained a LIBOR-referencing asset. Adjustments to the RFRs to reflect their historic difference to LIBOR are relatively untested and it is not yet clear how closely the adjusted RFR will perform against the equivalent LIBOR rate. Some of the RFRs are also relatively recent benchmarks when compared with LIBOR and how these rates will perform in stressed market conditions or over a significant period is not well established.

Solutions for transition across different asset classes and currencies are not necessarily aligned and are developing at different rates. There is a risk of a timing mismatch between the remediation (if possible) of an underlying asset and its associated risk-reducing trade (known as a hedge), if one is remediated before the other. Likewise, if remediation results in a different legal, commercial, tax, accounting or other economic outcome, there is a risk of detriment to a Fund.

Operational systems and administrative procedures will need to be updated to accommodate the RFRs, including from a valuation, pricing and risk management perspective. There is a risk that the timing for these updates, some of which may involve third party systems or software, will not take place sufficiently quickly to meet project milestones and expectations.

For new investments, including where an existing LIBOR-asset is sold and replaced with an RFR-referencing asset, the market in the relevant RFR-referencing asset may lack liquidity and/or price transparency, particularly compared with historical LIBOR volumes. If a large number of LIBOR-referencing assets are remediated at once there is a risk that transaction reporting systems will become overwhelmed. There is also a risk that transitioning away from LIBOR may in certain instances trigger other regulatory obligations such as clearing or margining. Several of the RFRs are relatively new benchmark interest rates and so historic long-term data on how they will perform is not available. Consequently, the performance of certain RFRs in stressed market conditions is unclear.

Other IBOR benchmarks are also affected by global benchmark reforms, including TIBOR, HIBOR, EONIA, CDOR and BBSW. The timings for transition from such rates varies but the broad risks set out in this section apply generally to other affected IBOR rates.

DD. Risks associated with the Sustainability Investment Strategy

Applicable to the Stewart Investors Asia Pacific Leaders Sustainability Fund, the Stewart Investors Asia Pacific Sustainability Fund, the Stewart Investors European Sustainability Fund, the Stewart Investors Global Emerging Markets Leaders Sustainability Fund, the Stewart Investors Global Emerging Markets Sustainability Fund, the Stewart Investors Worldwide Leaders Sustainability Fund, the Stewart Investors Worldwide Sustainability Fund, the Stewart In

Investors Asia Pacific and Japan Sustainability Fund, the Stewart Investors Indian Subcontinent Sustainability Fund and the First Sentier Repsonsible Listed Infrastructure Fund.

The relevant Funds are subject to the following risks as a result of the sustainability investment strategy of the Funds:

Subjective judgment in investment selection

In pursuing the sustainable investment objective of the relevant Funds, the Investment Manager integrates certain sustainability criteria into the relevant Funds' investment selection process. Such assessment by the Investment Manager is subjective in nature and therefore it is possible that the Investment Manager may not apply the relevant sustainable investment criteria correctly which may lead to the relevant Funds foregoing investment opportunities or investing in securities which do not meet the relevant sustainability criteria.

Reliance on third party sources

When assessing the sustainable investment based on the relevant Funds' sustainability criteria, the Investment Manager is dependent upon information and data from investee companies and/or third party data providers. Such information or data may be incomplete, inaccurate, inconsistent or unavailable in a timely manner. As a result, there is a risk of incorrectly assessing a security or issuer or there is a risk that the relevant Funds could have exposure to issuers who do not meet the relevant sustainability criteria.

Lack of global standardisation regarding what activities qualify as sustainable

The lack of a global standardised system regarding what activities qualify as sustainable may affect the Investment Manager's ability to measure and assess the sustainability outcomes of a potential investment.

Concentration in investments with sustainability focus

The relevant Funds focus on sustainable investments which may reduce risk diversifications. Consequently, the relevant Funds may be particularly dependent on the development of these investments. As such, the relevant Funds may be more susceptible to fluctuations in value resulting from the impact of adverse conditions on these investments. This may have an adverse impact on the performance of the relevant Funds and consequently adversely affect an investor's investment in the relevant Funds.

TAXATION

The following is a general summary of the main Irish tax considerations applicable to the Company and certain investors in the Company who are the beneficial owners of Shares in the Company. It does not purport to deal with all of the tax consequences applicable to the Company or to all categories of investors, some of whom may be subject to special rules. For instance, it does not address the tax position of Shareholders whose acquisition of Shares in the Company would be regarded as a shareholding in a Personal Portfolio Investment Undertaking (PPIU). Accordingly, its applicability will depend on the particular circumstances of each Shareholder. It does not constitute tax advice and Shareholders and potential investors are advised to consult their professional advisors concerning possible taxation or other consequences of purchasing, holding, selling, converting or otherwise disposing of the Shares under the laws of their country of incorporation, establishment, citizenship, residence or domicile, and in the light of their particular circumstances.

The following statements on taxation are based on advice received by the Directors regarding the law and practice in force in Ireland at the date of this document. Legislative, administrative or judicial changes may modify the tax consequences described below and as is the case with any investment, there can be no guarantee that the tax position or proposed tax position prevailing at the time an investment is made will endure indefinitely.

Taxation of the Company

The Directors have been advised that, under current Irish law and practice, the Company qualifies as an investment undertaking for the purposes of Section 739B of the Taxes Consolidation Act, 1997, as amended ("**TCA**") so long as the Company is resident in Ireland. Accordingly, it is generally not chargeable to Irish tax on its income and gains. *Chargeable Event*

However, Irish tax can arise on the happening of a "chargeable event" in the Company. A chargeable event includes any payments of distributions to Shareholders, any encashment, repurchase, redemption, cancellation or transfer of Shares and any deemed disposal of Shares as described below for Irish tax purposes arising as a result of holding Shares in the Company for a period of eight years or more. Where a chargeable event occurs, the Company is required to account for the Irish tax thereon.

No Irish tax will arise in respect of a chargeable event where:

- (a) the Shareholder is neither resident nor ordinarily resident in Ireland ("Non-Irish Resident") and it (or an intermediary acting on its behalf) has made the necessary declaration to that effect and the Company is not in possession of any information which would reasonably suggest that the information contained in the declaration is not, or is no longer, materially correct; or
- (b) the Shareholder is Non-Irish Resident and has confirmed that to the Company and the Company is in possession of written notice of approval from the Revenue Commissioners to the effect that the requirement to provide the necessary declaration of non-residence has been complied with in respect of the Shareholder and the approval has not been withdrawn; or
- (c) the Shareholder is an Exempt Irish Resident as defined below.

A reference to "**intermediary**" means an intermediary within the meaning of Section 739B(1) of the TCA, being a person who (a) carries on a business which consists of, or includes, the receipt of payments from an investment undertaking on behalf of other persons; or (b) holds units in an investment undertaking on behalf of other persons.

In the absence of a signed and completed declaration or written notice of approval from the Revenue Commissioners, as applicable, being in the possession of the Administrator at the relevant time there is a presumption that the Shareholder is resident or ordinarily resident in Ireland ("Irish Resident") or is not an Exempt Irish Resident and a charge to tax arises.

A chargeable event does not include:

any transactions (which might otherwise be a chargeable event) in relation to Shares held in a recognised clearing system as designated by order of the Revenue Commissioners of Ireland: or

a transfer of Shares between spouses / civil partners and any transfer of Shares between spouses / civil partners or former spouses / civil partners on the occasion of judicial separation, decree of dissolution and/or divorce, as appropriate; or

an exchange by a Shareholder, effected by way of arm's length bargain where no payment is made to the Shareholder, of Shares in the Company for other Shares in the Company; or

an exchange of Shares arising on a qualifying amalgamation or reconstruction (within the meaning of Section 739H of the TCA) of the Company with another investment undertaking.

If the Company becomes liable to account for tax on a chargeable event, the Company shall be entitled to deduct from the payment arising on that chargeable event an amount equal to the appropriate tax and/or, where applicable, to repurchase and cancel such number of Shares held by the Shareholder as is required to meet the amount of tax. The relevant Shareholder shall indemnify and keep the Company indemnified against loss arising to the Company by reason of the Company becoming liable to account for tax on the happening of a chargeable event.

Deemed Disposals

The Company may elect not to account for Irish tax in respect of deemed disposals in certain circumstances. Where the total value of Shares in a Fund held by Shareholders who are Irish Resident and, who are not Exempt Irish Residents as defined below, is 10% or more of the Net Asset Value of the Fund, the Company will be liable to account for the tax arising on a deemed disposal in respect of Shares in that Fund as set out below. However, where the total value of Shares in the Fund held by such Shareholders is less than 10% of the Net Asset Value of the Fund, the Company may, and it is expected that the Company will, elect not to account for tax on the deemed disposal. In this instance, the Company will notify relevant Shareholders that it has made such an election and those Shareholders will be obliged to account for the tax arising under the self-assessment system themselves. Further details of this are set out below under the heading "Taxation of Irish Resident Shareholders".

Irish Courts Service

Where Shares are held by the Irish Courts Service the Company is not required to account for Irish tax on a chargeable event in respect of those Shares. Rather, where money under the control or subject to the order of any Court is applied to acquire Shares in the Company, the Courts Service assumes, in respect of the Shares acquired, the responsibilities of the Company to, *inter alia*, account for tax in respect of chargeable events and file returns.

Exempt Irish Resident Shareholders

The Company will not be required to deduct tax in respect of the following categories of Irish Resident Shareholders, provided the Company has in its possession the necessary declarations from those persons (or an intermediary acting on their behalf) and the Company is not in

possession of any information which would reasonably suggest that the information contained in the declarations is not, or is no longer, materially correct. A Shareholder who comes within any of the categories listed below and who (directly or through an intermediary) has provided the necessary declaration to the Company is referred to herein as an "**Exempt Irish Resident**":

- (a) a pension scheme which is an exempt approved scheme within the meaning of Section 774 of the TCA, or a retirement annuity contract or a trust scheme to which Section 784 or Section 785 of the TCA, applies;
- (b) a company carrying on life business within the meaning of Section 706 of the TCA;
- (c) an investment undertaking within the meaning of Section 739B(1) of the TCA or an investment limited partnership within the meaning of Section 739J of the TCA;
- (d) a special investment scheme within the meaning of Section 737 of the TCA;
- (e) a charity being a person referred to in Section 739D(6)(f)(i) of the TCA;
- (f) a qualifying management company within the meaning of Section 739B(1) of the TCA;
- (g) a unit trust to which Section 731(5)(a) of the TCA applies;
- (h) a person who is entitled to exemption from income tax and capital gains tax under Section 784A(2) of the TCA where the Shares held are assets of an approved retirement fund or an approved minimum retirement fund;
- (i) a person who is entitled to exemption from income tax and capital gains tax by virtue of Section 787I of the TCA, and the Shares are assets of a PRSA;
- (j) a credit union within the meaning of Section 2 of the Credit Union Act, 1997;
- (k) the National Pensions Reserve Fund Commission; National Treasury Management Agency or a Fund investment vehicle (within the meaning of section 37 of the National Treasury Management Agency (Amendment) Act 2014) of which the Minister for Finance of Ireland is the sole beneficial owner or Ireland acting through the National Treasury Management Agency;
- (I) a company within the charge to corporation tax in accordance with Section 110(2) of the TCA (securitisation companies):
- (m) in certain circumstances, a company within the charge to corporation tax in respect of payments made to it by the Company; or
- (n) any other person who is resident or ordinarily resident in Ireland who may be permitted to own Shares under taxation legislation or by written practice or concession of the Revenue Commissioners without giving rise to a charge to tax in the Company or jeopardising the tax exemptions associated with the Company.

There is no provision for any refund of tax to Shareholders who are Exempt Irish Residents where tax has been deducted in the absence of the necessary declaration. A refund of tax may only be made to corporate Shareholders who are within the charge to Irish corporation tax.

Taxation of Non-Irish Resident Shareholders

Non-Irish Resident Shareholders who (directly or through an intermediary) have made the necessary declaration of non-residence in Ireland, where required, are not liable to Irish tax on the income or gains arising to them from their investment in the Company and no tax will be deducted

on distributions from the Company or payments by the Company in respect of an encashment, repurchase, redemption, cancellation or other disposal of their investment. Such Shareholders are generally not liable to Irish tax in respect of income or gains made from holding or disposing of Shares except where the Shares are attributable to an Irish branch or agency of such Shareholder.

Unless the Company is in possession of written notice of approval from the Revenue Commissioners to the effect that the requirement to provide the necessary declaration of non-residence has been complied with in respect of the Shareholder and the approval has not been withdrawn, in the event that a non-resident Shareholder (or an intermediary acting on its behalf) fails to make the necessary declaration of non-residence, tax will be deducted as described above on the happening of a chargeable event and notwithstanding that the Shareholder is not resident or ordinarily resident in Ireland any such tax deducted will generally not be refundable.

Where a Non-Irish Resident company holds Shares in the Company which are attributable to an Irish branch or agency, it will be liable to Irish corporation tax in respect of income and capital distributions it receives from the Company under the self-assessment system.

Taxation of Irish Resident Shareholders

Deduction of Tax

Tax will be deducted and remitted to the Revenue Commissioners by the Company from any distributions made by the Company (other than on a disposal) to an Irish Resident Shareholder who is not an Exempt Irish Resident at the rate of 41%.

Tax will also be deducted by the Company and remitted to the Revenue Commissioners from any gain arising on an encashment, repurchase, redemption, cancellation or other disposal of Shares by such a Shareholder, at the rate of 41%. Any gain will be computed as the difference between the value of the Shareholder's investment in the Company at the date of the chargeable event and the original cost of the investment as calculated under special rules.

Where the Shareholder is an Irish resident company and the Company is in possession of a relevant declaration from the Shareholder that it is a company and which includes the company's tax reference number, tax will be deducted by the Company from any distributions made by the Company to the Shareholder and from any gains arising on an encashment, repurchase, redemption, cancellation or other disposal of shares by the Shareholder at the rate of 25%.

Deemed Disposals

Tax will also be deducted by the Company and remitted to the Revenue Commissioners in respect of any deemed disposal where the total value of Shares in a Fund held by Irish Resident Shareholders who are not Exempt Irish Residents is 10% or more of the Net Asset Value of the Fund. A deemed disposal will occur on each and every eighth anniversary of the acquisition of Shares in the Fund by such Shareholders. The deemed gain will be calculated as the difference between the value of the Shares held by the Shareholder on the relevant eighth year anniversary or, as described below where the Company so elects, the value of the Shares on the later of the 30 June or 31 December prior to the date of the deemed disposal and the relevant cost of those Shares. The excess arising will be taxable at the rate of 41% (or in the case of Irish resident corporate shareholders where a relevant declaration has been made, at the rate of 25%). Tax paid on a deemed disposal should be creditable against the tax liability on an actual disposal of those Shares.

Where the Company is obliged to account for tax on deemed disposals it is expected that the Company will elect to calculate any gain arising for Irish Resident Shareholders who are not Exempt Irish Residents by reference to the Net Asset Value of the relevant Fund on the later of the 30 June or 31 December prior to the date of the deemed disposal, in lieu of the value of the Shares on the relevant eight year anniversary.

The Company may elect not to account for tax arising on a deemed disposal where the total value of Shares in the relevant Fund held by Irish Resident Shareholders who are not Exempt Irish Residents is less than 10% of the Net Asset Value of the Fund. In this case, such Shareholders will be obliged to account for the tax arising on the deemed disposal under the self-assessment system themselves. The deemed gain will be calculated as the difference between the value of the Shares held by the Shareholder on the relevant eighth year anniversary and the relevant cost of those Shares. The excess arising will be regarded as an amount taxable under Case IV of Schedule D and will be subject to tax where the Shareholder is a company, at the rate of 25%, and where the Shareholder is not a company, at the rate of 41%. Tax paid on a deemed disposal should be creditable against the tax payable on an actual disposal of those Shares.

Residual Irish Tax Liability

Corporate Shareholders resident in Ireland which receive payments from which tax has been deducted will be treated as having received an annual payment chargeable to tax under Case IV of Schedule D from which tax at the rate of 25% (or 41% if no declaration has been made) has been deducted. Subject to the comments below concerning tax on a currency gain, in general, such Shareholders will not be subject to further Irish tax on payments received in respect of their holding from which tax has been deducted. A corporate Shareholder resident in Ireland which holds the Shares in connection with a trade will be taxable on any income or gains received from the Company as part of that trade with a set-off against corporation tax payable for any tax deducted from those payments by the Company. In practice, where tax at a rate higher than 25%. has been deducted from payments to a corporate Shareholder resident in Ireland, a credit of the excess tax deducted over the higher corporation tax rate of 25% should be available.

Subject to the comments below concerning tax on a currency gain, in general, non-corporate Irish Resident Shareholders will not be subject to further Irish tax on income arising on the Shares or gains made on disposal of the Shares, where the appropriate tax has been deducted by the Company from distributions paid to them.

Where a currency gain is made by a Shareholder on the disposal of Shares, the Shareholder will be liable to capital gains tax in respect of that gain in the year/s of assessment in which the Shares are disposed of.

Any Irish Resident Shareholder who is not an Exempt Irish Resident and who receives a distribution from which tax has not been deducted or who receives a gain on an encashment, repurchase, redemption, cancellation or other disposal from which tax has not been deducted, (for example, because the Shares are held in a recognised clearing system) the Shareholder will also be liable to account for income tax or corporation tax as the case may be on the payment or on the amount of the gain under the self-assessment system and in particular, Part 41A of the TCA.

Pursuant to Section 891C of the TCA and the Return of Values (Investment Undertakings) Regulations 2013, the Company is obliged to report certain details in relation to Shares held by investors to the Revenue Commissioners on an annual basis. The details to be reported include the name, address and date of birth if on record of, and the value of the Shares held by, a Shareholder. In respect of Shares acquired on or after 1 January 2014, the details to be reported also include the tax reference number of the Shareholder (being an Irish tax reference number or VAT registration number, or in the case of an individual, the individual's PPS number) or, in the absence of a tax reference number, a marker indicating that this was not provided. No details are to be reported in respect of Shareholders who are:

- exempt Irish Residents (as defined above);
- shareholders who are neither Irish Resident nor ordinarily resident in Ireland (provided the relevant declaration has been made); or
- shareholders whose Shares are held in a recognised clearing system.

Overseas Dividends

Dividends (if any) and interest which the Company receives with respect to investments (other than securities of Irish issuers) may be subject to taxes, including withholding taxes, in the countries in which the issuers of the investments are located. It is not known whether the Company will be able to benefit from reduced rates of withholding tax under the provisions of the double tax treaties which Ireland has entered into with various countries.

However, in the event that the Company receives any repayment of withholding tax suffered, the Net Asset Value of the relevant Fund will not be restated and the benefit of any repayment will be allocated to the then existing Shareholders rateably at the time of such repayment.

Overseas Gains

Gains which the Company makes on investments may be subject to taxes, including withholding taxes, in the countries in which the issuers of the investments are located and may affect the overall level of returns to the Shareholders.

Stamp Duty

On the basis that the Company qualifies as an investment undertaking within the meaning of Section 739B of the TCA, generally, no stamp duty will be payable in Ireland on the issue, transfer, repurchase or redemption of Shares in the Company. However, where any subscription for or redemption of Shares is satisfied by an in-kind or in specie transfer of Irish securities or other Irish property, Irish stamp duty might arise on the transfer of such securities or properties.

No Irish stamp duty will be payable by the Company on the conveyance or transfer of stock or marketable securities of a company not registered in Ireland, provided that the conveyance or transfer does not relate to any immovable property situated in Ireland or any right over or interest in such property, or to any stocks or marketable securities of a company (other than a company which is an investment undertaking within the meaning of Section 739B of the TCA or a qualifying company within the meaning of Section 110 of the TCA) which is registered in Ireland.

Residence

In general, investors in the Company will be either individuals, corporate entities or trusts. Under Irish rules, both individuals and trusts may be resident or ordinarily resident. The concept of ordinary residence does not apply to corporate entities.

Individual Investors

Test of Residence

An individual will be regarded as resident in Ireland for a particular tax year if the individual is present in Ireland: (1) for a period of at least 183 days in any one tax year; or (2) for a period of at least 280 days in any two consecutive tax years, provided that the individual is resident in Ireland for at least 31 days in each tax year. In determining days present in Ireland, an individual is deemed to be present if he / she is present in the country at any time during the day.

If an individual is not resident in Ireland in a particular tax year the individual may, in certain circumstances, elect to be treated as resident.

Test of Ordinary Residence

If an individual has been resident for the three previous tax years then the individual will be deemed "ordinarily resident" from the start of the fourth year. An individual will remain ordinarily resident in Ireland until the individual has been non-resident for three consecutive tax years.

Trust Investors

A trust will generally be regarded as resident in Ireland where all of the trustees are resident in Ireland. Trustees are advised to seek specific tax advice if they are in doubt as to whether the trust is resident in Ireland.

Corporate Investors

A company will be resident in Ireland if its central management and control is in Ireland or (in certain circumstances) if it is incorporated in Ireland. For Ireland to be treated as the location of a company's central management and control this typically means Ireland is the location where all fundamental policy decisions of the company are made.

All companies incorporated in Ireland are resident in Ireland for tax purposes except where:

- (i) in the case of a company incorporated before 1 January 2015, the company or a related company carries on a trade in Ireland, and either (a) the company is ultimately controlled by persons resident in a "relevant territory", being an EU member state (other than Ireland) or a country with which Ireland has a double taxation agreement in force by virtue of Section 826(1) of the TCA or that is signed and which will come into force once all the ratification procedures set out in Section 826(1) of the TCA have been completed, or (b) the principal class of the shares in the company or a related company is substantially and regularly traded on a recognised stock exchange in a relevant territory; or
- (ii) the company is regarded as resident in a country other than Ireland and not resident in Ireland under a double taxation agreement between Ireland and that other country.

A company incorporated in Ireland and coming within either (i) or (ii) above will not be regarded as resident in Ireland unless its central management and control is in Ireland, provided, however, a company coming within (i) above which has its central management and control outside of Ireland will still be regarded as resident in Ireland if: (a) it would by virtue of the law of a relevant territory be tax resident in that relevant territory if it were incorporated in that relevant territory but would not otherwise be tax resident in that relevant territory; (b) is managed and controlled in that relevant territory; and (c) would not otherwise by virtue of the law of any territory be regarded as resident in that territory for tax purposes.

The exception from the incorporation rule of tax residence at (i) above in respect of a company incorporated before 1 January 2015 will however cease to apply or be available after 31 December 2020, or, if earlier, from the date, after 31 December 2014, of a change in ownership (direct or indirect) of the company where there is a major change in the nature or conduct of the business of the company within the period beginning on the later of 1 January 2015 or the date which occurs one year before the date of the change in ownership of the company, and ending 5 years after the date of the change in ownership. For these purposes a major change in the nature or conduct of the business of the company includes the commencement by the company of a new trade or a major change arising from the acquisition by the company of property or of an interest in or right over property.

Disposal of Shares and Irish Capital Acquisitions Tax

(a) Persons Domiciled or Ordinarily Resident in Ireland

The disposal of Shares by means of a gift or inheritance made by a disponer domiciled or ordinarily resident in Ireland or received by a beneficiary domiciled or ordinarily resident in Ireland may give rise to a charge to Irish Capital Acquisitions Tax for the beneficiary of such a gift or inheritance with respect to those Shares.

(b) Persons Not Domiciled or Ordinarily Resident in Ireland

On the basis that the Company qualifies as an investment undertaking within the meaning of Section 739B of the TCA, the disposal of Shares will not be within the charge to Irish Capital Acquisitions Tax provided that;

- the Shares are comprised in the gift or inheritance at the date of the gift or inheritance and at the valuation date;
- the donor is not domiciled or ordinarily resident in Ireland at the date of the disposition; and
- the beneficiary is not domiciled or ordinarily resident in Ireland at the date of the gift or inheritance.

The Foreign Account Tax Compliance Act and similar measures

Shareholders and prospective Investors should be aware that under certain provisions of the US Hiring Incentives to Restore Employment Act and US Treasury Regulations made thereunder (together, as amended from time to time, "FATCA"), a 30% withholding tax (a "FATCA Deduction") may be imposed on certain payments made to the Company and/or the Funds of US source income (including dividends and interest) (from 1 July 2014) and gross proceeds from the sale or other disposal of property that could give rise to US source interest or dividends (from 1 January 2019) unless the Company and/or Funds comply with FATCA. It is the intention of the Company for the Company and/or the Funds to so comply. To comply, the Company, and/or the Funds, will be required to, amongst other things, annually report information relating to the identity of "Specified US Persons" (generally persons who are US taxpayers) who hold, directly or indirectly, interests in the Funds, and details relating to their holdings to the Irish Revenue Commissioners who will in turn automatically exchange this information with the US Internal Revenue Service ("IRS"), pursuant to the requirements of the Intergovernmental Agreement ("IGA") between the United States and the Ireland in connection with the implementation of FATCA (the "US-Ireland IGA").

Under the terms of the current US-Ireland IGA (and the relevant Irish regulations and legislation implementing same), foreign financial institutions (such as the Company and/or the Funds) should generally not be required to apply 30% withholding tax to Shareholders or to close recalcitrant accounts.

To the extent the Company however suffers US withholding tax on its investments as a result of FATCA, or is not in a position to comply with any requirement of FATCA, the Administrator acting on behalf of the Company may take any action in relation to a Shareholder's investment in the Company to redress this. The action taken may be to ensure that any US withholding tax is economically borne by the relevant Shareholder who has failed to provide the necessary information or to become a participating foreign financial institution and may include (as permitted by applicable laws and regulations and acting in good faith and on reasonable grounds) the compulsory redemption of some or all of such Shareholder's holding of shares in the Company.

For example, where it is identified that Shares are held directly or indirectly by Specified US Persons for FATCA reporting purposes, the Company, at its discretion, may determine that such holding is detrimental to the interests of the Company and may choose to redeem the Shareholder's interest in any of the Funds and/or require such Shareholder to transfer such interest to a person who is not a Specified US Person and/or beneficially owned/controlled by any Specified US Persons and who is permitted in all other respects by the terms of the Prospectus to be an eligible Shareholder. The application of FATCA, the US-Ireland IGA, including the withholding rules and the information that may be required to be reported, may be subject to change.

It should be noted that a number of jurisdictions have entered into or are committed to entering into Competent Authority Agreements ("CAAs") for the automatic cross-border exchange of tax information on a bilateral or multilateral basis, similar to the US-Ireland IGA, including under a regime known as the OECD Common Reporting Standard ("CRS"). Ireland became a signatory to

the OECD Multilateral Convention in respect of the CRS with various jurisdictions on 29 October 2014 and may sign further similar agreements in future. Ireland has committed to the early implementation of the CRS, with the first reporting year being 2016 and the reporting obligations commencing in 2017. Ireland has passed legislation to give effect to the CRS and given that Ireland will be adopting the wider approach to reporting it will require Irish "Financial Institutions", including the Company and/or the Funds, to identify all account holders (other than Irish and US account holders) regardless of their tax residence and to report related information to the Irish Revenue Commissioners (for automatic exchange with the relevant tax authorities in such jurisdictions where appropriate) in order to avoid the imposition of financial penalties or other sanctions. Irish Revenue will then in turn report this information to the relevant participating tax authorities. Under these measures, the Company may be required to report information relating to Shareholders and related persons, including their identity and residence, and the income, sale or proceeds received by Shareholders in respect of the Shares.

While the Company intends to satisfy its obligations under FATCA, the CRS and the associated implementing legislation in Ireland to avoid the imposition of any withholding tax under FATCA and/or financial penalties and other sanctions, the ability of the Company to satisfy such obligations will depend on receiving relevant information and/or documentation about each Shareholder and the direct and indirect beneficial owners of the Shares (if any). There can be no assurance that the Company will be able to satisfy such obligations in relation to the Funds.

The Company reserves the right to require any additional documentation or information from Shareholders and applicants for the purposes of complying with its obligations under FATCA and CRS and any similar automatic exchange of tax information regimes. By signing the application form to subscribe for Shares in the Company, each affected Shareholder is agreeing to provide such information upon request from the Company and/or its delegate. If a Shareholder or any related party fails to provide such information in a timely manner and/or causes the Company and/or a Fund to suffer a withholding tax under FATCA or other financial penalty, cost, expense or liability, or if the Company or a Fund is required to withhold tax under FATCA from payments to Shareholders as a result of the action or inaction of such Shareholders, whether as a result of the non-provision of such documentation or information or otherwise, this may result in mandatory redemption or transfer of Shares, or such other appropriate action permitted to be taken by the Company. Shareholders refusing to provide the requisite information or documentation to the Company may also be reported to the Irish Revenue Commissioners and that information exchanged with other overseas tax authorities.

Each prospective investor should consult its own tax advisers on the requirements applicable to it under the FATCA and CRS regimes.

Shareholders and applicants are also recommended to check with their distributors and custodians as to their intention to comply with FATCA and CRS.

Disclosure of tax information

The Company, Depositary and/or Administrator will require Shareholders to provide any information regarding tax status, identity or residency in order to satisfy the disclosure requirements and Shareholders will be required to authorise the automatic disclosure of such information by the Company, Depositary and/or Administrator or other relevant person to the relevant tax authorities and to notify the Company, Depositary and/or Administrator of any update to such information previously provided by them to the Company, Depositary and/or Administrator in this regard.

Other local tax authority requirements

Where appropriate, the Company will report personal and payment information of relevant Shareholders to the local tax authorities in accordance with local laws and regulations.

Where appropriate, the Company will report (through the local tax authority) personal and payment information of relevant Shareholders to other jurisdiction's tax authorities, such as the IRS, as required by local laws or regulations, or pursuant to contractual obligations with such foreign tax authorities.

Customer Information Notice

The Company intends to take such steps as may be required to satisfy any obligations imposed by (i) the Standard and, specifically, the CRS therein or (ii) any provisions imposed under Irish law arising from the Standard or any international law implementing the Standard (to include the Multilateral Competent Authority Agreement on Automatic Exchange of Financial Account Information or the EU Council Directive 2014/107/EU (amending Council Directive 2011/16/EU)) so as to ensure compliance or deemed compliance (as the case may be) with the Standard and the CRS therein from 1 January 2016.

The Company is obliged under Section 891F and Section 891G of the Taxes Consolidation Act 1997 (as amended) and regulations made pursuant to that section to collect certain information about each Shareholder's tax status.

In certain circumstances the Company may be legally obliged to share this information and other financial information with respect to an Shareholder's interests in the Company with the Irish Revenue Commissioners. In turn, and to the extent the account has been identified as a Reportable Account, the Irish Revenue Commissioners will exchange this information with the country of residence of the Reportable Person(s) in respect of that Reportable Account.

In particular, the following information will be reported by the Company to the Irish Revenue Commissioners in respect of each Reportable Account maintained by the Company;

- The name, address, jurisdiction of residence, tax identification number and date and place of birth (in the case of an individual) of each Reportable Person that is an Account Holder of the account and, in the case of any Entity that is an Account Holder and that, after application of the due diligence procedures consistent with CRS is identified as having one or more Controlling Persons that is a Reportable Person, the name, address, jurisdiction of residence and tax identification number of the Entity and the name, address, jurisdiction of residence, TIN and date and place of birth of each such Reportable Person.
- The account number (or functional equivalent in the absence of an account number);
- The account balance or value as of the end of the relevant calendar year or other appropriate reporting period or, if the account was closed during such year or period, the date of closure of the account;
- The total gross amount paid or credited to the Account Holder with respect to the account during the calendar year or other appropriate reporting period with respect to which the Reporting Financial Institution is the obligor or debtor, including the aggregate amount of any redemption payments made to the Account Holder during the calendar year or other appropriate reporting period;
- The currency in which each amount is denominated.

Please note that in certain limited circumstances it may not be necessary to report the tax identification number and date of birth of a Reportable Person.

In addition to the above, the Irish Revenue Commissioners and Irish Data Protection Commissioner have confirmed that Irish Financial Institutions (such as the Company) has adopted the "wider approach" for CRS. This requires the Company to collect data relating to the country of residence and the tax identification number from all non-Irish and US resident Shareholders. The

Company must send this data to the Irish Revenue Commissioners who will determine whether the country of origin is a Participating Jurisdiction for CRS purposes and, if so, exchange data with them. Revenue will delete any data for non-Participating Jurisdictions.

The Irish Revenue Commissioners and the Irish Data Protection Commissioner have confirmed that this wider approach can be undertaken for a 2-3 year period (as determined by the Data Protection Commissioner) pending the resolution of the final CRS list of Participating Jurisdictions.

Shareholders can obtain more information on the Company's tax reporting obligations on the website of the Irish Revenue Commissioners (which is available at: http://www.revenue.ie/en/business/aeoi/index.html) or, in the case of CRS only, the following link http://www.oecd.org/tax/automatic-exchange

All capitalised terms above, unless otherwise defined in this paragraph, shall have the same meaning as they have in the Standard and EU Council Directive 2014/107/EU (as applicable).

Tax Information for German Shareholders - Application of the German Investment Tax Act

As from 1 January 2018 onwards, an amended version of the German Investment Tax Act (the "InvTA") applies as a result of the German Investment Tax Reform Act (Investmentsteuerreformgesetz). The New InvTA provides for a general opaque taxation regime for all types of investment funds that do not qualify as special investment funds pursuant to sec. 26 of the InvTA.

The following earnings of an opaque investment fund such as the respective Funds are taxable at the level of German Shareholders (so-called "Investment Income"):

- distributions, including dividends and repayments of contributed capital, from a Fund, i.e. any payments which the German Shareholder receives from a Fund without a disposal (i.e. redemption or sale) of the Shares;
- the so-called "lump-sum taxation amount"; and
- capital gains from the disposal (i.e. redemption or sale) of the Shares.

The lump-sum taxation amount is attributed to German Shareholders as deemed taxable income on an annual basis on 2 January of each calendar year with respect to the preceding calendar year. The lump-sum taxation amount is determined by calculating the minimum base income being (x) the redemption price (or alternatively stock exchange price or market price, with the latter expected to apply in the case of the respective Fund per Share at the beginning of the year multiplied by (y) the so-called base interest rate (Basiszins) as determined by the German Valuation Tax Act (for the lump-sum taxation amount with respect to the calendar year 2019 that is attributed on 2 January 2020: 0.52% p.a.) multiplied by (z) 70%. However, such minimum base income will be capped by reference to the sum of (i) the actual increase of the redemption price (or stock exchange price or market price, as applicable) of a Share during the year and (ii) the actual annual distributions (being the maximum base income). The lower positive value of the minimum base income and the maximum base income, as determined in the manner set out above, is then reduced by the actual annual distributions of the investment fund (i.e. the respective Fund) and the result is the lump-sum taxation amount.

With regard to the taxation of German Shareholders, such Investment Income will be taxed at the German flat rate tax of 25% (plus solidarity surcharge and church tax, if applicable) in the case of German Shareholders holding Shares as private assets ("Private Investors") or at the personal income tax rate or corporate income tax rate and, where applicable, trade tax in the case of German Shareholders holding their Shares as business assets ("Business Investors"). However, the InvTA provides for specific partial tax exemptions for the benefit of German Shareholders in case of certain preferential fund regimes.

In relation to the Funds, the preferential fund regimes of a so-called "Equity Fund" and a so-called "Mixed Fund" (as defined below) could be considered.

In case of an Equity Fund (i) Private Investors benefit from a 30% tax exemption on Investment Income, (ii) Business Investors not being corporate tax subjects benefit from a 60% tax exemption for German income tax purposes and 30% for German trade tax purposes and (iii) Business Investors being corporate tax subjects benefit from a 80% tax exemption for German corporation tax and 40% for German trade tax purposes.

In case of Mixed Funds 50% of such tax exemption rates are applied (i.e. 15% in case of (i) above 30% (income tax), respectively, 15% (trade tax) in case of (ii) above and 40% corporation tax) respectively 20% (trade tax) in case of (iii) above).

The higher partial tax exemptions with regard to Business Investors of Equity Funds and Mixed Funds do not apply to (i) life and health insurance companies or pension funds if the Shares are attributable to their capital investments (Kapitalanlagen) or (ii) to credit or financial service institutions if the Shares are attributable to the trading assets (Handelsbestand) or to finance companies owned directly or indirectly to more than 50% by credit or financial services institutions if the Shares are at the time of the acquisition attributable to the short-term assets (Umlaufvermögen). In these cases the partial tax exemptions for Private Investors (i.e. 30%, respectively, 15%) apply.

The respective partial tax exemption apply with regard to any Investment Income.

"Equity Funds" are defined as Funds, which according to their investment conditions invest continuously more than 50% of their gross assets (defined as the value of the assets without considering liabilities) in "Equity Participations".

"Mixed Funds" are defined as Funds, which according to their investment conditions invest continuously at least 25% of their gross assets in "Equity Participations".

The investment conditions may also provide that the "Equity Participation"-ratio is calculated on the basis of the Net Asset Value (instead of the gross assets) of a fund. In that case, the value of the Equity Participations has to be reduced by the loans raised by the respective fund proportionally to the percentage of the value of the Equity Participations in relation to all gross assets of this fund (sec. 2(9) sentence 2 and 3 InvTA).

The respective Funds calculate their "Equity Participation"-ratio on the basis of the Net Asset Value and therefore reduce the value of their Equity Participations correspondingly as described above (see insofar further below).

In this respect, "Equity Participations" are defined as:

- shares of a corporation, which are admitted to official trading at an exchange or an organized market
- shares in a corporation, which does not qualify as a "real estate company" for German
 purposes and which (i) either is resident in an EU member state or an EEA member state
 and which is subject to corporate income tax in that state and is not exempted from such
 tax or (ii) is resident in a third country and is subject to corporate income taxation at a
 rate of at least 15% and is not exempted from such tax
- fund units in an Equity Fund with 51% of the Equity Fund units' value or, if the investment conditions of the Equity Fund provide for a higher minimum "Equity Participation"-ratio, with the respective higher percentage of the Equity Fund units' value

• fund units in a Mixed Fund with 25% of the Mixed Fund units' value or, if the investment conditions of the Mixed Fund provide for a higher minimum "Equity Participation"-ratio, with the respective higher percentage of the Mixed Fund units' value.

In accordance with sec. 2 (6) sentences 2 and 3 and sec. 2(7) sentences 2 and 3 of the InvTA the respective Funds will also consider the actual "Equity Participation"-ratio of target funds published on each valuation day, provided that a valuation takes place at least once per week.

Apart from the aforementioned cases, units in other investment funds do not qualify as "Equity Participations".

The following participations do further not qualify as "Equity Participations" pursuant to sec. 2(8) sentence 5 InvTA:

- 1. shares in partnerships, even if the partnerships are holding themselves shares in corporations,
- 2. shares in corporations, which pursuant to sec. 2(9) sentence 6 of the InvTA qualify as real estate,
- 3. shares in corporations which are exempt from income taxation, to the extent these corporations are distributing their profits, unless the distributions are subject to a taxation of at least 15% and the investment fund is not exempt from this taxation,
- 4. shares in corporations,
 - a. whose income is directly or indirectly to more than 10% derived from shares in corporations, which do not fulfil the requirements of no. 2 a. or b. above, or
 - b. which are holding directly or indirectly shares in corporations that do not fulfil the requirements of no. 2. a. or b. above, if the value of these participations amounts to more than 10% of the market value of the corporations.

The respective Funds should qualify for the opaque tax regime pursuant to the InvTA with the above-mentioned result that distributions from the respective Funds, the lump-sum taxation amount and capital gains from the disposal of Shares would be taxable at the level of the German Shareholders.

Please see Appendix 1 for the list of Funds which invest continuously more than 50% of their Net Asset Value into Equity Participations (as per section 2(8) of the InvTA) and which therefore intend to qualify as Equity Funds in terms of sec. 2(6) of the InvTA.

Further, German Shareholders may note that even if the respective investment conditions of a Fund do not contain any wording regarding the compliance with the relevant investment restrictions, then pursuant to sec. 20(4) of the InvTA upon application of a German Shareholder the partial tax exemptions of an Equity Fund or a Mixed Fund have to be applied within the individual assessment procedure of a German Shareholder, provided that in reality the respective Fund has permanently exceeded the "Equity Participation" ratios required for the qualification as Equity Fund or Mixed Fund, respectively. According to a decree issued by the German tax administration in particular an inventory of assets or a list of assets and/ or written confirmations of the fund manager would be suitable in order to provide the required form of evidence.

German Shareholders should seek independent professional advice whether the partial tax exemption for Equity Funds (as defined above) or Mixed Funds could apply in their individual case in the respective calendar year.

Please note that this information is not exhaustive. No comment is made on the specific matters that must be taken into account in individual cases, and no specific statements can be made on the taxation of individual Shareholders. Given the complexity of German tax law and especially the InvTA, Shareholders and potential investors are strongly advised to consult their own tax advisor.

MANAGEMENT AND ADMINISTRATION

Directors of the Company

The Directors control the affairs of the Company and are responsible for the overall investment policy of the Company. The Directors may delegate certain duties to the Investment Manager, the Depositary and the Administrator. The Company shall be managed and its affairs supervised by the Directors.

For the purposes of this Prospectus, the address of all the Directors is the registered office of the Company.

The company secretary is Matsack Trust Limited.

The Directors of the Company are described below:-

Adrian Hilderly is currently Head of FSI Ireland and sits on the board of directors of certain FSI's operating entities and collective investment schemes in EMEA.

Prior to this, Mr Hilderly was EMEA Head of Risk and Compliance for FSI for over six years, responsible for overseeing the regulatory, operational risk and investment compliance activities within the Region.

Prior to joining FSI in June 2012, Mr Hilderly was co-head of Compliance Advisory at Blackrock and worked throughout the investment management industry.

Mr Hilderly is a Fellow of the Chartered Insurance Institute.

Mr Hilderly is Irish resident.

Kevin Molony (Permanent Chairman) has broad and extensive experience in investment management, institutional stockbroking and management services having worked with leading international firms over his career.

Mr Molony currently provides independent directorship services to several financial services companies.

Mr Molony was Managing Director of Walkers Corporate Services (Dublin) Limited until that business was acquired in June 2012. From 1999 to 2009, he was a Director of Citigroup Global Markets where he was instrumental in establishing and building their Irish institutional broking business. His specific area of expertise at Citigroup was US and Latin American equities. Before joining Citigroup, he was an institutional stockbroker with Deutsche Bank.

Mr Molony began his career as a UK equity fund manager with Phillips & Drew Fund Managers, who were the leading institutional investment manager in London at the time. He later joined AIB Investment Managers as a Senior Portfolio Manager specialising in US equity funds.

Mr Molony received a BA in Economics from University College Dublin and a Professional Diploma in Corporate Governance from Smurfit Business School, Dublin.

Mr Molony is Irish resident.

Clare Wood is currently Global Head of Product for FSI and sits on the board of directors of certain of FSI's operating entities and collective investment schemes in EMEA.

Dr Wood joined FSI in August 2014 as Global Head of Investment Assurance and her current role continues to oversee this activity.

Prior to this, Dr Wood was Head of Portfolio Risk Management at Kames Capital in Edinburgh and worked with the Fairfield Greenwich Group and Foundation Capital Strategies, in Bermuda.

Dr Wood has recently acted as Trustee of a hybrid defined benefit / defined contribution pension scheme and of a charity providing residential and day services for adults with learning disabilities.

Dr Wood holds a BSc Hons 1st Class degree in Pure and Applied Mathematics from the University of Sheffield and a Ph.D. from that University's Department of Automatic Control and Systems Engineering,

Dr Wood is UK resident.

Terry Yodaiken is currently Head of Distribution Business Support Governance for FSI in EMEA and sits on the board of directors of certain of FSI's operating entities and collective investment schemes in EMEA.

Mr Yodaiken joined FSI in February 2012 as Head of Product, EMEA and was subsequently appointed Head of Operations, EMEA in November 2016.

Prior to joining FSI, Mr Yodaiken was Director of Product Management at Legg Mason and Co (UK) Ltd and has worked across the asset management industry in London and South Africa.

Mr Yodaiken holds a Bachelor of Business Science (Special Field – Law) Business Finance Honours from the University of Cape Town, South Africa.

Mr Yodaiken is UK resident.

Bronwyn Wright currently acts as an independent director to a number of Irish collective investment schemes and to First Sentier Investors (Ireland) Limited.

Ms Wright is a former Managing Director for a global financial institution having worked in Capital Markets and Banking, where she was Head of Securities and Fund Services for Ireland with responsibility for the management, growth and strategic direction of the securities and fund services business which included funds, custody, depositary, security finance and global agency and trust. She has also had responsibility for leading, managing and growing the Trustee, Custodian and Depositary business in Europe., Ms. Wright has extensive knowledge of regulatory requirements and best market practice in the UK, Luxembourg, Jersey, Cayman and Ireland. Following extensive due diligence exercises she also understands the Nordics, Germany and Asia.

Ms Wright holds a degree in Economics and Politics and a Master's degree in Economics from University College Dublin and is a past chairperson of the Irish Funds committee for Depositary Services. She was on an Executive Committee for the DIT School of Accounting and Finance postgraduate doctorate programme.

Ms Wright is Irish resident.

Remuneration policy of the Company

The Company has adopted a remuneration policy (the "Remuneration Policy") which seeks to be consistent with, and promote, sound and effective risk management and is designed to discourage risk-taking by the Company which is inconsistent with the risk profiles of the Funds. The Remuneration Policy applies to those categories of staff of the Company whose professional activities have a material impact on the risk profile of the Company or the Funds ("Identified Staff"). As at the date of this Prospectus, the Identified Staff comprise the Directors. While certain Directors are paid a fixed annual fee for their services to the Company, Directors that are employees of the Investment Manager or an affiliate are not paid any fees for their services as Director. Due to the internal organisation of the Company and the nature, scope and complexity of its activities, a

remuneration committee has not been established by the Company. Any fee arrangements with Directors of the Company shall be subject to the approval of the Board of Directors. Please see the section entitled "Fees and Expenses" for details of the fees and expenses payable to the Directors. Further information on the current remuneration policy of the Company, including a description of how remuneration and benefits are calculated and the identity of persons responsible for awarding the remuneration and benefits is available at www.firstsentierinvestors.com. A paper copy of this information is available free of charge upon request from the Investment Manager.

Investment Manager

On 2 August 2019, Mitsubishi UFJ Financial Group, Inc.'s (MUFG) trust banking entity, Mitsubishi UFJ Trust and Banking Corporation (MUTB) completed the acquisition of First Sentier Investors. The MUFG group is headquartered in Tokyo and with over 360 years of history, MUFG group has a global network with over 1,800 locations in more than 50 countries.

The Investment Manager is a company incorporated on 22 December 1987 under the laws of Hong Kong and is licensed by the Hong Kong Securities and Futures Commission to undertake regulated activities types 1 (dealing in securities), 4 (advising on securities) and 9 (asset management).

The Investment Manager is the Promoter.

The Company has delegated the powers of determining investment policy and investment management of each Fund to the Investment Manager pursuant to the Investment Management Agreement. The Company has granted to the Investment Manager the exclusive right to make a market in the Shares though the Investment Manager is not obliged to do so. The Investment Management Agreement may be terminated by either party upon six months' written notice. The Investment Management Agreement may also be terminated by the Company upon notice in writing to the Investment Manager in the event that (i) the Investment manager shall at any time become insolvent or go into liquidation either voluntarily or under an order of a court of competent jurisdiction or make a general assignment for the benefit of its creditors or otherwise acknowledge its insolvency; or (ii) the Investment Manager fails to observe or perform its obligations under the Investment Management Agreement and such failure continues to be unremedied for thirty days after receipt of notice from the Company requiring such breach to be remedied; or (iii) the Directors are of the opinion and so state in writing that, for good and sufficient reason, a change in Investment Manager is desirable in the interests of the Shareholders.

The Company has agreed to indemnify the Investment Manager from and against any and all liabilities, obligations, losses, damages, penalties, actions, judgments, suits, costs, expenses or disbursements of any kind or nature other than those resulting from its wilful misfeasance, negligence, bad faith or reckless disregard of duties or obligations under the Investment Management Agreement on the part of the Investment Manager, its directors, officers or agents.

The Investment Manager may appoint one or more Sub-Investment Managers to manage all or a portion of the assets of a Fund pursuant to a Sub-Investment Management Agreement. In this regard, the Investment Manager shall only appoint Sub-Investment Managers from the list set out below, each of which has been approved to act as such by the Central Bank:

- a) First Sentier Investors (UK) IM Limited;
- b) First Sentier Investors (Singapore);
- c) First Sentier Investors (Australia) RE Ltd;
- d) First Sentier Investors (Australia) IM Ltd (save for certain Funds as outlined below); and
- e) First Sentier Investors (US) LLC (save for certain Funds as outlined below).

Under these arrangements and in accordance with the requirements of the Central Bank, all or a portion of the assets of a Fund or the Funds delegated to a particular Sub-Investment Manager may be changed from time to time by the Investment Manager to allow for the global mobility of individual portfolio managers as well as to allow the Company and the Investment Manager at all times to make use of the most appropriate Sub-Investment Manager.

The Investment Manager shall not be permitted to appoint First Sentier Investors (Australia) IM Ltd or First Sentier Investors (US) LLC to manage the assets of any of the Funds which are registered with the Hong Kong Securities and Futures Commission.

Further information concerning the Sub-Investment Managers and Sub-Sub-Investment Manager(s) appointed and any changes thereto will be provided by the Company, upon request. Details of all of these appointments by the Investment Manager shall be disclosed in the periodic reports of the Company. The Investment Manager remains responsible for the acts and omissions of the Sub-Investment Managers and any other delegate as if such acts or omissions were its own.

In addition, it should be noted that the name of each of the Funds includes the brand name, First Sentier, FSSA, or Stewart Investors, of the particular team of portfolio managers within the Investment Manager or the relevant Sub-Investment Manager who manages the Fund. Shareholders may on request obtain information about the identity and performance of the particular portfolio management team in respect of a Fund.

Three separately branded investment teams are responsible for the portfolio management of the Funds as set out in the table below:

- First Sentier Investors
- FSSA Investment Managers
- Stewart Investors

Fund	First Sentier Investors	FSSA Investmen t Managers	Stewart Investors
FSSA All China Fund		X	
FSSA Asian Equity Plus Fund		X	
FSSA Asian Growth Fund		X	
FSSA Asia Focus Fund		X	
FSSA Asia Opportunities Fund		X	
FSSA Asia Pacific All Cap Fund		X	
First Sentier Asian Property Securities Fund	X		
FSSA China A Shares Fund		X	
FSSA China Focus Fund		X	
FSSA China Growth Fund		X	
FSSA Global Emerging Markets Focus Fund		X	
First Sentier Global Listed Infrastructure Fund	X		
First Sentier Global Property Securities Fund	X		
First Sentier Global Resources Fund	X		
FSSA Greater China Growth Fund		X	
FSSA Hong Kong Growth Fund		X	
FSSA Indian Subcontinent Fund		X	
FSSA Japan Equity Fund		Х	
FSSA ASEAN All Cap Fund		Х	
First Sentier Responsible Listed Infrastructure Fund	Х		
Stewart Investors Asia Pacific and Japan Sustainability Fund			X

Fund	First Sentier Investors	FSSA Investmen t Managers	Stewart Investors
Stewart Investors Asia Pacific Leaders Sustainability Fund			Χ
Stewart Investors Asia Pacific Sustainability Fund			Χ
Stewart Investors European Sustainability Fund			X
Stewart Investors Global Emerging Markets Leaders Fund			X
Stewart Investors Global Emerging Markets Leaders Sustainability Fund			Х
Stewart Investors Global Emerging Markets Sustainability Fund			X
Stewart Investors Latin America Fund			X
Stewart Investors Indian Subcontinent Sustainability Fund			X
Stewart Investors Worldwide Equity Fund			X
Stewart Investors Worldwide Leaders Sustainability Fund			X
Stewart Investors Worldwide Sustainability Fund			Х
First Sentier Asia Strategic Bond Fund	X		
First Sentier Asian Quality Bond Fund	X		
First Sentier Emerging Markets Bond Fund	X		
First Sentier Global Bond Fund	X		
First Sentier Global Credit Income Fund	X		
First Sentier High Quality Bond Fund	X		
First Sentier Long Term Bond Fund	X		
First Sentier US High Yield Bond Fund	Х		
First Sentier US High Yield Quality Bond Fund	X		
First Sentier Multi-Asset Growth and Income Fund	X		

Depositary

The Depositary is the Dublin branch of HSBC Continental Europe, a société anonyme incorporated in France under French law and having its registered office at 38 avenue Kléber, 75116 Paris. HSBC Continental Europe is a subsidiary of HSBC Holdings plc, a public limited company incorporated in England and Wales.

The Depositary provides services to the Company as set out in the Depositary Agreement and, in doing so, shall comply with the Regulations.

The Depositary's duties include the following:-

- (i) safekeeping the Company's assets in accordance with the Regulations, which includes (i) holding in custody all financial instruments that may be held in custody; and (ii) verifying the ownership of other assets and maintaining records accordingly;
- (ii) ensuring that the Company's cash flows are properly monitored in accordance with the Regulations and that all payments made by or on behalf of applicants in respect of the subscriptions for Shares have been received;
- (iii) carrying out its oversight functions and ensuring that issues, redemptions and cancellations and the valuation of the Shares are calculated in accordance with the Regulations;
- (iv) carrying out the instructions of the Company unless they conflict with the Regulations;
- (v) ensuring that in transactions involving the Company's assets any consideration is remitted to the Company within the usual time limits; and

(vi) ensuring that the Company's income is applied in accordance with the Regulations.

The Depositary may delegate certain of its safekeeping functions to one or more delegates in accordance with, and subject to the Regulations and on the terms set out in the Depositary Agreement. The performance of the safekeeping function of the Depositary in respect of certain of the Company's assets has been delegated to the delegates listed in Appendix 8. An up to date list of any such delegate(s) is available from the Company on request. The use of particular subdelegates will depend on the markets in which the Company invests. The Depositary will have certain tax information-gathering, reporting and withholding obligations relating to payments arising in respect of assets held by the Depositary or a delegate on its behalf.

The Depositary must exercise due skill, care and diligence in the discharge of its duties, including in the selection, continued appointment and ongoing monitoring of delegates and sub-delegates.

Subject to the paragraph below, and pursuant to the Depositary Agreement, the Depositary will be liable to the Company and its Shareholders for the loss of a financial instrument of the Company which is entrusted to the Depositary for safekeeping. The Depositary shall also be liable for all other losses suffered by the Company as a result of its negligent or intentional failure to properly fulfil its obligations under the Regulations.

The liability of the Depositary will not be affected by the fact that it has delegated safekeeping to a third party.

The Depositary shall not be liable for the loss of a financial instrument held in custody by the Depositary where the loss of the financial instrument arises as a result of an external event beyond the reasonable control of the Depositary, the consequences of which would have been unavoidable despite all reasonable efforts to the contrary. The Depositary shall not be liable for any indirect, special or consequential loss.

The Company shall indemnify the Depositary, its delegates and their respective officers, agents and employees ("Indemnified Persons") on an after-tax basis in respect of certain liabilities (referred to in the Depositary Agreement). The appointment of the Depositary under the Depositary Agreement may be terminated without cause by not less than ninety days written notice provided that the Depositary Agreement does not terminate until a replacement depositary has been appointed.

From time to time actual or potential conflicts of interest may arise between the Depositary and its delegates, for example, and without prejudice to the generality of the foregoing, where an appointed delegate is an affiliated group company and is providing a product or service to the Company and has a financial or business interest in such product or service, or receives remuneration for other related products or services it provides to the Company. The Depositary maintains a conflict of interest policy to address this.

Potential conflicts of interest may arise from time to time from the provision by the Depositary and/or its affiliates of other services to the Company and/or other parties. For example, the Depositary and/or its affiliates may act as the depositary, trustee and/or administrator of other funds. It is therefore possible that the Depositary (or any of its affiliates) may in the course of its business have conflicts or potential conflicts of interest with those of the Company and/or other funds for which the Depositary (or any of its affiliates) act. Potential conflicts of interest may also arise between the Depositary and its delegates, for example where an appointed delegate is an affiliated group company which receives remuneration for another custodial service it provides to the Company. In the event of any potential conflict of interest which may arise during the normal course of business, the Depositary will have regard to the applicable laws.

Where a conflict or potential conflict of interest arises, the Depositary will have regard to its obligations to the Company and will treat the Company and the other funds for which it acts fairly

and such that, so far as is practicable, any transactions are effected on terms which are not materially less favourable to the Company than if the conflict or potential conflict had not existed.

Up to date information regarding the name and duties of the Depositary, any conflicts of interest that may arise and delegations of the Depositary's safekeeping functions will be made available to Shareholders on request.

The Depositary in no way acts as guarantor or offeror of the Company's Shares or any underlying investment. The Depositary is a service provider to the Company and has no responsibility or authority to make investment decisions, or render investment advice, with respect to assets of the Company. Save as required by the Regulations, the Depositary is not responsible for, and accepts no responsibility or liability for, any losses suffered by the Company or any investors in the Company, as a result of any failure by the Company or the Investment Manager to adhere to the Company's investment objectives, policy, investment restrictions, borrowing restrictions or operating guidelines.

The Depositary is a service provider to the Company and is not responsible for the preparation of this Prospectus or for the activities of the Company and therefore accepts no responsibility for any information contained, or incorporated by reference, in this Prospectus.

HSBC Continental Europe is supervised by the European Central Bank (ECB), as part of the Single Supervisory Mechanism, the French Prudential Supervisory and Resolution Authority (l'Autorité de Contrôle Prudentiel et de Résolution) (ACPR) as the French National Competent Authority and the French Financial Markets Authority (l'Autorité des Marchés Financiers) (AMF) for the activities carried out over financial instruments or in financial markets. Further, the Dublin branch of HSBC Continental Europe is also subject to the local supervision of the Central Bank. HSBC Continental Europe is lawfully established in Ireland as a branch and is duly registered with the Companies Registration Office with number 908966.

Administrator and Registrar

HSBC Securities Services (Ireland) DAC (the "Administrator") was appointed as administrator of the Company pursuant to the Administration Agreement. The Administrator is a limited liability company incorporated under the laws of Ireland on the 29 November 1991 and is authorised by the Central Bank. It is an indirect wholly-owned subsidiary of HSBC Holdings plc, a public limited company incorporated in England and Wales. The Administrator provides administration services to collective investment funds such as the Company.

The Administration Agreement shall continue in force until terminated by either the Company or the Administrator on ninety days' notice in writing to the other party at any time or may be terminated immediately in the event of: (i) the other party going into liquidation or the appointment of an examiner or receiver to that party or on the happening of a like event whether at the direction of an appropriate regulatory agency or court of competent jurisdiction or otherwise; or (ii) the other party failing to remedy a material breach of the Administration Agreement within thirty days of being requested to do so; or (iii) the Administrator's tax certificate under Section 446 of the Finance Act, 1980 of Ireland being revoked or notice of intention to revoke the certificate is received from the Minister for Finance of Ireland; or (iv) the authorisation by the Central Bank of the Company being revoked; or (v) either party being no longer permitted to perform its obligations under the Administration Agreement pursuant to applicable law.

The Administration Agreement provides that in the absence of negligence, wilful default, bad faith or fraud on the part of the Administrator, the Administrator will not be liable to the Company for any loss incurred by the Company in connection with the performance by the Administrator of its obligations and duties under the Administration Agreement, and the Company agrees to indemnify the Administrator against any loss suffered by the Administrator in the performance of its obligations under the Administration Agreement save where such loss arises as a result of negligence, wilful misconduct, bad faith or fraud on the part of the Administrator.

In calculating the Net Asset Value, the Administrator shall not be liable for any loss suffered by the Company by reason of any error in the calculation of the Net Asset Value resulting from any inaccuracy in the information provided by any pricing service. The Administrator shall use reasonable endeavours to verify any pricing information supplied by the Investment Manager or any connected person thereof (including a connected person who is a broker, market maker or other intermediary). However, in certain circumstances it may not be possible or practicable for the Administrator to verify such information and, in such circumstances, the Administrator shall not be liable for any loss suffered by the Company by reason of any error in the calculation of the Net Asset Value resulting from any inaccuracy in the information provided by the Investment Manager or its delegates. In circumstances where the Administrator is directed by the Investment Manager or its delegates to use particular pricing procedures, brokers, market makers or other intermediaries, the Administrator shall not be liable for any loss suffered by the Company by reason of any error in the calculation of the Net Asset Value resulting from any inaccuracy in the information provided by such pricing services, brokers, market makers or other intermediaries not appointed or selected by the Administrator.

MEMORANDUM AND ARTICLES OF ASSOCIATION

The Memorandum and Articles of Association of the Company contain provisions to the following effect:

- (a) **Objects.** Clause 2 of the Memorandum of Association provides that the Company's sole object is the collective investment in transferable securities and/or other liquid financial assets referred to in Regulation 68 of the Regulations of capital raised from the public operating on the principle of risk-spreading in accordance with the Regulations.
- (b) **Variation of rights**. The rights attached to any Class may, whether or not the Company is being wound up, be varied or abrogated with the consent in writing of the holders of three-fourths of the issued Shares of that Class, or with the sanction of a special resolution passed at a separate general meeting of the holders of the Shares of that Class. Any holder of Shares of the Class in question present in person or by proxy may demand a poll.
- (c) **Voting Rights.** The Articles provide that on a show of hands at a general meeting of the Company every holder of Shares present in person or by proxy shall have one vote; on a poll at a general meeting every holder of Shares who is present in person or by proxy shall have one vote in respect of each whole Share held by him.
 - The Articles further provide that on a poll of all of the holders of Shares of more than one Class for the time being the voting rights of holders shall be adjusted in a manner determined by the Directors so as to reflect the latest calculated Repurchase Price per Share of each of the Classes in question.
- (d) Change in Share Capital. The Company may from time to time by ordinary resolution increase its capital, consolidate and divide its Shares or any of them into Shares of larger amount than its existing Shares and subdivide its Shares or any of them into Shares of smaller amount or cancel any Shares not taken or agreed to be taken by any person. The Company may by special resolution from time to time reduce its share capital in any way permitted by law.
- (e) **Directors' Interests.** Provided the nature of his interest is or has been declared at the first opportunity at a meeting of the Directors or by general written notice of his interest to the Directors, a Director may enter into any contract with the Company and shall not be liable to the Company for any profit realised by any such contract or arrangement. As a general rule a Director shall not vote or be counted in the quorum present on any resolution in respect of his appointment (or the arrangement of the terms of appointment) to hold any office or place or profit with the Company or in respect of any contract or arrangement in which he is materially interested.
- (f) **Borrowing Powers**. Subject to the Regulations, the directors may exercise all the powers of the Company to borrow money (including the power to borrow for the purpose of repurchasing Shares) and hypothecate, mortgage, charge or pledge its undertaking, property and assets or any part thereof, and to issue debentures, debenture stock or other securities, whether outright or as collateral security for any debt liability or obligation of the Company.
- (g) **Retirement of Directors**. There is no provision for the retirement of Directors on their attaining a certain age.
- (h) **Transfer of Shares**. Save as provided above under "Form of Shares and Share Certificates" and "Transfer of Shares" the Shares are freely transferable and entitled to participate equally in the profits and dividends of the Fund to which they relate and in its assets upon liquidation. The Shares, which are of no par value and which must be fully paid on issue, carry no preferential or pre-emptive rights.

- (i) Dividends. The Directors may if they think fit declare such dividends, including interim dividends on the Shares or on any Class of Shares, as appear to the Directors to be justified for the relevant Fund. The Directors may satisfy any dividend due to holders of the Shares in whole or in part by distributing to them in specie any of the assets of the Company and in particular any investments to which the Company is entitled. Any dividend unclaimed after a period of six years from the date of declaration of such dividend shall be forfeited and shall revert to the Fund.
- (j) **Segregated Liability**. The Company is an umbrella fund with segregated liability between Funds and each Fund may comprise one or more Classes of Shares in the Company. The Directors may, from time to time, upon the prior approval of the Central Bank, establish further Funds by the issue of one or more separate Classes of Shares on such terms as the Directors may resolve. The Directors may from time to time, in accordance with the requirements of the Central Bank, establish one or more separate Classes of Shares within each Fund on such terms as the Directors may resolve.

The assets and liabilities of each Fund will be allocated in the following manner:

- (i) the proceeds from the issue of Shares representing a Fund shall be applied in the books of the Company to the Fund and the assets and liabilities and income and expenditure attributable thereto shall be applied to such Fund subject to the provisions of the Memorandum and Articles of Association:
- (ii) where any asset is derived from another asset, such derivative asset shall be applied in the books of the Company to the same Fund as the assets from which it was derived and in each valuation of an asset, the increase or diminution in value shall be applied to the relevant Fund;
- (iii) where the Company incurs a liability which relates to any asset of a particular Fund or to any action taken in connection with an asset of a particular Fund, such a liability shall be allocated to the relevant Fund, as the case may be; and
- (iv) where an asset or a liability of the Company cannot be considered as being attributable to a particular Fund, such asset or liability, subject to the approval of the Depositary, shall be allocated to all the Funds pro rata to the Net Asset Value of each Fund.

Any liability incurred on behalf of or attributable to any Fund shall be discharged solely out of the assets of that Fund, and neither the Company nor any Director, receiver, examiner, liquidator, provisional liquidator or other person shall apply, nor be obliged to apply, the assets of any such Fund in satisfaction or any liability incurred on behalf of, or attributable to, any other Fund.

There shall be implied in every contract, agreement, arrangement or transaction entered into by the Company the following terms, that:

- (i) the party or parties with the Company shall not seek, whether in any proceedings or by other means whatsoever or wheresoever, to have recourse to any assets of any Fund in the discharge of all or any part of a liability which was not incurred on behalf of that Fund;
- (ii) if any party contracting with the Company shall succeed by any means whatsoever or wheresoever in having recourse to any assets of any Fund in the discharge of all or any part of a liability which was not incurred on behalf of that Fund, that party shall be liable to the Company to pay a sum equal to the value of the benefit thereby obtained by it; and

(iii) if any party contracting with the Company shall succeed in seizing or attaching by any means, or otherwise levying execution against, the assets of a Fund in respect of a liability which was not incurred on behalf of that Fund, that party shall hold those assets or the direct or indirect proceeds of the sale of such assets on trust for the Company and shall keep those assets or proceeds separate and identifiable as such trust property.

All sums recoverable by the Company shall be credited against any concurrent liability pursuant to the implied terms set out in (i) to (iii) above.

Any asset or sum recovered by the Company shall, after the deduction or payment of any costs of recovery, be applied so as to compensate the Fund.

In the event that assets attributable to a Fund are taken in execution of a liability not attributable to that Fund, and in so far as such assets or compensation in respect thereof cannot otherwise be restored to the Fund affected, the Directors, with the consent of the Depositary, shall certify or cause to be certified, the value of the assets lost to the Fund affected and transfer or pay from the assets of the Fund or Funds to which the liability was attributable, in priority to all other claims against such Fund or Funds, assets, or sums sufficient to restore the Fund affected, the value of the assets or sums lost to it.

A Fund is not a legal person separate from the Company but the Company may sue and be sued in respect of a particular Fund and may exercise the same rights of set-off, if any, as between its Funds as apply at law in respect of companies and the property of a Fund is subject to orders of the court as it would have been if it were a separate legal person.

Separate records shall be maintained in respect of each Fund.

WINDING UP

Duration of the Company

The Company continues indefinitely unless wound up in accordance with the Memorandum and Articles of Association.

Winding up procedures

On the winding up of the Company the Company's liquidator shall realise the assets of each Fund and (after satisfaction of creditors' claims) shall pay to the Shareholders a sum as near as possible equal to the Net Asset Value of the Shares held by them. The assets available for distribution among the Shareholders shall be applied in the following priority:

- (i) firstly, in payment to the Shareholders of each Class of each Fund of a sum in the Base Currency in which that Class is denominated or in any other currency selected by the liquidator as nearly as possible equal (at a rate of exchange reasonably determined by the liquidator) to the Net Asset Value of the Shares of such Class held by such holders respectively as at the date of commencement of the winding up provided that there are sufficient assets available in the relevant Fund to enable such payment to be made. In the event that, as regards any Class of Shares, there are insufficient assets available in the relevant Fund to enable such payment to be made, recourse shall be had to the assets of the Company not comprised within any of the Funds;
- (ii) secondly, in the payment to the holders of the Subscriber Shares of sums up to the amount paid thereon (plus any interest accrued) out of the assets of the Company not comprised within any Funds remaining after any recourse thereto under paragraph (i) above. In the event that there are insufficient assets as aforesaid to enable such payment in full to be made, no recourse shall be had to the assets comprised within any of the Funds;
- (iii) thirdly, in the payment to the Shareholders of any balance then remaining in the relevant Fund, such payment being made in proportion to the number of Shares held; and
- (iv) fourthly, in the payment to the Shareholders of any balance then remaining and not comprised within any of the Funds, such payment being made in proportion to the value of each Fund and within each Fund to the value of each Class and in proportion to the Net Asset Value per Share.

On winding up, the liquidator may at his discretion with the approval of the Shareholders divide among the Shareholders of the Company in specie the whole or any part of the assets of the Company.

Termination of a Fund

The Directors may terminate any Fund by notice in writing to the Depositary if:

- (a) on any date the Net Asset Value of a Fund shall be less than such amount as may be determined by the Directors (currently US\$10,000,000); or
- (b) the relevant Fund ceases to be authorised or otherwise officially approved; or
- (c) any law should be passed which renders it illegal or in the opinion of the Directors impracticable or inadvisable to continue the relevant Fund; or
- (d) if so determined by the Directors, provided that not less than twenty one days' notice in writing has been given to the holders of the Shares of the Fund.

The Directors may terminate all of the Funds if the total Net Asset Value of the Funds is less than US\$25,000,000. The Directors will give notice of termination of a Fund to the Shareholders of such Fund and by such notice shall fix the date at which such termination is to take effect, which date shall be for such period after the service of such notice as the Directors shall at their absolute discretion determine.

Where a redemption of Shares would result in the number of Shareholders falling below three or such other minimum number stipulated by statute or where a redemption of Shares would result in the issued share capital of the Company falling below such minimum amount as the Company may be obliged to maintain pursuant to applicable law, the Company may defer the redemption of the minimum number of Shares sufficient to ensure compliance with applicable law. The redemption of such Shares will be deferred until the Company is wound up or until the Company procures the issue of sufficient Shares to ensure that the redemption can be effected. The Company shall be entitled to select the Shares for deferred redemption in such manner as it may deem to be fair and reasonable and as may be approved by the Depositary.

Unclaimed proceeds

The proceeds of a winding-up of the Company or the termination and/or revocation of a Fund are held in an Umbrella Cash Collection Account and the Company will make all reasonable efforts to ensure that such proceeds are paid to Shareholders pro rata to their interests in the relevant Fund, however this is subject to compliance with applicable regulations, including as regards anti-money laundering. The Depositary will be responsible for safe-keeping and oversight of such proceeds in the relevant Umbrella Cash Collection Account, and for ensuring that the relevant amounts in the Umbrella Cash Collection Account are attributable to the appropriate Funds. The Company and the Depositary have agreed an operating procedure in respect of the Umbrella Cash Collection Accounts. For details, please refer to the sub-section headed "Subscription and Redemption Collection Account" under the section headed "BUYING, SELLING AND SWITCHING SHARES" above. Please also refer to the risk factor headed "A17. Operation of the Umbrella Cash Accounts" in the section headed "RISK FACTORS" above for the risks associated with the proceeds of a winding-up of the Company or termination and/or revocation of a Fund in the Umbrella Cash Collection Account before such proceeds are paid to the relevant Shareholders. In the event that such proceeds are unclaimed or, despite its reasonable efforts, the Company is unable to pay them to the relevant Shareholders, the Company will act in accordance with the regulatory requirements applicable at that time. In particular, such unclaimed proceeds may at the expiration of twelve months from the date upon which the same were payable be paid into court (subject to the right of the Depositary to deduct therefrom any expenses it may incur in making such payment) or dealt with by such other means as the Directors in their absolute discretion consider reasonable, subject to the regulatory requirements applicable at that time. For instance, if permitted by the applicable regulatory requirements and subject to the relevant provisions in the Articles of Association, the Company may pay such proceeds (i) to the remaining Funds of the Company (in the case of termination and/or revocation of a Fund or Funds) or (ii) if there are no remaining Funds of the Company (in the case of winding-up of the Company) and if the amount involved renders it practicable, to the other Shareholders in the relevant Fund or (iii) failing that, to a charity of the Company's choosing.

APPENDIX 1 - INVESTMENT OBJECTIVES, POLICIES AND RISKS OF THE FUNDS

Goal of the Funds

The Company is designed to provide investors with a specialist investment programme by offering investors various Funds each with different investment objectives and policies. Each Fund employs its own strategy and has its own risk/reward profile. As you could lose money by investing in the Funds, be sure to read all risk disclosures carefully before investing. For more details, please refer to the section headed "Risk factors" above.

The investment objectives and any material change of the investment policies of each Fund may be altered with the approval of its Shareholders by way of an ordinary resolution passed at a general meeting or by way of a written resolution of all of the Shareholders of the Fund. In the event of a change of investment objective and/or change of investment policies reasonable notification will be provided to enable Shareholders to request the repurchase of their Shares prior to implementation of the change.

EQUITY FUNDS

The investment objective of the First Sentier Asian Property Securities Fund, the First Sentier Global Listed Infrastructure Fund, the First Sentier Global Property Securities Fund and the First Sentier Responsible Listed Infrastructure Fund is to achieve a total investment return consistent with income and long term capital growth. The investment objective of each of the other Equity Funds is to achieve long term capital appreciation. Each of the Equity Funds invests primarily in equity and equity-related securities (including warrants, preference shares, rights issues, convertible bonds, depository receipts such as ADR and GDR, equity linked or participation notes) that are listed, traded or dealt on Regulated Markets, provided that each Fund may not invest more than 15% of its Net Asset Value in aggregate in warrants or equity linked or participation notes. Each of the Equity Funds may invest up to 10% of its Net Asset Value in transferable securities that are not listed, traded or dealt in on Regulated Markets.

Each of the Equity Funds may invest up to 10% of its Net Asset Value in open-ended collective investment schemes (including exchange traded funds). These collective investment schemes will be established as UCITS under the UCITS Directive in any EU member state or as AIFs which satisfy the requirements of Regulation 68(e) of the Regulations and guidance issued pursuant thereto by the Central Bank. As the Equity Funds may invest in warrants, it is recommended that an investment in these Funds should not constitute a substantial proportion of an investor's portfolio and may not be appropriate for all investors.

The Equity Funds may invest cash balances in short-term securities listed, traded or dealt in on a Regulated Market. The short-term securities in which the Funds may invest will include securities such as commercial paper, certificates of deposit, treasury bills and bankers' acceptances all rated above investment grade or in the opinion of the Investment Manager or Sub-Investment Manager to be of comparable quality. For defensive purposes where necessary to protect investor value during periods of perceived uncertainty and volatility (e.g. market crash or major financial crisis), the Funds, with the exception of the FSSA All China Fund, may also hold all or part of its assets in fixed or floating rate corporate and/or government debt securities, asset backed and mortgage backed securities which must be rated at least investment grade or in the opinion of the Investment Manager or Sub-Investment Manager to be of comparable quality and which are listed, traded or dealt in on a Regulated Market. It is currently intended that the investment of each Fund in asset-backed securities and/or mortgage-backed securities (if any) will be less than 30% of its Net Asset Value, with the exception of the FSSA All China Fund which will not invest in such securities.

The following Equity Funds may invest more than 20% of their Net Asset Value in the securities of issuers located in Emerging Markets.

FSSA All China Fund

FSSA Asian Equity Plus Fund

FSSA Asian Growth Fund

FSSA Asia Focus Fund

FSSA Asia Opportunities Fund

FSSA Asia Pacific All Cap Fund

First Sentier Asian Property Securities Fund

FSSA China A Shares Fund

FSSA China Focus Fund

FSSA China Growth Fund

FSSA Global Emerging Markets Focus Fund

First Sentier Global Property Securities Fund

First Sentier Global Resources Fund

FSSA Greater China Growth Fund

FSSA Hong Kong Growth Fund

FSSA Indian Subcontinent Fund

FSSA ASEAN All Cap Fund

Stewart Investors Asia Pacific and Japan Sustainability Fund

Stewart Investors Asia Pacific Leaders Sustainability Fund

Stewart Investors Asia Pacific Sustainability Fund

Stewart Investors European Sustainability Fund

Stewart Investors Global Emerging Markets Leaders Fund

Stewart Investors Global Emerging Markets Leaders Sustainability Fund

Stewart Investors Global Emerging Markets Sustainability Fund

Stewart Investors Indian Subcontinent Sustainability Fund

Stewart Investors Latin America Fund

Stewart Investors Worldwide Equity Fund

Stewart Investors Worldwide Leaders Sustainability Fund

Stewart Investors Worldwide Sustainability Fund

Investors should note that those Equity Funds that may invest more than 20% of their Net Asset Value in Emerging Markets should not constitute a substantial proportion of an investor's portfolio and may not be appropriate for all investors.

In determining whether an investment reflects a particular objective or policy in a geographic region or market, the Investment Manager will consider not only the principal trading market for the stock or place of incorporation of the issuer but also the location of its principal activities and business interests, source of revenue and location of its substantial assets. Investments may be selected on an individual basis by a dedicated team of portfolio managers within the Investment Manager using a "bottom up" approach (taking into account factors such as historic and expected returns, historic and expected volatility and liquidity) and drawing upon the research of the Investment Manager to assess the prospects for the investment.

Each of the Equity Funds may employ a portion of its assets in futures contracts, options, non-deliverable options, forward currency transactions, non-deliverable forwards, swaps, interest rate swaps, zero-coupon swaps, currency swaps, contracts for difference and credit default swaps for the purposes of efficient portfolio management and to hedge against exchange rate risk under the conditions and limitations as laid down by the Central Bank. Certain instruments in which the Equity Funds may invest, such as equity linked or participation notes, may contain an embedded derivative component. The Equity Funds will use financial derivative instruments and will be leveraged, however, to the extent that the Equity Funds are leveraged, the limits described in Appendix 4 under the heading "Cover Requirements" will apply. Global exposure will be measured using the commitment approach and such exposure cannot exceed 100% of the Net Asset Value of the Fund. The Equity Funds current exposure to leverage will vary between low exposure, medium exposure and high exposure, with low exposure being less than 25% of the Fund's Net Asset Value and high exposure being more than 60% of the Fund's Net Asset Value. As an indication based on the

use of leverage up to 31 May 2020 all of the Equity Funds fall in the low exposure category.

Financial derivative instruments, in general, involve special risks and costs and may result in losses to a Fund. A fuller description of the risks associated with financial derivative instruments is set out in the section entitled "Risk Factors".

A Fund may invest in the Shares of another Fund provided that that Fund does not hold shares in other funds. Where such an investment is made, the Fund which is making the investment may not charge subscription, conversion or redemption fees on account of its investment in the Shares of the other Fund. In addition, the investing Fund may not charge the annual management fee charged by the Investment Manager in respect of that portion of its assets invested in the other Fund.

The REITs in which a Fund may invest must be subject to corporate governance mechanisms which apply to companies or which are equivalent to those that apply to companies, must be managed by an entity which is subject to national regulation for the purpose of investor protection and whose shares or units must be transferable securities listed, traded or dealt in on a Regulated Market. Issuers that will qualify for investment principally engage in the ownership, management, financing, purchase and sale of land and residential, commercial or industrial real estate.

Investing in China

Chinese Stock Exchanges:

The Chinese Stock Exchanges (which currently comprise the two stock exchanges in the PRC, the Shanghai Stock Exchange and Shenzhen Stock Exchange) are supervised by the CSRC and are highly automated with trading and settlement executed electronically. The Chinese Stock Exchanges are less liquid and developed, and more volatile than the major securities markets in the United States, United Kingdom and in other western countries. The Chinese Stock Exchanges divide listed shares into two classes: China A Shares and China B Shares for different currency denominations. Companies whose shares are traded on the Chinese Stock Exchanges that are incorporated in the PRC may issue both China A Shares and China B Shares. China A Shares and China B Shares may both be listed on either of the Chinese Stock Exchanges. Both classes of shares represent an ownership interest comparable to a share of common stock and all shares are entitled to substantially the same rights and benefits associated with ownership.

Exposure to China A Shares:

Each of the Equity Funds as listed in the table below may invest in China A Shares, either directly (through QFII/RQFII or the Stock Connects) or indirectly by way of access products or instruments (equity linked notes or participation notes listed on a Recognised Market worldwide) or funds investing in China A Shares.

Each of the Equity Funds may not invest more than 15% of its Net Asset Value in aggregate in warrants or equity linked or participation notes. Each of the Equity Funds may invest up to 10% of its Net Asset Value in transferable securities that are not listed, traded or dealt in on Regulated Markets.

An Equity Fund's investment in listed equity linked or participation notes is subject to a limit of 15% of the net assets of the Fund.

In addition, such notes will be issued by institutions that have obtained the QFII/RQFII status.

The table below details which Equity Funds may invest directly or indirectly in China A Shares, and their maximum exposure, as a percentage of an Equity Fund's NAV.

Fund	Maximum instrumen	exposure t	Total maximum exposure to China		
	QFII/RQF	Stock Connects	Equity linked or partici- pation notes	Open ended collective investment schemes	A Shares
FSSA All China	100%	100%	15%	10%	100%
Fund FSSA Asian Equity Plus Fund	50%	50%	15%	10%	50%
FSSA Asian Growth Fund	50%	50%	15%	10%	50%
FSSA Asia Focus Fund	50%	50%	15%	10%	50%
FSSA Asia Opportunities Fund	50%	50%	15%	10%	50%
FSSA Asia Pacific All Cap Fund	50%	50%	15%	10%	50%
FSSA China A Shares Fund	100%	100%	15%	10%	100%
FSSA China Focus Fund	Less than 70%	100%	15%	10%	100%
FSSA China Growth Fund	Less than 70%	100%	15%	10%	100%
FSSA Global Emerging Markets Focus Fund	50%	50%	15%	10%	50%
FSSA Greater China Growth Fund	Less than 70%	100%	15%	10%	100%
FSSA Hong Kong Growth Fund	0%	30%	15%	10%	30%
FSSA ASEAN All Cap Fund	Less than 30%	Less than 30%	15%	10%	Less than 30%
Stewart Investors Asia Pacific and Japan Sustainability Fund	50%	50%	15%	10%	50%
Stewart Investors Asia Pacific Leaders Sustainability Fund	50%	50%	15%	10%	50%
Stewart Investors Asia Pacific Sustainability Fund	50%	50%	15%	10%	50%
Stewart Investors Global Emerging Markets Leaders Fund	50%	50%	15%	10%	50%
Stewart Investors Global Emerging	50%	50%	15%	10%	50%

Markets Leaders Sustainability Fund					
Stewart Investors Global Emerging Markets Sustainability Fund	50%	50%	15%	10%	50%
Stewart Investors Worldwide Equity Fund	50%	50%	15%	10%	50%
Stewart Investors Worldwide Leaders Sustainability Fund	50%	50%	15%	10%	50%
Stewart Investors Worldwide Sustainability Fund	50%	50%	15%	10%	50%

China B Shares:

China B Shares are traded on the Chinese Stock Exchanges in Hong Kong Dollars and US Dollars, respectively. China B Shares were originally intended to be available only to foreign individual and institutional investors. However, China B Shares are also available to domestic individual investors who trade through foreign currency accounts.

All of the Equity Funds (except the FSSA Indian Subcontinent Fund, FSSA Japan Equity Fund, First Sentier Global Resources Fund, First Sentier Global Listed Infrastructure Fund, First Sentier Global Property Securities Fund, First Sentier Asian Property Securities Fund, the Stewart Investors European Sustainability Fund and the FSSA ASEAN All Cap Fund) may invest up to 10% of their NAV directly in China B Shares through the Chinese Stock Exchanges.

SFDR Disclosures

Pursuant to the SFDR, the Company is obliged to disclose certain information depending on the type of Fund, as follows:

- the manner in which Sustainability Risks are integrated into investment decisions and the results of the assessment of the likely impacts of Sustainability Risks on the returns of Fund ("Article 6 Disclosures");
- if relevant, information on how the promotion of environmental or social characteristics is met and, if an index is used as a reference, information on whether and how this index is consistent with those characteristics ("Article 8 Disclosures"); and
- if relevant, an explanation on how an objective of Sustainable Investment is to be attained or, if any index is used as a reference, information on how the index is aligned with that objective and how the index differs from a broad market index ("Article 9 Disclosures").

These disclosures are set out for the Equity Funds in **Appendix 9** as follows:

Equity Fund	Disclosure(s)
FSSA All China Fund	Article 6 and Article 8
FSSA Asian Equity Plus Fund	Article 6 and Article 8
FSSA Asian Growth Fund	Article 6 and Article 8
FSSA Asia Focus Fund	Article 6 and Article 8
FSSA Asia Opportunities Fund	Article 6 and Article 8
FSSA Asia Pacific All Cap Fund	Article 6 and Article 8
First Sentier Asian Property Securities Fund	Article 6 and Article 8
FSSA China A Shares Fund	Article 6 and Article 8
FSSA China Focus Fund	Article 6 and Article 8
FSSA China Growth Fund	Article 6 and Article 8
FSSA Global Emerging Markets Focus Fund	Article 6 and Article 8
First Sentier Global Listed Infrastructure Fund	Article 6 and Article 8
First Sentier Global Property Securities Fund	Article 6 and Article 8
FSSA Greater China Growth Fund	Article 6 and Article 8
FSSA Hong Kong Growth Fund	Article 6 and Article 8
FSSA Indian Subcontinent Fund	Article 6 and Article 8
FSSA Japan Equity Fund	Article 6 and Article 8
FSSA ASEAN All Cap Fund	Article 6 and Article 8
First Sentier Responsible Listed Infrastructure Fund	Article 6 and Article 9
Stewart Investors Asia Pacific and Japan Sustainability Fund	Article 6 and Article 9
Stewart Investors Asia Pacific Leaders Sustainability Fund	Article 6 and Article 9
Stewart Investors Asia Pacific Sustainability Fund	Article 6 and Article 9
Stewart Investors European Sustainability Fund	Article 6 and Article 9
Stewart Investors Global Emerging Markets Leaders Fund	Article 6
Stewart Investors Global Emerging Markets Leaders Sustainability Fund	Article 6 and Article 9
Stewart Investors Global Emerging Markets Sustainability Fund	Article 6 and Article 9
Stewart Investors Latin America Fund	Article 6
Stewart Investors Indian Subcontinent Sustainability Fund	Article 6 and Article 9
Stewart Investors Worldwide Leaders Sustainability Fund	Article 6 and Article 9
Stewart Investors Worldwide Sustainability Fund	Article 6 and Article 9

SFDR disclosures are not provided for the First Sentier Global Resources Fund, or the Stewart Investors Worldwide Equity Fund, as those Funds are terminating.

Profile of a Typical Investor

The following Funds are designed for investors seeking capital growth over the long term and who are prepared to accept at least a moderate level of volatility:

- FSSA All China Fund
- FSSA Asia Focus Fund
- FSSA Asia Pacific All Cap Fund
- FSSA Asian Growth Fund
- FSSA China Focus Fund
- FSSA Global Emerging Markets Focus
 Fund
- FSSA Greater China Growth Fund
- FSSA Indian Subcontinent Fund
- FSSA ASEAN All Cap Fund
- Stewart Investors Asia Pacific and Japan
 Sustainability Fund
- Stewart Investors Asia Pacific Sustainability Fund
- Stewart Investors Global Emerging Markets
 Leaders Fund

- FSSA Asia Opportunities Fund
- FSSA Asian Equity Plus Fund
- FSSA China A Shares Fund
- FSSA China Growth Fund
- First Sentier Global Resources Fund
- FSSA Hong Kong Growth Fund
- FSSA Japan Equity Fund
- Stewart Investors Asia Pacific Leaders Sustainability Fund
- Stewart Investors European Sustainability Fund
 - Stewart Investors Global Emerging Markets Leaders Sustainability Fund

- Stewart Investors Global Emerging Markets Sustainability Fund
- Stewart Investors Latin America Fund
- Stewart Investors Worldwide Leaders Sustainability Fund
- Stewart Investors Worldwide Sustainability Fund
- Stewart Investors Indian Subcontinent Sustainability Fund
- Stewart Investors Worldwide Equity Fund

The following Funds are designed for investors seeking income and capital growth over the long term and who are prepared to accept at least a moderate level of volatility:

- Fund
- First Sentier Global Property Securities Fund
- First Sentier Asian Property Securities First Sentier Global Listed Infrastructure Fund
 - First Sentier Responsible Listed Infrastructure Fund

Information for Distributors

Distributors will find information regarding the manufacturer's product assessment under Article 24(2) of Directive 2014/65/EU on Markets In Financial Instruments via the Company's website www.firstsentierinvestors.com/informationfordistributors.

German Investment Tax Act

The following Funds will invest continuously more than 50% of their Net Asset Value into Equity Participations (as per section 2(8) of the InvTA) as applicable from 1 January 2018 on) and therefore intend to qualify as Equity Funds in terms of sec. 2(6) of the InvTA.

- FSSA All China Fund
- FSSA Asian Equity Plus Fund
- FSSA Asian Growth Fund
- FSSA Asia Opportunities Fund
- FSSA Asia Pacific All Cap Fund
- **FSSA Asia Focus Fund**
- FSSA China A Shares Fund
- FSSA China Focus Fund
- **FSSA China Growth Fund**
- FSSA Global Emerging Markets Focus Fund
- First Sentier Global Listed Infrastructure Fund
- FSSA Greater China Growth Fund
- FSSA Hong Kong Growth Fund
- **FSSA Indian Subcontinent Fund**
- FSSA Japan Equity Fund
- FSSA ASEAN All Cap Fund
- First Sentier Responsible Listed Infrastructure Fund
- Stewart Investors Asia Pacific and Japan Sustainability Fund
- Stewart Investors Asia Pacific Leaders Sustainability Fund
- Stewart Investors Asia Pacific Sustainability Fund
- Stewart Investors European Sustainability Fund
- Stewart Investors Global Emerging Markets Leaders Fund
- Stewart Investors Global Emerging Markets Leaders Sustainability Fund
- Stewart Investors Global Emerging Markets Sustainability Fund
- Stewart Investors Latin America Fund
- Stewart Investors Indian Subcontinent Sustainability Fund
- Stewart Investors Worldwide Equity Fund

- Stewart Investors Worldwide Leaders Sustainability Fund
- Stewart Investors Worldwide Sustainability Fund

Corporate actions, subscriptions/redemptions and market movements may temporarily cause a Fund not to meet the "Equity Participation"-ratio set out above. In such a case, the respective Fund will take possible and reasonable measures to re-establish the indicated investment level without undue delay after getting knowledge of the shortfall.

Please see the Taxation section for further information on the application of the InvTA.

FSSA All China Fund

Investment Objective:

The investment objective of the Fund is to achieve long term capital appreciation.

Investment Policy:

The Fund invests primarily (at least 70% of its Net Asset Value) in equity or equity-related securities issued by companies with either assets in, or revenues derived from the People's Republic of China that are listed, traded or dealt in on Regulated Markets worldwide.

The Fund is not subject to any limitation on the portion of its Net Asset Value that may be invested in any sector or any limitation on the market capitalisation of the companies in which it may invest.

Up to 100% of the Fund's Net Asset Value may be invested in China A Shares including those listed on the ChiNext and/or STAR Boards (whether directly through the QFII/RQFII or the Stock Connects, and/or indirectly through equity linked or participation notes and collective investment schemes).

The Fund's maximum exposure to China B Shares (through direct investment) will not exceed 10% of the Fund's Net Asset Value.

The Fund seeks to invest through a process driven by bottom-up fundamental company analysis. The majority of research utilised by the Investment Manager is internal and proprietary (external research may be used to support internal research or as a source of investment ideas to be investigated internally). The Fund seeks to identify high-quality companies to invest in for the long-term, with particular focus on the quality of management (e.g. how management remuneration is structured, attitude to risk, whether management makes decisions in a risk-conscious manner, integrity, attitude to environmental and social impacts, corporate governance, long-term performance, and alignment with minority shareholders), the strength of the franchise (e.g. barriers to entry), the structure of the balance sheet, the long-term growth prospects of the company and the market valuation accorded to the company. In particular, the focus is on companies where it is believed that the market has incorrectly priced future growth potential. Such companies have the following attributes: (i) very high quality in terms of management, franchise and financials; (ii) sustainable long-term earnings and cash flow per share growth rates; and (iii) share price valuations which do not already reflect the above.

The Fund may only use FDIs for purposes of hedging and efficient portfolio management. It is not intended that the Fund will avail of the opportunity to invest in FDIs for investment purposes.

Benchmark information:

The Fund is actively managed meaning that the Investment Manager uses its expertise to pick investments rather than tracking the allocation and therefore the performance of the benchmark. The Fund's performance is compared against the value of the following benchmark: MSCI China All Shares Index.

The benchmark is not used to limit or constrain how the Fund's portfolio is constructed, nor is it part of a target set for the Fund's performance to match or exceed. The benchmark has been identified as a means by which investors can compare the Fund's performance and has been chosen because its constituents most closely represent the scope of the Fund's investable assets.

A majority of the Fund's assets could be components of the benchmark. The Investment Manager has discretion within the Fund's investment policy to invest away from the benchmark and sector requirements, and without regard to the weighting of benchmark assets, in order to take advantage of specific investment opportunities. The investment strategy of the Fund does not restrict the extent to which the portfolio holdings may deviate from the benchmark.

The MSCI China All Shares Index captures large and mid-cap representation across China Ashares, B-shares, H-shares, Red-chips, P-chips and foreign listings (e.g. ADRs).

FSSA Asian Equity Plus Fund

Investment Policy:

The Fund invests primarily (at least 70% of its Net Asset Value) in equity securities or equity-related securities of companies that are listed, or have their registered offices in, or conduct a majority of their economic activity in the Asia Pacific region (excluding Japan). Such companies will be selected on the basis of their potential dividend growth and long term capital appreciation.

The Investment Manager will select investments which it believes offer the potential for dividend growth and price appreciation.

The Fund is not subject to any limitation on the portion of its Net Asset Value that may be invested in any one or more Emerging Markets in the Asia Pacific region (excluding Japan), any sector or any limitation on the market capitalisation of the companies in which it may invest.

Although the Fund has a regional investment universe, the securities selected for investment based on the Investment Manager's approach may at times result in a portfolio that is concentrated in certain countries.

The Fund's maximum exposure to China A Shares including those listed on the ChiNext and/or STAR Boards (whether directly through the QFII/RQFII, or the Stock Connects, and/or indirectly through equity linked or participation notes and collective investment schemes) will not exceed 50% of the Fund's Net Asset Value.

The Fund's maximum exposure to China B Shares (through direct investment) will not exceed 10% of the Fund's Net Asset Value.

The Fund may only use FDIs for purposes of hedging and efficient portfolio management. It is not intended that the Fund will avail of the opportunity to invest in FDIs for investment purposes.

Benchmark information:

The Fund is actively managed meaning that the Investment Manager uses its expertise to pick investments rather than tracking the allocation and therefore the performance of the benchmark. The Fund's performance is compared against the value of the following benchmark: MSCI AC Asia Pacific ex Japan Index.

The benchmark is not used to limit or constrain how the Fund's portfolio is constructed, nor is it part of a target set for the Fund's performance to match or exceed. The benchmark has been identified as a means by which investors can compare the Fund's performance and has been chosen because its constituents most closely represent the scope of the Fund's investable assets.

A majority of the Fund's assets could be components of the benchmark. The Investment Manager has discretion within the Fund's investment policy to invest away from the benchmark and sector requirements, and without regard to the weighting of benchmark assets, in order to take advantage of specific investment opportunities. The investment strategy of the Fund does not restrict the extent to which the portfolio holdings may deviate from the benchmark.

The MSCI AC Asia Pacific ex Japan Index captures large and mid-cap representation across 4 of 5 developed markets countries (excluding Japan) and 9 Emerging Markets countries in the Asia Pacific region.

FSSA Asian Growth Fund

Investment Policy:

The Fund invests primarily (at least 70% of its Net Asset Value) in equity securities or equity-related securities of companies that are listed, or have their registered offices in, or conduct a majority of their economic activity in Asia (excluding Australia, Japan and New Zealand).

The Fund is not subject to any limitation on the portion of its Net Asset Value that may be invested in any one or more Emerging Markets in Asia (excluding Australia, Japan and New Zealand), any sector, or any limitation on the market capitalisation of the companies in which it may invest.

Although the Fund has a regional investment universe, the securities selected for investment based on the Investment Manager's approach may at times result in a portfolio that is concentrated in certain countries.

The Fund's maximum exposure to China A Shares including those listed on the ChiNext and/or STAR Boards (whether directly through the QFII/RQFII or the Stock Connects, and/or indirectly through equity linked or participation notes and collective investment schemes) will not exceed 50% of the Fund's Net Asset Value.

The Fund's maximum exposure to China B Shares (through direct investment) will not exceed 10% of the Fund's Net Asset Value.

The Fund may only use FDIs for purposes of hedging and efficient portfolio management. It is not intended that the Fund will avail of the opportunity to invest in FDIs for investment purposes.

Benchmark information:

The Fund is actively managed meaning that the Investment Manager uses its expertise to pick investments rather than tracking the allocation and therefore the performance of the benchmark. The Fund's performance is compared against the value of the following benchmark: MSCI AC Asia ex Japan Index.

The benchmark is not used to limit or constrain how the Fund's portfolio is constructed, nor is it part of a target set for the Fund's performance to match or exceed. The benchmark has been identified as a means by which investors can compare the Fund's performance and has been chosen because its constituents most closely represent the scope of the Fund's investable assets.

A majority of the Fund's assets could be components of the benchmark. The Investment Manager has discretion within the Fund's investment policy to invest away from the benchmark and sector requirements, and without regard to the weighting of benchmark assets, in order to take advantage

of specific investment opportunities. The investment strategy of the Fund does not restrict the extent to which the portfolio holdings may deviate from the benchmark.

The MSCI AC Asia ex Japan Index captures large and mid-cap representation across 2 of 3 developed markets countries (excluding Japan) and 9 Emerging Markets countries in Asia.

FSSA Asia Focus Fund

Investment Policy:

The Fund invests primarily (at least 70% of its Net Asset Value) in a diversified portfolio of large and mid-capitalisation equity securities or equity-related securities of companies established or having significant operations in the Asia Pacific region (excluding Japan) and are listed, traded or dealt in on Regulated Markets worldwide.

Large and mid-capitalisation companies are currently defined for the purposes of this policy as companies with a minimum market capitalisation of US\$1 billion at the time of investment. The Investment Manager may review this definition as considered appropriate as a result of changes in the relevant market.

The Fund is not subject to any limitation on the portion of its Net Asset Value that may be invested in any one or more Emerging Markets in the Asia Pacific region (excluding Japan) or any sector.

Although the Fund has a regional investment universe, the securities selected for investment based on the Investment Manager's approach may at times result in a portfolio that is concentrated in certain countries.

The Fund's maximum exposure to China A Shares including those listed on the ChiNext and/or STAR Boards (whether directly through the QFII/RQFII or the Stock Connects, and/or indirectly through equity linked or participation notes and collective investment schemes) will not exceed 50% of the Fund's Net Asset Value.

The Fund's maximum exposure to China B Shares (through direct investment) will not exceed 10% of the Fund's Net Asset Value.

The Fund may only use FDIs for purposes of hedging and efficient portfolio management. It is not intended that the Fund will avail of the opportunity to invest in FDIs for investment purposes.

Benchmark information:

The Fund is actively managed meaning that the Investment Manager uses its expertise to pick investments rather than tracking the allocation and therefore the performance of the benchmark. The Fund's performance is compared against the value of the following benchmark: MSCI AC Asia Pacific ex Japan Index.

The benchmark is not used to limit or constrain how the Fund's portfolio is constructed, nor is it part of a target set for the Fund's performance to match or exceed. The benchmark has been identified as a means by which investors can compare the Fund's performance and has been chosen because its constituents most closely represent the scope of the Fund's investable assets.

A majority of the Fund's assets could be components of the benchmark. The Investment Manager has discretion within the Fund's investment policy to invest away from the benchmark and sector requirements, and without regard to the weighting of benchmark assets, in order to take advantage of specific investment opportunities. The investment strategy of the Fund does not restrict the extent to which the portfolio holdings may deviate from the benchmark.

The MSCI AC Asia Pacific ex Japan Index captures large and mid-cap representation across 4 of 5 developed markets countries (excluding Japan) and 9 Emerging Markets countries in the Asia Pacific region.

FSSA Asia Opportunities Fund

Investment Policy:

The Fund invests primarily (at least 70% of its Net Asset Value) in equity securities or equity-related securities (such as preference shares, rights issues and warrants) of companies that are listed, or have their registered offices in, or conduct a majority of their economic activity in the Asian Region (excluding Australia, New Zealand and Japan).

The Fund is not subject to any limitation on the portion of its Net Asset Value that may be invested in any one or more Emerging Markets in the Asian Region (excluding Australia, New Zealand and Japan), any sector or any limitation on the market capitalisation of the companies in which it may invest.

Although the Fund has a regional investment universe, the securities selected for investment based on the Investment Manager's approach may at times result in a portfolio that is concentrated in certain countries.

The Fund's maximum exposure to China A Shares including those listed on the ChiNext and/or STAR Boards (whether directly through the QFII/RQFII or the Stock Connects, and/or indirectly through equity linked or participation notes and collective investment schemes) will not exceed 50% of the Fund's Net Asset Value

The Fund's maximum exposure to China B Shares (through direct investment) will not exceed 10% of the Fund's Net Asset Value.

The Fund may only use FDIs for purposes of hedging and efficient portfolio management. It is not intended that the Fund will avail of the opportunity to invest in FDIs for investment purposes.

Benchmark information:

The Fund is actively managed meaning that the Investment Manager uses its expertise to pick investments rather than tracking the allocation and therefore the performance of the benchmark. The Fund's performance is compared against the value of the following benchmark: MSCI AC Asia ex Japan Index.

The benchmark is not used to limit or constrain how the Fund's portfolio is constructed, nor is it part of a target set for the Fund's performance to match or exceed. The benchmark has been identified as a means by which investors can compare the Fund's performance and has been chosen because its constituents most closely represent the scope of the Fund's investable assets.

A majority of the Fund's assets could be components of the benchmark. The Investment Manager has discretion within the Fund's investment policy to invest away from the benchmark and sector requirements, and without regard to the weighting of benchmark assets, in order to take advantage of specific investment opportunities. The investment strategy of the Fund does not restrict the extent to which the portfolio holdings may deviate from the benchmark.

The MSCI AC Asia ex Japan Index captures large and mid-cap representation across 2 of 3 developed markets countries (excluding Japan) and 9 Emerging Markets countries in Asia.

FSSA Asia Pacific All Cap Fund

Investment Policy:

The Fund invests primarily (at least 70% of its Net Asset Value) in equity securities or equity-related securities of companies established or having significant operations in the Asia Pacific region (excluding Japan) and which are listed, traded or dealt in on Regulated Markets worldwide.

The Fund is not subject to any limitation on the portion of its Net Asset Value that may be invested in any one or more Emerging Markets in the Asia Pacific region (excluding Japan), any sector or any limitation on the market capitalisation of the companies in which it may invest.

Although the Fund has a regional investment universe, the securities selected for investment based on the Investment Manager's approach may at times result in a portfolio that is concentrated in certain countries.

The Fund may invest less than 30% of its Net Asset Value in equity securities which are not described above and which are listed, traded or dealt in on Regulated Markets worldwide.

The Fund's maximum exposure to China A Shares including those listed on the ChiNext and/or STAR Boards (whether directly through the QFII/RQFII or the Stock Connects, and/or indirectly through equity linked or participation notes and collective investment schemes) will not exceed 50% of the Fund's Net Asset Value.

The Fund's maximum exposure to China B Shares (through direct investment) will not exceed 10% of the Fund's Net Asset Value.

The Fund may only use FDIs for purposes of hedging and efficient portfolio management. It is not intended that the Fund will avail of the opportunity to invest in FDIs for investment purposes.

Benchmark information:

The Fund is actively managed meaning that the Investment Manager uses its expertise to pick investments rather than tracking the allocation and therefore the performance of the benchmark. The Fund's performance is compared against the value of the following benchmark: MSCI AC Asia Pacific ex Japan Index.

The benchmark is not used to limit or constrain how the Fund's portfolio is constructed, nor is it part of a target set for the Fund's performance to match or exceed. The benchmark has been identified as a means by which investors can compare the Fund's performance and has been chosen because its constituents most closely represent the scope of the Fund's investable assets.

A majority of the Fund's assets could be components of the benchmark. The Investment Manager has discretion within the Fund's investment policy to invest away from the benchmark and sector requirements, and without regard to the weighting of benchmark assets, in order to take advantage of specific investment opportunities. The investment strategy of the Fund does not restrict the extent to which the portfolio holdings may deviate from the benchmark.

The MSCI AC Asia Pacific ex Japan Index captures large and mid-cap representation across 4 of 5 developed markets countries(excluding Japan) and 9 Emerging Markets countries in the Asia Pacific region.

First Sentier Asian Property Securities Fund

Investment Policy:

The Fund invests primarily (at least 70% of its Net Asset Value) in a broad selection of Asian equity securities or equity-related securities issued by real estate investment trusts or companies that own, develop or manage real property and which are listed, traded or dealt in on Regulated Markets in the Asian Region.

The Fund is not subject to any limitation on the portion of its Net Asset Value that may be invested in any one or more Emerging Markets in the Asian Region or any limitation on the market capitalisation of the companies in which it may invest.

Although the Fund has a regional investment universe, the securities selected for investment based on the Investment Manager's approach may at times result in a portfolio that is concentrated in certain countries.

The Fund may only use FDIs for purposes of hedging and efficient portfolio management. It is not intended that the Fund will avail of the opportunity to invest in FDIs for investment purposes.

Benchmark information:

The Fund is actively managed meaning that the Investment Manager uses its expertise to pick investments rather than tracking the allocation and therefore the performance of the benchmark. The Fund's performance is compared against the value of the following benchmark: FTSE EPRA Nareit Developed Asia Index.

The benchmark is not used to limit or constrain how the Fund's portfolio is constructed, nor is it part of a target set for the Fund's performance to match or exceed. The benchmark has been identified as a means by which investors can compare the Fund's performance and has been chosen because its constituents most closely represent the scope of the Fund's investable assets.

A majority of the Fund's assets could be components of the benchmark. The Investment Manager has discretion within the Fund's investment policy to invest away from the benchmark and sector requirements, and without regard to the weighting of benchmark assets, in order to take advantage of specific investment opportunities. The investment strategy of the Fund does not restrict the extent to which the portfolio holdings may deviate from the benchmark.

The FTSE EPRA Nareit Developed Asia Index is a subset of the FTSE EPRA Nareit Developed Index and is designed to track the performance of listed real estate companies and REITS.

FSSA China A Shares Fund

Investment Policy:

The Fund invests primarily (at least 70% of its Net Asset Value) in equity securities or equity-related securities issued by companies with either assets in, or revenues derived from the People's Republic of China that are listed, traded or dealt in on Chinese Stock Exchanges.

The Fund is not subject to any limitation on the portion of its Net Asset Value that may be invested in any sector or any limitation on the market capitalisation of the companies in which it may invest.

Up to 100% of the Fund's Net Asset Value may be invested in China A Shares including those listed on the ChiNext and/or STAR Boards (whether directly through the QFII/RQFII or the Stock Connects, and/or indirectly through equity linked or participation notes and collective investment schemes).

The Fund's maximum exposure to China B Shares (through direct investment) will not exceed 10% of the Fund's Net Asset Value.

The Fund seeks to invest through a process driven by bottom-up fundamental company analysis. The majority of research is internal and proprietary (external research may be used to support internal research or as a source of investment ideas to be investigated internally). The objective is to identify high-quality companies to invest in for the long-term, with particular attention paying to the quality of management (e.g. how management remuneration is structured, attitude to risk and whether management makes decisions in a risk-conscious manner), the strength of the franchise

(e.g. barriers to entry), the structure of the balance sheet, the long-term growth prospects of the company and the market valuation accorded to the business. In particular, the focus is on companies where it is believed that the market has incorrectly priced future growth potential. Such companies have the following attributes: (i) very high quality in terms of management, franchise and financials; (ii) sustainable long-term earnings and cash flow per share growth rates; and (iii) share price valuations which do not already reflect the above.

The Fund may only use FDIs for purposes of hedging and efficient portfolio management. It is not intended that the Fund will avail of the opportunity to invest in FDIs for investment purposes.

Benchmark information:

The Fund is actively managed meaning that the Investment Manager uses its expertise to pick investments rather than tracking the allocation and therefore the performance of the benchmark. The Fund's performance is compared against the value of the following benchmark: MSCI China A Onshore Index.

The benchmark is not used to limit or constrain how the Fund's portfolio is constructed, nor is it part of a target set for the Fund's performance to match or exceed. The benchmark has been identified as a means by which investors can compare the Fund's performance and has been chosen because its constituents most closely represent the scope of the Fund's investable assets.

A majority of the Fund's assets could be components of the benchmark. The Investment Manager has discretion within the Fund's investment policy to invest away from the benchmark and sector requirements, and without regard to the weighting of benchmark assets, in order to take advantage of specific investment opportunities. The investment strategy of the Fund does not restrict the extent to which the portfolio holdings may deviate from the benchmark.

The MSCI China A Onshore Index captures large and mid-cap representation across China securities listed on the Shanghai and Shenzhen exchanges.

FSSA China Focus Fund

Investment Policy:

The Fund invests primarily (at least 70% of its Net Asset Value) in a concentrated portfolio of equity securities or equity-related securities of large and mid-capitalisation companies established or having significant operations in Mainland China and which are listed, traded or dealt in on Regulated Markets worldwide.

Mid-capitalisation companies are currently defined for the purposes of this policy as companies with a minimum investible market cap (free float) of US\$ 1 billion at the time of investment. Larger capitalisation companies are currently defined for the purposes of this policy as companies with a minimum investible market cap (free float) of US\$3 billion at the time of investment. The Investment Manager may review this definition as considered appropriate.

The Fund is not subject to any limitation on the portion of its Net Asset Value that may be invested in any sector.

The Fund's maximum exposure to China A Shares including those listed on the ChiNext and/or STAR Boards (whether directly through the QFII/RQFII or the Stock Connects, and/or indirectly through equity linked or participation notes and collective investment schemes) will not exceed 100% of the Fund's Net Asset Value.

Direct investment in China A Shares through the QFII/RQFII is limited to less than 70% of the Fund's Net Asset Value.

The Fund's maximum exposure to China B Shares (through direct investment) will not exceed 10% of the Fund's Net Asset Value.

The Fund may only use FDIs for purposes of hedging and efficient portfolio management. It is not intended that the Fund will avail of the opportunity to invest in FDIs for investment purposes.

Benchmark information:

The Fund is actively managed meaning that the Investment Manager uses its expertise to pick investments rather than tracking the allocation and therefore the performance of the benchmark. The Fund's performance is compared against the value of the following benchmark: MSCI China Index.

The benchmark is not used to limit or constrain how the Fund's portfolio is constructed, nor is it part of a target set for the Fund's performance to match or exceed. The benchmark has been identified as a means by which investors can compare the Fund's performance and has been chosen because its constituents most closely represent the scope of the Fund's investable assets.

A majority of the Fund's assets could be components of the benchmark. The Investment Manager has discretion within the Fund's investment policy to invest away from the benchmark and sector requirements, and without regard to the weighting of benchmark assets, in order to take advantage of specific investment opportunities. The investment strategy of the Fund does not restrict the extent to which the portfolio holdings may deviate from the benchmark.

The MSCI China Index captures large and mid cap representation across China A shares, H shares, B shares, Red chips, P chips and foreign listings (e.g. ADRs).

FSSA China Growth Fund

Investment Policy:

The Fund invests primarily (at least 70% of its Net Asset Value) in equity securities or equity-related securities issued by companies with either assets in, or revenues derived from the People's Republic of China that are listed, traded or dealt in on Regulated Markets in China, Hong Kong, Taiwan, the U.S. or in a member state of the OECD.

The Fund is not subject to any limitation on the portion of its Net Asset Value that may be invested in any sector or any limitation on the market capitalisation of the companies in which it may invest.

The Fund's maximum exposure to China A Shares including those listed on the ChiNext and/or STAR Boards (whether directly through the QFII/RQFII or the Stock Connects, and/or indirectly through equity linked or participation notes and collective investment schemes) will not exceed 100% of the Fund's Net Asset Value.

Direct investment in China A Shares through the QFII/RQFII in aggregate is limited to less than 70% of the Fund's Net Asset Value.

The Fund's maximum exposure to China B Shares (through direct investment) will not exceed 10% of the Fund's Net Asset Value.

The Fund may only use FDIs for purposes of hedging and efficient portfolio management. It is not intended that the Fund will avail of the opportunity to invest in FDIs for investment purposes.

Benchmark information:

The Fund is actively managed meaning that the Investment Manager uses its expertise to pick investments rather than tracking the allocation and therefore the performance of the benchmark.

The Fund's performance is compared against the value of the following benchmark: MSCI China Index.

The benchmark is not used to limit or constrain how the Fund's portfolio is constructed, nor is it part of a target set for the Fund's performance to match or exceed. The benchmark has been identified as a means by which investors can compare the Fund's performance and has been chosen because its constituents most closely represent the scope of the Fund's investable assets.

A majority of the Fund's assets could be components of the benchmark. The Investment Manager has discretion within the Fund's investment policy to invest away from the benchmark and sector requirements, and without regard to the weighting of benchmark assets, in order to take advantage of specific investment opportunities. The investment strategy of the Fund does not restrict the extent to which the portfolio holdings may deviate from the benchmark.

The MSCI China Index captures large and mid cap representation across China A shares, H shares, B shares, Red chips, P chips and foreign listings (e.g. ADRs).

FSSA Global Emerging Markets Focus Fund

Investment Policy:

The Fund invests primarily (at least 70% of its Net Asset Value) in a diversified portfolio of large and mid-capitalisation equity securities or equity-related securities of companies whose activities predominantly take place in Emerging Markets and are listed, traded or dealt in on Regulated Markets worldwide.

Large and mid-capitalisation equities are currently defined for the purposes of this policy as companies with a minimum market capitalisation of US\$1 billion. The Investment Manager may review this definition as considered appropriate as a result of changes in the relevant market.

The Fund is not subject to any limitation on the portion of its Net Asset Value that may be invested in any one or more Emerging Markets or any sector. The Fund may invest less than 30% of its Net Asset Value in equity or equity-related securities of Russian companies (which are listed or traded on Regulated Markets).

Although the Fund has a global investment universe, the securities selected for investment based on the Investment Manager's approach may at times result in a portfolio that is concentrated in certain geographical area(s).

The Fund's maximum exposure to China A Shares including those listed on the ChiNext and/or STAR Boards (whether directly through the QFII/RQFII or the Stock Connects, and/or indirectly through equity linked or participation notes and collective investment schemes) will not exceed 50% of the Fund's Net Asset Value.

The Fund's maximum exposure to China B Shares (through direct investment) will not exceed 10% of the Fund's Net Asset Value.

The Fund may only use FDIs for purposes of hedging and efficient portfolio management. It is not intended that the Fund will avail of the opportunity to invest in FDIs for investment purposes.

Benchmark information:

The Fund is actively managed meaning that the Investment Manager uses its expertise to pick investments rather than tracking the allocation and therefore the performance of the benchmark. The Fund's performance is compared against the value of the following benchmark: MSCI Emerging Markets Index.

The benchmark is not used to limit or constrain how the Fund's portfolio is constructed, nor is it part of a target set for the Fund's performance to match or exceed. The benchmark has been identified as a means by which investors can compare the Fund's performance and has been chosen because its constituents most closely represent the scope of the Fund's investable assets.

A majority of the Fund's assets could be components of the benchmark. The Investment Manager has discretion within the Fund's investment policy to invest away from the benchmark and sector requirements, and without regard to the weighting of benchmark assets, in order to take advantage of specific investment opportunities. The investment strategy of the Fund does not restrict the extent to which the portfolio holdings may deviate from the benchmark.

The MSCI Emerging Markets Index captures large and mid cap representation across 26 Emerging Markets countries.

First Sentier Global Listed Infrastructure Fund

Investment Policy:

The Fund invests primarily (at least 70% of its Net Asset Value) in a diversified portfolio of listed Infrastructure and Infrastructure-related equity securities or equity-related securities of issuers listed, traded or dealt in on Regulated Markets worldwide. The Infrastructure sector includes, but is not limited to, utilities (e.g. water and electricity), highways and railways, airports services, marine ports and services, and oil and gas storage and transportation.

The Fund is not subject to any limitation on the market capitalisation of the companies in which it may invest.

Although the Fund has a global investment universe, the securities selected for investment based on the Investment Manager's approach may at times result in a portfolio that is concentrated in certain geographical area(s).

The Fund may only use FDIs for purposes of hedging and efficient portfolio management. It is not intended that the Fund will avail of the opportunity to invest in FDIs for investment purposes.

Benchmark information:

The Fund is actively managed meaning that the Investment Manager uses its expertise to pick investments rather than tracking the allocation and therefore the performance of the benchmark. The Fund's performance is compared against the value of the following benchmark: FTSE Global Core Infrastructure 50/50 Index.

The benchmark is not used to limit or constrain how the Fund's portfolio is constructed, nor is it part of a target set for the Fund's performance to match or exceed. The benchmark has been identified as a means by which investors can compare the Fund's performance and has been chosen because its constituents most closely represent the scope of the Fund's investable assets.

A majority of the Fund's assets could be components of the benchmark. The Investment Manager has discretion within the Fund's investment policy to invest away from the benchmark and sector requirements, and without regard to the weighting of benchmark assets, in order to take advantage of specific investment opportunities. The investment strategy of the Fund does not restrict the extent to which the portfolio holdings may deviate from the benchmark.

The FTSE Global Core Infrastructure 50/50 Index gives participants an industry-defined interpretation of infrastructure and adjusts the exposure to certain infrastructure sub-sectors.

First Sentier Global Property Securities Fund

Investment Policy:

The Fund invests primarily (at least 70% of its Net Asset Value) in a broad selection of equity securities or equity-related securities issued by real estate investment trusts or companies that own, develop or manage real property from around the world (including initially the EEA, the UK, Russia, Switzerland, United States, and the Asian Region) and which are listed, traded or dealt in on Regulated Markets worldwide.

The Fund is not subject to any limitation on the portion of its Net Asset Value that may be invested in any one or more Emerging Markets or any limitation on the market capitalisation of the companies in which it may invest.

Although the Fund has a global investment universe, the securities selected for investment based on the Investment Manager's approach may at times result in a portfolio that is concentrated in certain geographical area(s).

The Fund may only use FDIs for purposes of hedging and efficient portfolio management. It is not intended that the Fund will avail of the opportunity to invest in FDIs for investment purposes.

Benchmark information:

The Fund is actively managed meaning that the Investment Manager uses its expertise to pick investments rather than tracking the allocation and therefore the performance of the benchmark. The Fund's performance is compared against the value of the following benchmark: FTSE EPRA Nareit Developed Index.

The benchmark is not used to limit or constrain how the Fund's portfolio is constructed, nor is it part of a target set for the Fund's performance to match or exceed. The benchmark has been identified as a means by which investors can compare the Fund's performance and has been chosen because its constituents most closely represent the scope of the Fund's investable assets.

A majority of the Fund's assets could be components of the benchmark. The Investment Manager has discretion within the Fund's investment policy to invest away from the benchmark and sector requirements, and without regard to the weighting of benchmark assets, in order to take advantage of specific investment opportunities. The investment strategy of the Fund does not restrict the extent to which the portfolio holdings may deviate from the benchmark.

The FTSE EPRA Nareit Developed Index is designed to track the performance of listed real estate companies and REITS worldwide.

First Sentier Global Resources Fund

Investment Policy:

The Fund invests primarily (at least 70% of its Net Asset Value) in the equities of issuers engaged in the discovery, development, extraction, processing or distribution of natural resources (including without limitation minerals, water, metals and timber) and energy sectors (including without limitation oil, coal, gas, nuclear energy and renewable energy), or issuers of securities that provide services to the natural resources and energy sectors and which are listed, traded or dealt in on Regulated Markets worldwide.

The Fund is not subject to any limitation on the portion of its Net Asset Value that may be invested in any one or more Emerging Markets or any limitation on the market capitalisation of the companies in which it may invest.

Although the Fund has a global investment universe, the securities selected for investment based on the Investment Manager's approach may at times result in a portfolio that is concentrated in certain geographical area(s).

The Fund may only use FDIs for purposes of hedging and efficient portfolio management. It is not intended that the Fund will avail of the opportunity to invest in FDIs for investment purposes.

FSSA Greater China Growth Fund

Investment Policy:

The Fund invests primarily (at least 70% of its Net Asset Value) in equity securities or equity-related securities issued by companies with either assets in, or revenues derived from, the People's Republic of China, Hong Kong, and Taiwan and which are listed, traded or dealt in on Regulated Markets in the People's Republic of China, Hong Kong, Taiwan, the U.S., Singapore, Korea, Thailand and Malaysia or in a member state of the OECD.

The Fund is not subject to any limitation on the portion of its Net Asset Value that may be invested in any sector or any limitation on the market capitalisation of the companies in which it may invest.

Although the Fund has a regional investment universe, the securities selected for investment based on the Investment Manager's approach may at times result in a portfolio that is concentrated in certain countries.

The Fund's maximum exposure to China A Shares including those listed on the ChiNext and/or STAR Boards (whether directly through the QFII/RQFII or the Stock Connects, and/or indirectly through equity linked or participation notes and collective investment schemes) will not exceed 100% of the Fund's Net Asset Value.

Direct investment in China A Shares through the QFII/RQFII in aggregate is limited to less than 70% of the Fund's Net Asset Value.

The Fund's maximum exposure to China B Shares (through direct investment) will not exceed 10% of the Fund's Net Asset Value.

The Fund may only use FDIs for purposes of hedging and efficient portfolio management. It is not intended that the Fund will avail of the opportunity to invest in FDIs for investment purposes.

Benchmark information:

The Fund is actively managed meaning that the Investment Manager uses its expertise to pick investments rather than tracking the allocation and therefore the performance of the benchmark. The Fund's performance is compared against the value of the following benchmark: MSCI Golden Dragon Index.

The benchmark is not used to limit or constrain how the Fund's portfolio is constructed, nor is it part of a target set for the Fund's performance to match or exceed. The benchmark has been identified as a means by which investors can compare the Fund's performance and has been chosen because its constituents most closely represent the scope of the Fund's investable assets.

A majority of the Fund's assets could be components of the benchmark. The Investment Manager has discretion within the Fund's investment policy to invest away from the benchmark and sector requirements, and without regard to the weighting of benchmark assets, in order to take advantage of specific investment opportunities. The investment strategy of the Fund does not restrict the extent to which the portfolio holdings may deviate from the benchmark.

The MSCI Golden Dragon Index captures the equity market performance of large and mid-cap China securities (H shares, B shares, RedChips and P-Chips) as well as securities classified in Hong Kong and Taiwan. Currently, the index also includes A stock connect large cap shares.

FSSA Hong Kong Growth Fund

Investment Policy:

The Fund invests primarily (at least 70% of its Net Asset Value) in equity securities or equity-related securities listed on the Stock Exchange of Hong Kong Limited or securities issued by such companies which in the Investment Manager's opinion have significant assets, business, production activities, trading or other business interests in Hong Kong and traded on Regulated Markets.

The Fund is not subject to any limitation on the portion of its Net Asset Value that may be invested in any sector or any limitation on the market capitalisation of the companies in which it may invest.

The Fund's maximum exposure to China A Shares including those listed on the ChiNext and/or STAR Boards (whether directly through the Stock Connects, and/or indirectly through equity linked or participation notes and collective investment schemes) will not exceed 30% of the Fund's Net Asset Value.

The Fund's maximum exposure to China B Shares (through direct investment) will not exceed 10% of the Fund's Net Asset Value.

The Fund may only use FDIs for purposes of hedging and efficient portfolio management. It is not intended that the Fund will avail of the opportunity to invest in FDIs for investment purposes.

Benchmark information:

The Fund is actively managed meaning that the Investment Manager uses its expertise to pick investments rather than tracking the allocation and therefore the performance of the benchmark. The Fund's performance is compared against the value of the following benchmark: MSCI Hong Kong Index.

The benchmark is not used to limit or constrain how the Fund's portfolio is constructed, nor is it part of a target set for the Fund's performance to match or exceed. The benchmark has been identified as a means by which investors can compare the Fund's performance and has been chosen because its constituents most closely represent the scope of the Fund's investable assets.

A majority of the Fund's assets could be components of the benchmark. The Investment Manager has discretion within the Fund's investment policy to invest away from the benchmark and sector requirements, and without regard to the weighting of benchmark assets, in order to take advantage of specific investment opportunities. The investment strategy of the Fund does not restrict the extent to which the portfolio holdings may deviate from the benchmark.

The MSCI Hong Kong Index is designed to measure the performance of the large and mid cap segments of the Hong Kong market.

FSSA Indian Subcontinent Fund

Investment Policy:

The Fund invests primarily (at least 70% of its Net Asset Value) in a diversified portfolio of equity securities or equity-related securities issued by companies of the Indian subcontinent. Countries of the Indian subcontinent include India, Pakistan, Sri Lanka and Bangladesh. The Fund concentrates on securities that are listed, traded or dealt in on Regulated Markets in the Indian

subcontinent and offshore instruments issued by companies established or operating or have significant interests in the Indian subcontinent and listed on other Regulated Markets.

The Fund is not subject to any limitation on the portion of its Net Asset Value that may be invested in any one or more Emerging Markets of the Indian subcontinent, any sector, or any limitation on the market capitalisation of the companies in which it may invest.

Although the Fund has a regional investment universe, the securities selected for investment based on the Investment Manager's approach may at times result in a portfolio that is concentrated in certain countries.

The Fund may only use FDIs for purposes of hedging and efficient portfolio management. It is not intended that the Fund will avail of the opportunity to invest in FDIs for investment purposes.

Benchmark information:

The Fund is actively managed meaning that the Investment Manager uses its expertise to pick investments rather than tracking the allocation and therefore the performance of the benchmark. The Fund's performance is compared against the value of the following benchmark: MSCI India Index.

The benchmark is not used to limit or constrain how the Fund's portfolio is constructed, nor is it part of a target set for the Fund's performance to match or exceed. The benchmark has been identified as a means by which investors can compare the Fund's performance and has been chosen because its constituents most closely represent the scope of the Fund's investable assets.

A majority of the Fund's assets could be components of the benchmark. The Investment Manager has discretion within the Fund's investment policy to invest away from the benchmark and sector requirements, and without regard to the weighting of benchmark assets, in order to take advantage of specific investment opportunities. The investment strategy of the Fund does not restrict the extent to which the portfolio holdings may deviate from the benchmark.

The MSCI India Index is designed to measure the performance of the large and mid cap segments of the Indian market.

FSSA Japan Equity Fund

Investment Policy:

The Fund invests primarily (at least 70% of its Net Asset Value) in a portfolio of equity securities or equity-related securities which are established or have significant operations in Japan and which are listed, traded or dealt in on Regulated Markets worldwide.

The Fund is not subject to any limitation on the portion of its Net Asset Value that may be invested in any sector.

The Fund may invest less than 30% of its Net Asset Value in equity securities which are not described above and which are listed, traded or dealt in on Regulated Markets.

The Fund may only use FDIs for the purposes of hedging and efficient portfolio management. It is not intended that the Fund will avail of the opportunity to invest in FDIs for investment purposes.

Benchmark information:

The Fund is actively managed meaning that the Investment Manager uses its expertise to pick investments rather than tracking the allocation and therefore the performance of the benchmark. The Fund's performance is compared against the value of the following benchmark: TOPIX (Tokyo

Stock Price Index) (Net Total Return) ("**TOPIX**"). Prior to 9 December 2021 the Fund's benchmark was the MSCI Japan Index.

The benchmark is not used to limit or constrain how the Fund's portfolio is constructed, nor is it part of a target set for the Fund's performance to match or exceed. The benchmark has been identified as a means by which investors can compare the Fund's performance and has been chosen because its constituents most closely represent the scope of the Fund's investable assets.

A majority of the Fund's assets could be components of the benchmark. The Investment Manager has discretion within the Fund's investment policy to invest away from the benchmark and sector requirements, and without regard to the weighting of benchmark assets, in order to take advantage of specific investment opportunities. The investment strategy of the Fund does not restrict the extent to which the portfolio holdings may deviate from the benchmark.

TOPIX measures the performance of domestic companies listed on the Tokyo Stock Exchange First Section (which includes Japan's biggest companies).

FSSA ASEAN All Cap Fund

Investment Policy:

The Fund invests primarily (at least 70% of its Net Asset Value) in equity securities or equity-related securities of companies that are, at the time of investment, listed, or have their registered offices in, or conduct a majority of their economic activity in member countries of ASEAN.

The Fund is not subject to any limitation on the portion of its Net Asset Value that may be invested in any sector or any limitation on the market capitalisation of the companies in which it may invest. In regards to the Fund's primary investments in or exposure to ASEAN as described above, the Fund is also not required to invest and maintain an investment exposure to each and every ASEAN member country.

The Fund will invest less than 30% of its Net Asset Value in equity securities which are not described above and which are listed, traded or dealt in on Regulated Markets worldwide.

The Fund's maximum exposure to China A Shares including those listed on the ChiNext and/or STAR Boards (whether directly through the QFII/RQFII or the Stock Connects, and/or indirectly through equity linked or participation notes and collective investment schemes) will be less than 30% of the Fund's Net Asset Value.

The Fund may only use FDIs for purposes of hedging and efficient portfolio management. It is not intended that the Fund will avail of the opportunity to invest in FDIs for investment purposes.

Benchmark information:

The Fund is actively managed meaning that the Investment Manager uses its expertise to pick investments rather than tracking the allocation and therefore the performance of the benchmark. The Fund's performance is compared against the value of the following benchmark: MSCI AC ASEAN Index.

The benchmark is not used to limit or constrain how the Fund's portfolio is constructed, nor is it part of a target set for the Fund's performance to match or exceed. The benchmark has been identified as a means by which investors can compare the Fund's performance and has been chosen because its constituents most closely represent the scope of the Fund's investable assets.

A majority of the Fund's assets could be components of the benchmark. The Investment Manager has discretion within the Fund's investment policy to invest away from the benchmark and sector requirements, and without regard to the weighting of benchmark assets, in order to take advantage

of specific investment opportunities. The investment strategy of the Fund does not restrict the extent to which the portfolio holdings may deviate from the benchmark.

MSCI AC ASEAN Index captures large and mid cap representation across 4 Emerging Markets countries and 1 developed market country.

First Sentier Responsible Listed Infrastructure Fund

Investment Policy:

The Fund will seek to invest primarily (at least 70% of its Net Asset Value) in a diversified portfolio of equity securities or equity-related securities issued by companies that have substantial assets in, or derive significant revenues from, the infrastructure sector. These securities are listed, traded or dealt in on Regulated Markets worldwide. The infrastructure sector includes but is not limited to utilities (gas, water and electric), highways and railways, mobile towers and satellites, airport services, marine ports and services, and oil and gas storage and transportation.

Within the infrastructure sector, the Fund will seek to invest through an investment process which ranks companies by valuation and quality criteria and which also incorporates a ranking of broader environmental, social and governance (ESG) issues. The investment universe will be determined by removing companies with a market capitalisation of less than US\$500m; those companies that do not exhibit the infrastructure characteristics, namely high barriers to entry, strong pricing power, predictable cashflows and long term growth; and those companies if insufficient progress is made in relation to ESG issues (e.g. if expected improvements on environmental, social and governance issues are not achieved; and those companies with excessive leverage (being borrowing levels that either in the past have proved difficult to service or which exceed those that the Investment Manager considers prudent for a company of that type) or which operate in unfavourable legal and regulatory environments which are either subject to change at short notice, that have proved inconsistent in the past and / or face higher risk of political interference.

The research and analysis includes examining how companies' management of ESG issues aligns with UN Sustainable Development Goals. The research and analysis carried out by the Investment Manager described above may be obtained by the Investment Manager through direct contact with companies; for example, engagement by the Investment Manager with company management or a company board to highlight concerns or areas of potential improvement and to promote change or improvement, including on ESG issues. This is supplemented with third party specialist research where the Investment Manager deems it appropriate to do so.

Although the Fund has a global investment universe, the securities selected for investment based on the Investment Manager's approach may at times result in a portfolio that is concentrated in certain geographical area(s).

The Fund may only use FDIs for purposes of hedging and efficient portfolio management. It is not intended that the Fund will avail of the opportunity to invest in FDIs for investment purposes.

Benchmark information:

The Fund is actively managed meaning that the Investment Manager uses its expertise to pick investments rather than tracking the allocation and therefore the performance of the benchmark. The Fund's performance is compared against the value of the following benchmark: FTSE Global Core Infrastructure 50/50 Index.

The benchmark is not used to limit or constrain how the Fund's portfolio is constructed, nor is it part of a target set for the Fund's performance to match or exceed. The benchmark has been identified as a means by which investors can compare the Fund's performance and has been chosen because its constituents most closely represent the scope of the Fund's investable assets.

A majority of the Fund's assets could be components of the benchmark. The Investment Manager has discretion within the Fund's investment policy to invest away from the benchmark and sector requirements, and without regard to the weighting of benchmark assets, in order to take advantage of specific investment opportunities. The investment strategy of the Fund does not restrict the extent to which the portfolio holdings may deviate from the benchmark.

The FTSE Global Core Infrastructure 50/50 Index gives participants an industry -defined interpretation of infrastructure and adjust the exposure to certain infrastructure sub-sectors.

Stewart Investors Asia Pacific and Japan Sustainability Fund

Investment Policy:

The Fund invests primarily (at least 70% of its Net Asset Value) in a diversified portfolio of equity securities or equity-related securities of companies whose activities predominantly take place in the Asia Pacific region (including Japan) and are listed, traded or dealt in on Regulated Markets worldwide.

The Fund invests primarily in companies that are positioned to benefit from, and contribute to, sustainable development. Sustainable development is based on the Investment Manager's own philosophy explained in the paragraph below.

The Investment Manager's investment strategy is founded on the principle of stewardship, allocating capital to high quality companies with sound growth prospects and strong management teams. The Investment Manager believes that sustainability is a driver of investment returns and that incorporating these considerations fully into the investment process is the best way to protect and grow capital for clients over the long-term (at least five years). The Investment Manager takes a bottom-up, qualitative approach (i.e. focusing on analysing individual companies rather than countries or sectors) to finding and investing in reasonably priced, high quality companies that are well positioned to benefit from, and contribute to, sustainable development. The Investment Manager has a strong conviction that such companies face fewer risks and are better placed to deliver positive long-term, risk-adjusted returns (i.e. investment returns which take into account the associated risk taken in making the particular investment; higher short-term returns may often reflect higher risk). An output of the Fund's bottom-up investment process, means that it does not seek to and actively avoids investing in companies with material exposure to what the Investment Manager believes, in its discretion, to be harmful products and services, as described in section 4.2 of Appendix 9 and as defined and published on the Stewart Investors' website www.stewartinvestors.com. The Investment Manager invests with capital preservation in mind, meaning it defines risk as losing client money, rather than deviation from a benchmark index. The Investment Manager's focus on quality companies rather than investing according to a benchmark index may lag in very strong liquidity-driven or momentum-led markets and may perform well when due recognition is given to companies with quality management teams, good long-term growth prospects and sound balance sheets.

The Investment Manager assesses the overall quality of a target company by understanding:

- i. the quality of management which includes integrity, attitude to environmental and social impacts, corporate governance, long-term performance, attitude to risk and alignment with minority shareholders. The Investment Manager has a preference for stable, long-term (often multiple generational) stewards leading the company;
- ii. the quality of the franchise which includes the social usefulness of the products or services, their environmental impacts and efficiency, and responsible business practices; and
- iii. the quality of the financials which includes financial performance over the economic cycle, cash flows and debt, with a preference for net cash balance sheets (i.e. companies whose cash resources exceed their debt).

Sustainability is also a key part of the Investment Manager's engagement approach with topics ranging from labour rights to pollution. The Investment Manager believes that its role as a long-term investor and fiduciary of client capital is to provide the space for management teams to address sustainability issues which the wider capital markets may at times overlook. The Investment Manager does this through constructive, non-confrontational and relationship-based conversations with the companies held for clients.

The Fund is not subject to any limitation on the portion of its Net Asset Value that may be invested in any one or more Emerging Markets in the Asia Pacific region (including Japan), any sector or any limitation on the market capitalisation of the companies in which it may invest.

Although the Fund has a regional investment universe, the securities selected for investment based on the Investment Manager's approach may at times result in a portfolio that is concentrated in certain countries.

The Fund's maximum exposure to China A Shares including those listed on the ChiNext and/or STAR Boards (whether directly through the QFII/RQFII or the Stock Connects, and/or indirectly through equity linked or participation notes and collective investment schemes) will not exceed 50% of the Fund's Net Asset Value.

The Fund's maximum exposure to China B Shares (through direct investment) will not exceed 10% of the Fund's Net Asset Value.

The Fund may only use FDIs for purposes of hedging and efficient portfolio management. It is not intended that the Fund will avail of the opportunity to invest in FDIs for investment purposes.

Benchmark information:

The Fund is actively managed meaning that the Investment Manager uses its expertise to pick investments rather than tracking the allocation and therefore the performance of the benchmark. The Fund's performance is compared against the value of the following benchmark: MSCI AC Asia Pacific Index.

The benchmark is not used to limit or constrain how the Fund's portfolio is constructed, nor is it part of a target set for the Fund's performance to match or exceed. The benchmark has been identified as a means by which investors can compare the Fund's performance and has been chosen because its constituents most closely represent the scope of the Fund's investable assets.

A majority of the Fund's assets could be components of the benchmark. The Investment Manager has discretion within the Fund's investment policy to invest away from the benchmark and sector requirements, and without regard to the weighting of benchmark assets, in order to take advantage of specific investment opportunities. The investment strategy of the Fund does not restrict the extent to which the portfolio holdings may deviate from the benchmark.

The MSCI AC Asia Pacific Index captures large and mid-cap representation across 5 developed markets countries and 9 Emerging Markets countries in the Asia Pacific region.

Stewart Investors Asia Pacific Leaders Sustainability Fund

Investment Policy:

The Fund invests primarily (at least 70% of its Net Asset Value) in a diversified portfolio of equity securities or equity-related securities of large and mid-capitalisation companies whose activities predominantly take place in the Asia Pacific region (excluding Japan) and are listed, traded or dealt in on Regulated Markets worldwide.

Particular consideration is given to investment in companies that are positioned to benefit from, and contribute to, sustainable development. Sustainable development is based on the Investment Manager's own philosophy explained in the paragraph below.

The Investment Manager's investment strategy is founded on the principle of stewardship. allocating capital to high quality companies with sound growth prospects and strong management teams. The Investment Manager believes that sustainability is a driver of investment returns and that incorporating these considerations fully into the investment process is the best way to protect and grow capital for clients over the long-term (at least five years). The Investment Manager takes a bottom-up, qualitative approach (i.e. focusing on analysing individual companies rather than countries or sectors) to finding and investing in reasonably priced, high quality companies that are well positioned to benefit from and contribute to sustainable development. The Investment Manager has a strong conviction that such companies face fewer risks and are better placed to deliver positive long-term, risk-adjusted returns (i.e. investment returns which take into account the associated risk taken in making the particular investment; higher short-term returns may often reflect higher risk). An output of the Fund's bottom-up investment process, means that it does not seek to and actively avoids investing in companies with material exposure to what the Investment Manager believes, in its discretion, to be harmful products and services, as described in section 4.2 of Appendix 9 and as defined and published on the Stewart Investors' website www.stewartinvestors.com. The Investment Manager invests with capital preservation in mind, meaning it defines risk as losing client money, rather than deviation from a benchmark index. The Investment Manager's focus on quality companies rather than investing according to a benchmark index may lag in very strong liquidity-driven or momentum-led markets and may perform well when due recognition is given to companies with quality management teams, good long-term growth prospects and sound balance sheets.

The Investment Manager assesses the overall quality of a target company by understanding:

- i. the quality of management which includes integrity, attitude to environmental and social impacts, corporate governance, long-term performance, attitude to risk and alignment with minority shareholders. The Investment Manager has a preference for stable, long-term (often multiple generational) stewards leading the company;
- ii. the quality of the franchise which includes the social usefulness of the products or services, their environmental impacts and efficiency, and responsible business practices; and
- iii. the quality of the financials which includes financial performance over the economic cycle, cash flows and debt, with a preference for net cash balance sheets (i.e. companies whose cash resources exceed their debt).

Sustainability is also a key part of the Investment Manager's engagement approach with topics ranging from labour rights to pollution. The Investment Manager believes that its role as a long-term investor and fiduciary of client capital is to provide the space for management teams to address sustainability issues which the wider capital markets may at times overlook. The Investment Manager does this through constructive, non-confrontational and relationship-based conversations with the companies held for clients.

Large and mid-capitalisation equities are currently defined for the purposes of this policy as companies with a minimum market capitalisation of US\$1 billion and a minimum free float of US\$500 million at the time of investment. The Investment Manager may review this definition as considered appropriate.

The Fund is not subject to any limitation on the portion of its Net Asset Value that may be invested in any one or more Emerging Markets in the Asia Pacific region (excluding Japan) or any sector.

Although the Fund has a regional investment universe, the securities selected for investment based on the Investment Manager's approach may at times result in a portfolio that is concentrated in certain countries.

The Fund's maximum exposure to China A Shares including those listed on the ChiNext and/or STAR Boards (whether directly through the QFII/RQFII or the Stock Connects, and/or indirectly through equity linked or participation notes and collective investment schemes) will not exceed 50% of the Fund's Net Asset Value.

The Fund's maximum exposure to China B Shares (through direct investment) will not exceed 10% of the Fund's Net Asset Value.

The Fund may only use FDIs for purposes of hedging and efficient portfolio management. It is not intended that the Fund will avail of the opportunity to invest in FDIs for investment purposes.

Benchmark information:

The Fund is actively managed meaning that the Investment Manager uses its expertise to pick investments rather than tracking the allocation and therefore the performance of the benchmark. The Fund's performance is compared against the value of the following benchmark: MSCI AC Asia Pacific ex Japan Index.

The benchmark is not used to limit or constrain how the Fund's portfolio is constructed, nor is it part of a target set for the Fund's performance to match or exceed. The benchmark has been identified as a means by which investors can compare the Fund's performance and has been chosen because its constituents most closely represent the scope of the Fund's investable assets.

A majority of the Fund's assets could be components of the benchmark. The Investment Manager has discretion within the Fund's investment policy to invest away from the benchmark and sector requirements, and without regard to the weighting of benchmark assets, in order to take advantage of specific investment opportunities. The investment strategy of the Fund does not restrict the extent to which the portfolio holdings may deviate from the benchmark.

The MSCI AC Asia Pacific ex Japan Index captures large and mid-cap representation across 4 of 5 developed markets countries (excluding Japan) and 9 Emerging Markets countries in the Asia Pacific region.

Stewart Investors Asia Pacific Sustainability Fund

Investment Policy:

The Fund invests primarily (at least 70% of its Net Asset Value) in a diversified portfolio of equity securities or equity-related securities of companies whose activities predominantly take place in the Asia Pacific region (excluding Japan) and are listed, traded or dealt in on Regulated Markets worldwide.

The Fund invests primarily in companies that are positioned to benefit from, and contribute to, sustainable development. Sustainable development is based on the Investment Manager's own philosophy explained in the paragraph below.

The Investment Manager's investment strategy is founded on the principle of stewardship, allocating capital to high quality companies with sound growth prospects and strong management teams. The Investment Manager believes that sustainability is a driver of investment returns and that incorporating these considerations fully into the investment process is the best way to protect and grow capital for clients over the long-term (at least five years). The Investment Manager takes a bottom-up, qualitative approach (i.e. focusing on analysing individual companies rather than countries or sectors) to finding and investing in reasonably priced, high quality companies that are

well positioned to benefit from and contribute to, sustainable development. The Investment Manager has a strong conviction that such companies face fewer risks and are better placed to deliver positive long-term, risk-adjusted returns (i.e. investment returns which take into account the associated risk taken in making the particular investment; higher short-term returns may often reflect higher risk). An output of the Fund's bottom-up investment process, means that it does not seek to and actively avoids investing in companies with material exposure to what the Investment Manager believes, in its discretion, to be harmful products and services, as described in section 4.2 of Appendix 9 and as defined and published on the Stewart Investors' website www.stewartinvestors.com. The Investment Manager invests with capital preservation in mind, meaning it defines risk as losing client money, rather than deviation from a benchmark index. The Investment Manager's focus on quality companies rather than investing according to a benchmark index may lag in very strong liquidity-driven or momentum-led markets and may perform well when due recognition is given to companies with quality management teams, good long-term growth prospects and sound balance sheets.

The Investment Manager assesses the overall quality of a target company by understanding:

- i. the quality of management which includes integrity, attitude to environmental and social impacts, corporate governance, long-term performance, attitude to risk and alignment with minority shareholders. The Investment Manager has a preference for stable, long-term (often multiple generational) stewards leading the company;
- ii. the quality of the franchise which includes the social usefulness of the products or services, their environmental impacts and efficiency, and responsible business practices; and
- iii. the quality of the financials which includes financial performance over the economic cycle, cash flows and debt, with a preference for net cash balance sheets (i.e. companies whose cash resources exceed their debt).

Sustainability is also a key part of the Investment Manager's engagement approach with topics ranging from labour rights to pollution. The Investment Manager believes that its role as a long-term investor and fiduciary of client capital is to provide the space for management teams to address sustainability issues which the wider capital markets may at times overlook. The Investment Manager does this through constructive, non-confrontational and relationship-based conversations with the companies held for clients.

The Fund is not subject to any limitation on the portion of its Net Asset Value that may be invested in any one or more Emerging Markets in the Asia Pacific region (excluding Japan), any sector, or any limitation on the market capitalisation of the companies in which it may invest.

Although the Fund has a regional investment universe, the securities selected for investment based on the Investment Manager's approach may at times result in a portfolio that is concentrated in certain countries.

The Fund's maximum exposure to China A Shares including those listed on the ChiNext and/or STAR Boards (whether directly through the QFII/RQFII or the Stock Connects, and/or indirectly through equity linked or participation notes and collective investment schemes) will not exceed 50% of the Fund's Net Asset Value.

The Fund's maximum exposure to China B Shares (through direct investment) will not exceed 10% of the Fund's Net Asset Value.

The Fund may only use FDIs for purposes of hedging and efficient portfolio management. It is not intended that the Fund will avail of the opportunity to invest in FDIs for investment purposes.

Benchmark information:

The Fund is actively managed meaning that the Investment Manager uses its expertise to pick investments rather than tracking the allocation and therefore the performance of the benchmark. The Fund's performance is compared against the value of the following benchmark: MSCI AC Asia Pacific ex Japan Index.

The benchmark is not used to limit or constrain how the Fund's portfolio is constructed, nor is it part of a target set for the Fund's performance to match or exceed. The benchmark has been identified as a means by which investors can compare the Fund's performance and has been chosen because its constituents most closely represent the scope of the Fund's investable assets.

A majority of the Fund's assets could be components of the benchmark. The Investment Manager has discretion within the Fund's investment policy to invest away from the benchmark and sector requirements, and without regard to the weighting of benchmark assets, in order to take advantage of specific investment opportunities. The investment strategy of the Fund does not restrict the extent to which the portfolio holdings may deviate from the benchmark.

The MSCI AC Asia Pacific ex Japan Index captures large and mid-cap representation across 4 of 5 developed markets countries (excluding Japan) and 9 Emerging Markets countries in the Asia Pacific region.

Stewart Investors European Sustainability Fund

Investment Policy:

The Fund invests primarily (at least 70% of its Net Asset Value) in a diversified portfolio of equity securities or equity-related securities of companies whose business, operations or activities predominantly take place in Europe (including the United Kingdom) and which are listed, traded or dealt in on any of the Regulated Markets worldwide.

The Fund invests primarily in companies that are positioned to benefit from, and contribute to, sustainable development. Sustainable development is based on the Investment Manager's own philosophy explained in the paragraph below.

The Investment Manager's investment strategy is founded on the principle of stewardship, allocating capital to high quality companies with sound growth prospects and strong management teams. The Investment Manager believes that sustainability is a driver of investment returns and that incorporating these considerations fully into the investment process is the best way to protect and grow capital for clients over the long-term (at least five years). The Investment Manager takes a bottom-up, qualitative approach (i.e. focusing on analysing individual companies rather than countries or sectors) to finding and investing in reasonably priced, high quality companies that are well positioned to benefit from, and contribute to, sustainable development. The Investment Manager has a strong conviction that such companies face fewer risks and are better placed to deliver positive long-term, risk-adjusted returns (i.e. investment returns which take into account the associated risk taken in making the particular investment; higher short-term returns may often reflect higher risk). An output of the Fund's bottom-up investment process, means that it does not seek to and actively avoids investing in companies with material exposure to what the Investment Manager believes, in its discretion, to be harmful products and services, as described in section 4.2 of Appendix 9 and as defined and published on the Stewart Investors' website www.stewartinvestors.com. The Investment Manager invests with capital preservation in mind, meaning it defines risk as losing client money, rather than deviation from a benchmark index. The Investment Manager's focus on quality companies rather than investing according to a benchmark index may lag in very strong liquidity-driven or momentum-led markets and may perform well when due recognition is given to companies with quality management teams, good long-term growth prospects and sound balance sheets.

The Investment Manager assesses the overall quality of a target company by understanding:

- i. the quality of management which includes integrity, attitude to environmental and social impacts, corporate governance, long-term performance, attitude to risk and alignment with minority shareholders. The Investment Manager has a preference for stable, long-term (often multiple generational) stewards leading the company;
- ii. the quality of the franchise which includes the social usefulness of the products or services, their environmental impacts and efficiency, and responsible business practices; and
- iii. the quality of the financials which includes financial performance over the economic cycle, cash flows and debt, with a preference for net cash balance sheets (i.e. companies whose cash resources exceed their debt).

Sustainability is also a key part of the Investment Manager's engagement approach with topics ranging from labour rights to pollution. The Investment Manager believes that its role as a long-term investor and fiduciary of client capital is to provide the space for management teams to address sustainability issues which the wider capital markets may at times overlook. The Investment Manager does this through constructive, non-confrontational and relationship-based conversations with the companies held for clients.

The Fund is not subject to any limitation on the portion of its Net Asset Value that may be invested in any one or more Emerging Markets, sector or any limitation on the market capitalisation of the companies in which it may invest. The Fund may invest less than 30% of its Net Asset Value in equity or equity-related securities of Russian companies (which are listed or traded on Regulated Markets).

Although the Fund has a regional investment universe, the securities selected for investment based on the Investment Manager's approach may at times result in a portfolio that is concentrated in certain countries

The Fund may only use FDIs for purposes of hedging and efficient portfolio management. It is not intended that the Fund will avail of the opportunity to invest in FDIs for investment purposes.

Benchmark information:

The Fund is actively managed meaning that the Investment Manager uses its expertise to pick investments rather than tracking the allocation and therefore the performance of the benchmark. The Fund's performance is compared against the value of the following benchmark: MSCI AC Europe Index.

The benchmark is not used to limit or constrain how the Fund's portfolio is constructed, nor is it part of a target set for the Fund's performance to match or exceed. The benchmark has been identified as a means by which investors can compare the Fund's performance and has been chosen because its constituents most closely represent the scope of the Fund's investable assets.

A majority of the Fund's assets could be components of the benchmark. The Investment Manager has discretion within the Fund's investment policy to invest away from the benchmark and sector requirements, and without regard to the weighting of benchmark assets, in order to take advantage of specific investment opportunities. The investment strategy of the Fund does not restrict the extent to which the portfolio holdings may deviate from the benchmark.

The MSCI AC Europe Index captures large and mid cap representation across 15 developed markets countries and 6 Emerging Markets countries in Europe.

Stewart Investors Global Emerging Markets Leaders Fund

Investment Policy:

The Fund invests primarily (at least 70% of its Net Asset Value) in large and mid-capitalisation equity securities or equity-related securities in emerging economies, including those of companies listed on developed market exchanges whose activities predominantly take place in emerging market countries. Such securities will primarily be listed, traded or dealt in on Regulated Markets in EEA, the UK, Brazil, Colombia, China, Egypt, Hong Kong, India, Indonesia, Israel, Korea, Malaysia, Mexico, Peru, Philippines, Singapore, South Africa, Sri Lanka, Taiwan, Thailand, Turkey and United States of America.

Large and mid-capitalisation equities are currently defined for the purposes of this policy as companies with a minimum market capitalisation of US\$1 billion and a minimum free float of US\$500 million at the time of investment. The Investment Manager may review this definition as considered appropriate.

The Fund is not subject to any limitation on the portion of its Net Asset Value that may be invested in any one or more Emerging Markets listed above or any sector.

Although the Fund has a global investment universe, the securities selected for investment based on the Investment Manager's approach may at times result in a portfolio that is concentrated in certain geographical area(s).

The Fund's maximum exposure to China A Shares including those listed on the ChiNext and/or STAR Boards (whether directly through the QFII/RQFII, the Stock Connects, and/or indirectly through equity linked or participation notes and collective investment schemes) will not exceed 50% of the Fund's Net Asset Value.

The Fund's maximum exposure to China B Shares (through direct investment) will not exceed 10% of the Fund's Net Asset Value.

The Fund may only use FDIs for purposes of hedging and efficient portfolio management. It is not intended that the Fund will avail of the opportunity to invest in FDIs for investment purposes.

Benchmark information:

The Fund is actively managed meaning that the Investment Manager uses its expertise to pick investments rather than tracking the allocation and therefore the performance of the benchmark. The Fund's performance is compared against the value of the following benchmark: MSCI Emerging Markets Index.

The benchmark is not used to limit or constrain how the Fund's portfolio is constructed, nor is it part of a target set for the Fund's performance to match or exceed. The benchmark has been identified as a means by which investors can compare the Fund's performance and has been chosen because its constituents most closely represent the scope of the Fund's investable assets.

A majority of the Fund's assets could be components of the benchmark. The Investment Manager has discretion within the Fund's investment policy to invest away from the benchmark and sector requirements, and without regard to the weighting of benchmark assets, in order to take advantage of specific investment opportunities. The investment strategy of the Fund does not restrict the extent to which the portfolio holdings may deviate from the benchmark.

The MSCI Emerging Markets Index captures large and mid-cap representation across 26 Emerging Markets countries.

Stewart Investors Global Emerging Markets Leaders Sustainability Fund

Investment Policy:

The Fund invests primarily (at least 70% of its Net Asset Value) in a diverse portfolio of equity securities or equity-related securities of large and mid-capitalisation companies whose activities predominantly take place in Emerging Markets and are listed, traded or dealt in on any of the Regulated Markets worldwide. Large and mid-capitalisation companies are currently considered by the Investment Manager as companies with a minimum market capitalisation of US\$1 billion and a minimum investible market cap (free float) of US\$500 million at the time of investment. The Investment Manager may review or change this definition as considered appropriate.

In relation to the term Leaders in the name of the Fund, this indicates the Fund will not invest in securities of small capitalisation companies. Small capitalisation companies are currently considered by the Investment Manager as companies with a market capitalisation of less than US\$1 billion and a minimum investible market cap (free float) of less than US\$500 million at the time of investment.

The Fund invests primarily in companies that are positioned to benefit from, and contribute to, sustainable development. Sustainable development is based on the Investment Manager's own philosophy explained in the paragraph below.

The Investment Manager's investment strategy is founded on the principle of stewardship, allocating capital to high quality companies with sound growth prospects and strong management teams. The Investment Manager believes that sustainability is a driver of investment returns and that incorporating these considerations fully into the investment process is the best way to protect and grow capital for clients over the long-term (at least five years). The Investment Manager takes a bottom-up, qualitative approach (i.e. focusing on analysing individual companies rather than countries or sectors) to finding and investing in reasonably priced, high quality companies that are well positioned to benefit from, and contribute to, sustainable development. The Investment Manager has a strong conviction that such companies face fewer risks and are better placed to deliver positive long-term, risk-adjusted returns (i.e. investment returns which take into account the associated risk taken in making the particular investment; higher short-term returns may often reflect higher risk). An output of the Fund's bottom-up investment process, means that it does not seek to and actively avoids investing in companies with material exposure to what the Investment Manager believes, in its discretion, to be harmful products and services, as described in section 4.2 of Appendix 9 and as defined and published on the Stewart Investors' website www.stewartinvestors.com. The Investment Manager invests with capital preservation in mind, meaning it defines risk as losing client money, rather than deviation from a benchmark index. The Investment Manager's focus on quality companies rather than investing according to a benchmark index may lag in very strong liquidity-driven or momentum-led markets and may perform well when due recognition is given to companies with quality management teams, good long-term growth prospects and sound balance sheets.

The Investment Manager assesses the overall quality of a target company by understanding:

- i. the quality of management which includes integrity, attitude to environmental and social impacts, corporate governance, long-term performance, attitude to risk and alignment with minority shareholders. The Investment Manager has a preference for stable, long-term (often multiple generational) stewards leading the company;
- ii. the quality of the franchise which includes the social usefulness of the products or services, their environmental impacts and efficiency, and responsible business practices; and
- iii. the quality of the financials which includes financial performance over the economic cycle, cash flows and debt, with a preference for net cash balance sheets (i.e. companies whose cash resources exceed their debt).

Sustainability is also a key part of the Investment Manager's engagement approach with topics ranging from labour rights to pollution. The Investment Manager believes that its role as a long-

term investor and fiduciary of client capital is to provide the space for management teams to address sustainability issues which the wider capital markets may at times overlook. The Investment Manager does this through constructive, non-confrontational and relationship-based conversations with the companies held for clients.

The Fund is not subject to any limitation on the portion of its Net Asset Value that may be invested in any one or more Emerging Markets or any sector. The Fund may invest up to 20% of its Net Asset Value in Russian companies (which are listed or traded on Regulated Markets).

Although the Fund has a global investment universe, the securities selected for investment based on the Investment Manager's approach may at times result in a portfolio that is concentrated in certain geographical area(s).

The Fund's maximum exposure to China A Shares including those listed on the ChiNext and/or STAR Boards (whether directly through the QFII/RQFII, the Stock Connects, and/or indirectly through equity linked or participation notes and collective investment schemes) will not exceed 50% of the Fund's Net Asset Value.

The Fund's maximum exposure to China B Shares (through direct investment) will not exceed 10% of the Fund's Net Asset Value.

The Fund may only use FDIs for purposes of hedging and efficient portfolio management. It is not intended that the Fund will avail of the opportunity to invest in FDIs for investment purposes.

Benchmark information:

The Fund is actively managed meaning that the Investment Manager uses its expertise to pick investments rather than tracking the performance of a benchmark. The Fund's performance is compared against the value of the following benchmark: MSCI Emerging Markets Index.

The benchmark is not used to limit or constrain how the Fund's portfolio is constructed, nor is it part of a target set for the Fund's performance to match or exceed. The benchmark has been identified as a means by which investors can compare the Fund's performance and has been chosen because its constituents most closely represent the scope of the Fund's investable assets.

A majority of the Fund's assets could be components of the benchmark. The Investment Manager has discretion within the Fund's investment policy to invest away from the benchmark and sector requirements, and without regard to the weighting of benchmark assets, in order to take advantage of specific investment opportunities. The investment strategy of the Fund does not restrict the extent to which the portfolio holdings may deviate from the benchmark.

The MSCI Emerging Markets Index captures large and mid cap representation across 26 Emerging Markets (EM) countries.

Stewart Investors Global Emerging Markets Sustainability Fund

Investment Policy:

The Fund invests primarily (at least 70% of its Net Asset Value) in a diversified portfolio of equity securities or equity-related securities of companies whose activities predominantly take place in Emerging Markets and are listed, traded or dealt in on Regulated Markets worldwide.

The Fund invests primarily in companies that are positioned to benefit from, and contribute to, sustainable development. Sustainable development is based on the Investment Manager's own philosophy explained in the paragraph below.

The Investment Manager's investment strategy is founded on the principle of stewardship, allocating capital to high quality companies with sound growth prospects and strong management teams. The Investment Manager believes that sustainability is a driver of investment returns and that incorporating these considerations fully into the investment process is the best way to protect and grow capital for clients over the long-term (at least five years). The Investment Manager takes a bottom-up, qualitative approach (i.e. focusing on analysing individual companies rather than countries or sectors) to finding and investing in reasonably priced, high quality companies that are well positioned to benefit from, and contribute to, sustainable development. The Investment Manager has a strong conviction that such companies face fewer risks and are better placed to deliver positive long-term, risk-adjusted returns (i.e. investment returns which take into account the associated risk taken in making the particular investment; higher short-term returns may often reflect higher risk). An output of the Fund's bottom-up investment process, means that it does not seek to and actively avoids investing in companies with material exposure to what the Investment Manager believes, in its discretion, to be harmful products and services, as described in section 4.2 of Appendix 9 and as defined and published on the Stewart Investors' website www.stewartinvestors.com. The Investment Manager invests with capital preservation in mind, meaning it defines risk as losing client money, rather than deviation from a benchmark index. The Investment Manager's focus on quality companies rather than investing according to a benchmark index may lag in very strong liquidity-driven or momentum-led markets and may perform well when due recognition is given to companies with quality management teams, good long-term growth prospects and sound balance sheets.

The Investment Manager assesses the overall quality of a target company by understanding:

- i. the quality of management which includes integrity, attitude to environmental and social impacts, corporate governance, long-term performance, attitude to risk and alignment with minority shareholders. The Investment Manager has a preference for stable, long-term (often multiple generational) stewards leading the company;
- ii. the quality of the franchise which includes the social usefulness of the products or services, their environmental impacts and efficiency, and responsible business practices; and
- iii. the quality of the financials which includes financial performance over the economic cycle, cash flows and debt, with a preference for net cash balance sheets (i.e. companies whose cash resources exceed their debt).

Sustainability is also a key part of the Investment Manager's engagement approach with topics ranging from labour rights to pollution. The Investment Manager believes that its role as a long-term investor and fiduciary of client capital is to provide the space for management teams to address sustainability issues which the wider capital markets may at times overlook. The Investment Manager does this through constructive, non-confrontational and relationship-based conversations with the companies held for clients.

The Fund is not subject to any limitation on the portion of its Net Asset Value that may be invested in any one or more Emerging Markets or any sector or any limitation on the market capitalisation of the companies in which it may invest. The Fund may invest up to 20% of its Net Asset Value in equity or equity-related securities of Russian companies (which are listed or traded on Regulated Markets).

Although the Fund has a global investment universe, the securities selected for investment based on the Investment Manager's approach may at times result in a portfolio that is concentrated in certain geographical area(s).

The Fund's maximum exposure to China A Shares including those listed on the ChiNext and/or STAR Boards (whether directly through the QFII/RQFII or the Stock Connects, and/or indirectly through equity linked or participation notes and collective investment schemes) will not exceed 50% of the Fund's Net Asset Value.

The Fund's maximum exposure to China B Shares (through direct investment) will not exceed 10% of the Fund's Net Asset Value.

The Fund may only use FDIs for purposes of hedging and efficient portfolio management. It is not intended that the Fund will avail of the opportunity to invest in FDIs for investment purposes.

Benchmark information:

The Fund is actively managed meaning that the Investment Manager uses its expertise to pick investments rather than tracking the allocation and therefore the performance of the benchmark. The Fund's performance is compared against the value of the following benchmark: MSCI Emerging Markets Index.

The benchmark is not used to limit or constrain how the Fund's portfolio is constructed, nor is it part of a target set for the Fund's performance to match or exceed. The benchmark has been identified as a means by which investors can compare the Fund's performance and has been chosen because its constituents most closely represent the scope of the Fund's investable assets.

A majority of the Fund's assets could be components of the benchmark. The Investment Manager has discretion within the Fund's investment policy to invest away from the benchmark and sector requirements, and without regard to the weighting of benchmark assets, in order to take advantage of specific investment opportunities. The investment strategy of the Fund does not restrict the extent to which the portfolio holdings may deviate from the benchmark.

The MSCI Emerging Markets Index captures large and mid-cap representation across 26 Emerging Markets (EM) countries.

Stewart Investors Indian Subcontinent Sustainability Fund

Investment Policy:

The Fund invests primarily (at least 70% of its Net Asset Value) in a diversified portfolio of equity securities or equity-related securities of companies whose activities predominantly take place in the Indian subcontinent (countries of the Indian subcontinent include India, Pakistan, Sri Lanka and Bangladesh) and are listed, traded or dealt in on Regulated Markets worldwide.

The Fund invests primarily in companies that are positioned to benefit from, and contribute to, sustainable development. Sustainable development is based on the Investment Manager's own philosophy explained in the paragraph below.

The Investment Manager's investment strategy is founded on the principle of stewardship, allocating capital to high quality companies with sound growth prospects and strong management teams. The Investment Manager believes that sustainability is a driver of investment returns and that incorporating these considerations fully into the investment process is the best way to protect and grow capital for clients over the long-term (at least five years). The Investment Manager takes a bottom-up, qualitative approach (i.e. focusing on analysing individual companies rather than countries or sectors) to finding and investing in reasonably priced, high quality companies that are well positioned to benefit from, and contribute to, sustainable development. The Investment Manager has a strong conviction that such companies face fewer risks and are better placed to deliver positive long-term, risk-adjusted returns (i.e. investment returns which take into account the associated risk taken in making the particular investment; higher short-term returns may often reflect higher risk). An output of the Fund's bottom-up investment process, means that it does not seek to and actively avoids investing in companies with material exposure to what the Investment Manager believes, in its discretion, to be harmful products and services, as described in section 4.2 of Appendix 9 and as defined and published on the Stewart Investors' website www.stewartinvestors.com. The Investment Manager invests with capital preservation in mind, meaning it defines risk as losing client money, rather than deviation from a benchmark index. The

Investment Manager's focus on quality companies rather than investing according to a benchmark index may lag in very strong liquidity-driven or momentum-led markets and may perform well when due recognition is given to companies with quality management teams, good long-term growth prospects and sound balance sheets.

The Investment Manager assesses the overall quality of a target company by understanding:

- i. the quality of management which includes integrity, attitude to environmental and social impacts, corporate governance, long-term performance, attitude to risk and alignment with minority shareholders. The Investment Manager has a preference for stable, long-term (often multiple generational) stewards leading the company:
- ii. the quality of the franchise which includes the social usefulness of the products or services, their environmental impacts and efficiency, and responsible business practices; and
- iii. the quality of the financials which includes financial performance over the economic cycle, cash flows and debt, with a preference for net cash balance sheets (i.e. companies whose cash resources exceed their debt).

Sustainability is also a key part of the Investment Manager's engagement approach with topics ranging from labour rights to pollution. The Investment Manager believes that its role as a long-term investor and fiduciary of client capital is to provide the space for management teams to address sustainability issues which the wider capital markets may at times overlook. The Investment Manager does this through constructive, non-confrontational and relationship-based conversations with the companies held for clients.

The Fund is not subject to any limitation on the portion of its Net Asset Value that may be invested in any one or more Emerging Markets of the Indian subcontinent, any sector, or any limitation on the market capitalisation of the companies in which it may invest.

Although the Fund has a regional investment universe, the securities selected for investment based on the Investment Manager's approach may at times result in a portfolio that is concentrated in certain countries.

The Fund may only use FDIs for purposes of hedging and efficient portfolio management. It is not intended that the Fund will avail of the opportunity to invest in FDIs for investment purposes.

Benchmark information:

The Fund is actively managed meaning that the Investment Manager uses its expertise to pick investments rather than tracking the allocation and therefore the performance of the benchmark. The Fund's performance is compared against the value of the following benchmark: MSCI India Index.

The benchmark is not used to limit or constrain how the Fund's portfolio is constructed, nor is it part of a target set for the Fund's performance to match or exceed. The benchmark has been identified as a means by which investors can compare the Fund's performance and has been chosen because its constituents most closely represent the scope of the Fund's investable assets. A majority of the Fund's assets could be components of the benchmark. The Investment Manager has discretion within the Fund's investment policy to invest away from the benchmark and sector requirements, and without regard to the weighting of benchmark assets, in order to take advantage of specific investment opportunities. The investment strategy of the Fund does not restrict the extent to which the portfolio holdings may deviate from the benchmark.

The MSCI India Index is designed to measure the performance of the large and mid-cap segments of the Indian market.

Stewart Investors Latin America Fund

Investment Policy:

The Fund invests primarily (at least 70% of its Net Asset Value) in equity securities or equity-related securities of companies whose activities predominantly take place in Latin America and are listed, traded or dealt in on Regulated Markets worldwide.

The Fund is not subject to any limitation on the portion of its Net Asset Value that may be invested in any one or more countries in Latin America, any sector or any limitation on the market capitalisation of the companies in which it may invest.

Although the Fund has a regional investment universe, the securities selected for investment based on the Investment Manager's approach may at times result in a portfolio that is concentrated in certain countries.

The Fund may only use FDIs for purposes of hedging and efficient portfolio management. It is not intended that the Fund will avail of the opportunity to invest in FDIs for investment purposes.

Benchmark information:

The Fund is actively managed meaning that the Investment Manager uses its expertise to pick investments rather than tracking the allocation and therefore the performance of the benchmark. The Fund's performance is compared against the value of the following benchmark: MSCI EM Latin America Index.

The benchmark is not used to limit or constrain how the Fund's portfolio is constructed, nor is it part of a target set for the Fund's performance to match or exceed. The benchmark has been identified as a means by which investors can compare the Fund's performance and has been chosen because its constituents most closely represent the scope of the Fund's investable assets.

A majority of the Fund's assets could be components of the benchmark. The Investment Manager has discretion within the Fund's investment policy to invest away from the benchmark and sector requirements, and without regard to the weighting of benchmark assets, in order to take advantage of specific investment opportunities. The investment strategy of the Fund does not restrict the extent to which the portfolio holdings may deviate from the benchmark.

The MSCI EM Latin America Index captures large and mid-cap representation across 6 Emerging Markets countries in Latin America.

Stewart Investors Worldwide Equity Fund

Investment Policy:

The Fund invests primarily (at least 70% of its Net Asset Value) in a diverse portfolio of equity securities or equity-related securities which are listed, traded or dealt in on any of the Regulated Markets worldwide.

The Fund is not subject to any limitation on the portion of its Net Asset Value that may be invested in any one or more Emerging Markets, sector or any limitation on the market capitalisation of the companies in which it may invest.

Although the Fund has a global investment universe, the securities selected for investment based on the Investment Manager's approach may at times result in a portfolio that is concentrated in certain geographical area(s).

The Fund's maximum exposure to China A Shares including those listed on the ChiNext and/or STAR Boards (whether directly through the QFII/RQFII, the Stock Connects, and/or indirectly through equity linked or participation notes and collective investment schemes) will not exceed 50% of the Fund's Net Asset Value.

The Fund's maximum exposure to China B Shares (through direct investment) will not exceed 10% of the Fund's Net Asset Value.

The Fund may only use FDIs for purposes of hedging and efficient portfolio management. It is not intended that the Fund will avail of the opportunity to invest in FDIs for investment purposes.

Benchmark information:

The Fund is actively managed meaning that the Investment Manager uses its expertise to pick investments rather than tracking the allocation and therefore the performance of a benchmark. The Fund's performance is not managed in reference to a benchmark.

Stewart Investors Worldwide Leaders Sustainability Fund

Investment Policy:

The Fund invests primarily (at least 70% of its Net Asset Value) in a diverse portfolio of equity securities or equity-related securities of larger capitalisation companies which are listed, traded or dealt in on any of the Regulated Markets worldwide. Larger capitalisation companies are currently defined for the purposes of this policy as companies with a minimum investible market cap (free float) of US\$3 billion at the time of investment. The Investment Manager may review this definition as considered appropriate.

In relation to the term Leaders, this indicates the Fund will not invest in securities of small capitalisation companies. Small capitalisation companies are currently defined for the purposes of this policy as companies with a minimum investible market cap (free float) of less than US\$1 billion at the time of investment.

The Fund invests primarily in companies that are positioned to benefit from, and contribute to, sustainable development. Sustainable development is based on the Investment Manager's own philosophy explained in the paragraph below.

The Investment Manager's investment strategy is founded on the principle of stewardship, allocating capital to high quality companies with sound growth prospects and strong management teams. The Investment Manager believes that sustainability is a driver of investment returns and that incorporating these considerations fully into the investment process is the best way to protect and grow capital for clients over the long-term (at least five years). The Investment Manager takes a bottom-up, qualitative approach (i.e. focusing on analysing individual companies rather than countries or sectors) to finding and investing in reasonably priced, high quality companies that are well positioned to benefit from and contribute to sustainable development. The Investment Manager has a strong conviction that such companies face fewer risks and are better placed to deliver positive long-term, risk-adjusted returns (i.e. investment returns which take into account the associated risk taken in making the particular investment; higher short-term returns may often reflect higher risk). An output of the Fund's bottom-up investment process means that it does not seek to and actively avoids investing in companies with material exposure to what the Investment Manager believes, in its discretion, to be harmful products and services, as described in section 4.2 of Appendix 9 and as defined and published on the Stewart Investors' website www.stewartinvestors.com. The Investment Manager invests with capital preservation in mind, meaning it defines risk as losing client money, rather than deviation from a benchmark index. The Investment Manager's focus on quality companies rather than investing according to a benchmark index may lag in very strong liquidity-driven or momentum-led markets and may perform well when due recognition is given to companies with quality management teams, good long-term growth

prospects and sound balance sheets.

The Investment Manager assesses the overall quality of a target company by understanding:

- the quality of management which includes integrity, attitude to environmental and social impacts, corporate governance, long-term performance, attitude to risk and alignment with minority shareholders. The Investment Manager has a preference for stable, longterm (often multiple generational) stewards leading the company;
- ii. the quality of the franchise which includes the social usefulness of the products or services, their environmental impacts and efficiency, and responsible business practices; and
- iii. the quality of the financials which includes financial performance over the economic cycle, cash flows and debt, with a preference for net cash balance sheets (i.e. companies whose cash resources exceed their debt).

Sustainability is also a key part of the Investment Manager's engagement approach with topics ranging from labour rights to pollution. The Investment Manager believes that its role as a long-term investor and fiduciary of client capital is to provide the space for management teams to address sustainability issues which the wider capital markets may at times overlook. The Investment Manager does this through constructive, non-confrontational and relationship-based conversations with the companies held for clients.

The Fund is not subject to any limitation on the portion of its Net Asset Value that may be invested in any one or more Emerging Markets or any sector.

Although the Fund has a global investment universe, the securities selected for investment based on the Investment Manager's approach may at times result in a portfolio that is concentrated in certain geographical area(s).

The Fund's maximum exposure to China A Shares including those listed on the ChiNext and/or STAR Boards (whether directly through the QFII/RQFII, the Stock Connects, and/or indirectly through equity linked or participation notes and collective investment schemes) will not exceed 50% of the Fund's Net Asset Value.

The Fund's maximum exposure to China B Shares (through direct investment) will not exceed 10% of the Fund's Net Asset Value.

The Fund may only use FDIs for purposes of hedging and efficient portfolio management. It is not intended that the Fund will avail of the opportunity to invest in FDIs for investment purposes.

Benchmark information:

The Fund is actively managed meaning that the Investment Manager uses its expertise to pick investments rather than tracking the allocation and therefore the performance of the benchmark. The Fund's performance is compared against the value of the following benchmark: MSCI AC World Index.

The benchmark is not used to limit or constrain how the Fund's portfolio is constructed, nor is it part of a target set for the Fund's performance to match or exceed. The benchmark has been identified as a means by which investors can compare the Fund's performance and has been chosen because its constituents most closely represent the scope of the Fund's investable assets.

A majority of the Fund's assets could be components of the benchmark. The Investment Manager has discretion within the Fund's investment policy to invest away from the benchmark and sector requirements, and without regard to the weighting of benchmark assets, in order to take advantage

of specific investment opportunities. The investment strategy of the Fund does not restrict the extent to which the portfolio holdings may deviate from the benchmark.

The MSCI AC World Index captures large and mid-cap representation across 23 developed markets and 26 Emerging Markets countries

Stewart Investors Worldwide Sustainability Fund

Investment Policy:

The Fund invests primarily (at least 70% of its Net Asset Value) in a diversified portfolio of equity securities or equity-related securities which are listed, traded or dealt in on any of the Regulated Markets worldwide.

The Fund invests primarily in companies that are positioned to benefit from, and contribute to, sustainable development. Sustainable development is based on the Investment Manager's own philosophy explained in the paragraph below.

The Investment Manager's investment strategy is founded on the principle of stewardship, allocating capital to high quality companies with sound growth prospects and strong management teams. The Investment Manager believes that sustainability is a driver of investment returns and that incorporating these considerations fully into the investment process is the best way to protect and grow capital for clients over the long-term (at least five years). The Investment Manager takes a bottom-up, qualitative approach (i.e. focusing on analysing individual companies rather than countries or sectors) to finding and investing in reasonably priced, high quality companies that are well positioned to benefit from, and contribute to, sustainable development. The Investment Manager has a strong conviction that such companies face fewer risks and are better placed to deliver positive long-term, risk-adjusted returns (i.e. investment returns which take into account the associated risk taken in making the particular investment; higher short-term returns may often reflect higher risk). An output of the Fund's bottom-up investment process, means that it does not seek to and actively avoids investing in companies with material exposure to what the Investment Manager believes, in its discretion, to be harmful products and services, as described in section 4.2 of Appendix 9 and as defined and published on the Stewart Investors' website www.stewartinvestors.com. The Investment Manager invests with capital preservation in mind, meaning it defines risk as losing client money, rather than deviation from a benchmark index. The Investment Manager's focus on quality companies rather than investing according to a benchmark index may lag in very strong liquidity-driven or momentum-led markets and may perform well when due recognition is given to companies with quality management teams, good long-term growth prospects and sound balance sheets.

The Investment Manager assesses the overall quality of a target company by understanding:

- i. the quality of management which includes integrity, attitude to environmental and social impacts, corporate governance, long-term performance, attitude to risk and alignment with minority shareholders. The Investment Manager has a preference for stable, long-term (often multiple generational) stewards leading the company;
- ii. the quality of the franchise which includes the social usefulness of the products or services, their environmental impacts and efficiency, and responsible business practices; and
- iii. the quality of the financials which includes financial performance over the economic cycle, cash flows and debt, with a preference for net cash balance sheets (i.e. companies whose cash resources exceed their debt).

Sustainability is also a key part of the Investment Manager's engagement approach with topics ranging from labour rights to pollution. The Investment Manager believes that its role as a long-term investor and fiduciary of client capital is to provide the space for management teams to

address sustainability issues which the wider capital markets may at times overlook. The Investment Manager does this through constructive, non-confrontational and relationship-based conversations with the companies held for clients.

The Fund is not subject to any limitation on the portion of its Net Asset Value that may be invested in any one or more Emerging Markets, sector or any limitation on the market capitalisation of the companies in which it may invest. The Fund may invest less than 30% of its Net Asset Value in equity or equity-related securities of Russian companies (which are listed or traded on Regulated Markets).

Although the Fund has a global investment universe, the securities selected for investment based on the Investment Manager's approach may at times result in a portfolio that is concentrated in certain geographical area(s).

The Fund's maximum exposure to China A Shares including those listed on the ChiNext and/or STAR Boards (whether directly through the QFII/RQFII, the Stock Connects, and/or indirectly through equity linked or participation notes and collective investment schemes) will not exceed 50% of the Fund's Net Asset Value.

The Fund's maximum exposure to China B Shares (through direct investment) will not exceed 10% of the Fund's Net Asset Value.

The Fund may only use FDIs for purposes of hedging and efficient portfolio management. It is not intended that the Fund will avail of the opportunity to invest in FDIs for investment purposes.

Benchmark information:

The Fund is actively managed meaning that the Investment Manager uses its expertise to pick investments rather than tracking the allocation and therefore the performance of the benchmark. The Fund's performance is compared against the value of the following benchmark: MSCI AC World Index.

The benchmark is not used to limit or constrain how the Fund's portfolio is constructed, nor is it part of a target set for the Fund's performance to match or exceed. The benchmark has been identified as a means by which investors can compare the Fund's performance and has been chosen because its constituents most closely represent the scope of the Fund's investable assets.

A majority of the Fund's assets could be components of the benchmark. The Investment Manager has discretion within the Fund's investment policy to invest away from the benchmark and sector requirements, and without regard to the weighting of benchmark assets, in order to take advantage of specific investment opportunities. The investment strategy of the Fund does not restrict the extent to which the portfolio holdings may deviate from the benchmark.

The MSCI AC World Index captures large and mid-cap representation across 23 developed markets and 26 Emerging Markets countries.

BOND FUNDS

Each of the Bond Funds has a different investment objective, details of which are set out below.

Each of the Bond Funds will invest in convertible, exchangeable and non-exchangeable and non-convertible debt securities, fixed and floating rate bonds, zero coupon and discount bonds, transferable notes, mortgaged-backed and asset-backed securities, commercial paper, certificates of deposits of variable or fixed interest rates listed, traded or dealt in Regulated Markets. The Bond Funds may invest up to 10% of net assets in transferable securities that are not listed, traded or dealt in on Regulated Markets and may invest up to 10% in open ended collective investment schemes. These collective investment schemes will be established as UCITS under the UCITS Directive in any EU member state.

Each of the Bond Funds which indicate an investment objective or policy in a particular sector, geographic region objective will normally invest at least 70% of its non-cash assets in such securities to reflect the particular objective though it may invest in securities outside such sectors or markets when the Investment Manager considers it appropriate.

The following Bond Funds may invest more than 20% of their Net Asset Value in the securities of issuers located in Emerging Markets.

First Sentier Asia Strategic Bond Fund First Sentier Asian Quality Bond Fund First Sentier Emerging Markets Bond Fund

Investors should note that those Bond Funds which may invest more than 20% of their net assets in Emerging Markets should not constitute a substantial proportion of an investor's portfolio and may not be appropriate for all investors.

The following Bond Fund may invest more than 30% of its Net Asset Value in below investment grade debt securities.

First Sentier Asia Strategic Bond Fund First Sentier Emerging Markets Bond Fund First Sentier US High Yield Bond Fund First Sentier US High Yield Quality Bond Fund

Investors should note that those Bond Funds which may invest more than 30% of their net assets in below investment grade debt securities should not constitute a substantial proportion of an investor's portfolio and may not be appropriate for all investors.

Investing in China

The following Bond Funds may invest less than 30% of their Net Asset Value in onshore debt securities in the PRC via Bond Connect:

First Sentier Asia Strategic Bond Fund First Sentier Asian Quality Bond Fund First Sentier Emerging Markets Bond Fund First Sentier Global Bond Fund First Sentier Global Credit Income Fund First Sentier High Quality Bond Fund First Sentier Long Term Bond Fund

In determining whether an investment reflects a particular objective or policy in a geographic region or market, the Investment Manager will consider not only the principal trading market for the security or place of incorporation of the issuer but also the location of its principal activities and business interests, source of revenue and location of its substantial assets. Investments may be selected on an individual basis by a dedicated team of portfolio managers using a "bottom up" or "top down" approach (taking into account factors such as historic and expected returns, historic and expected volatility and liquidity) and drawing upon the research of the Investment Manager to assess the prospects for the investment.

A Fund may invest in the Shares of another Fund provided that that Fund does not hold shares in other funds. Where such an investment is made the Fund which is making the investment may not charge subscription, conversion or redemption fees on account of its investment in the Shares of the other Fund. In addition, the investing Fund may not charge the annual management fee charged by the Investment Manager in respect of that portion of its assets invested in the other Fund.

The Bond Funds may employ a portion of their assets in futures contracts, options, non-deliverable options, forward currency transactions, non-deliverable forwards, swaps, interest rate swaps, zerocoupon swaps, currency swaps, contracts for difference and credit default swaps for the purposes of efficient portfolio management and to hedge against exchange rate risk under the conditions and limitations as laid down by the Central Bank. Only one Fund. First Sentier Global Credit Income Fund, is permitted to invest in financial derivative instruments for investment purposes, such investment will be subject to the limits from time to time laid down by the Central Bank. The Bond Funds will use financial derivative instruments and will be leveraged, however, to the extent that the Bond Funds are leveraged, the limits described in Appendix 4 under the heading "Cover Requirements" will apply. Global exposure will be measured using either the commitment approach or value-at-risk ("VaR") method. If the commitment approach is used such exposure cannot exceed 100% of the Net Asset Value of the Fund. If absolute VaR is used, the absolute VaR calculates a Fund's VaR as a percentage of the Fund's Net Asset Value and is subject to an absolute VaR limit of 20% of its Net Asset Value. VaR is a statistical methodology that predicts, using historical data of at least one year, the likely maximum daily loss that the Fund could lose. The VaR is calculated daily to a 99% confidence level using a one month holding period, meaning there is a 1% statistical chance that the daily VaR limit may be exceeded. All the Bond Funds currently use the commitment approach apart from the First Sentier Global Credit Income Fund which uses absolute VaR. The Bond Funds current exposure to leverage will vary between low exposure, medium exposure and high exposure, with low exposure being less than 25% of the Fund's Net Asset Value, medium exposure being between 25% and 60% of the Fund's Net Asset Value and high exposure being more than 60% of the Fund's Net Asset Value. As an indication based on the use of leverage up to 31 May 2020 the Bond Funds can be categorised as follows:

Low exposure

First Sentier Emerging Markets Bond Fund First Sentier High Quality Bond Fund First Sentier Long Term Bond Fund First Sentier US High Yield Bond Fund First Sentier US High Yield Quality Bond Fund

Medium exposure

First Sentier Asia Strategic Bond Fund First Sentier Asian Quality Bond Fund First Sentier Global Bond Fund

The First Sentier Global Credit Income Fund falls in to the high exposure category.

Financial derivative instruments, in general, involve special risks and costs and may result in losses to a Fund. A fuller description of the risks associated with financial derivative instruments is set out in the section entitled "Risk Factors".

If any Fund intends to make use of financial derivative instruments for any purpose other than efficient portfolio management or to hedge against market or currency risks, this will be specified in the Investment Objectives and Investment Policies of the Fund.

As with any fund that invests primarily in bonds, the value of a Bond Fund's investments fluctuates in response to movements in interest rates in countries where the Bond Fund invests. Lower rated debt securities in which certain Bond Funds may invest offer higher yields than investment grade securities but generally have more risk and volatility, particularly in deteriorating economic periods, because of their reduced creditworthiness and greater chance of default. Investors' attention is drawn to the risks of investing in securities rated below investment grade as set out in the section headed "Risk Factors" above. Where a Fund's investment policy refers to ratings from a rating agency and where a security has multiple ratings, as long as at least one of the ratings satisfies the minimum requirement, the rule is deemed to be satisfied.

SFDR Disclosures

Pursuant to the SFDR, the Company is obliged to disclose certain information depending on the type of Fund, as follows:

- the manner in which Sustainability Risks are integrated into investment decisions and the results of the assessment of the likely impacts of Sustainability Risks on the returns of Fund ("Article 6 Disclosures");
- if relevant, information on how the promotion of environmental or social characteristics is met and, if an index is used as a reference, information on whether and how this index is consistent with those characteristics ("Article 8 Disclosures"); and
- if relevant, an explanation on how an objective of Sustainable Investment is to be attained or, if any index is used as a reference, information on how the index is aligned with that objective and how the index differs from a broad market index ("Article 9 Disclosures").

These disclosures are set out for the Bond Funds in **Appendix 9** as follows:

Bond Fund	Disclosure(s)
First Sentier Emerging Markets Bond Fund	Article 6
First Sentier High Quality Bond Fund	Article 6
First Sentier Long Term Bond Fund	Article 6
First Sentier US High Yield Bond Fund	Article 6
First Sentier US High Yield Quality Bond Fund	Article 6
First Sentier Asia Strategic Bond Fund	Article 6
First Sentier Asian Quality Bond Fund	Article 6
First Sentier Global Bond Fund	Article 6
First Sentier Global Credit Income Fund	Article 6

Profile of a Typical Investor

The following Funds are designed for investors seeking income and capital growth over the long term and who are prepared to accept at least a moderate level of volatility:

- First Sentier Asia Strategic Bond Fund - First Sentier Global Credit Income Fund

- First Sentier Asian Quality Bond Fund - First Sentier High Quality Bond Fund

- First Sentier Emerging Markets Bond Fund - First Sentier Long Term Bond Fund

- First Sentier Global Bond Fund - First Sentier US High Yield Bond Fund

- First Sentier US High Yield Quality Bond

Fund

Information for Distributors

Distributors will find information regarding the manufacturer's product assessment under Article 24(2) of Directive 2014/65/EU on Markets In Financial Instruments via the Company's website: www.firstsentierinvestors.com/informationfordistributors.

First Sentier Asia Strategic Bond Fund

Investment Objective:

Aims to achieve total return, consisting of both income and capital gains, through investment in a diversified portfolio of fixed income and similar transferable instruments issued primarily by government and corporate entities in Asia.

Investment Policy:

The Fund invests primarily (at least 70% of its Net Asset Value) in debt securities of governments or quasi-government organization issuers in Asia and/or issuers organised, headquartered or having their primary business operations in Asia. The Fund may also invest less than 30% of its Net Asset Value in treasury bonds of the United States Government. The Fund is actively managed without reference to a benchmark.

The Investment Manager will strategically allocate debt securities based on a combination of top-down and bottom-up analysis. The top-down analysis focuses on optimising the Fund's exposure to a range of risk factors such as credit spread, duration, country and currency. In order to make decisions on the appropriate exposure to these factors, the Investment Manager undertakes an ongoing assessment of the drivers of returns, such as interest rates, the macro-economic outlook, inflation expectations, fiscal and external account balances, market sentiment and geo-political issues. The bottom-up analysis focuses on assessing an individual debt security's default risk and value relative to similar debt securities in the market with information such as country/sector and company-specific analysis. Each investment is subject to analysis from the Investment Manager's credit specialists who assess the creditworthiness of the issuer at the time of investment and monitor it continually for changes.

The Fund is not subject to any limitation on the portion of its Net Asset Value that may be invested in investment grade debt securities (rated as Baa3 or above by Moody's Investor Services, Inc. or BBB- or above by Standard & Poor's Corporation or other recognised rating agencies), below investment grade debt and convertible securities, or if unrated, of comparable quality as determined by the Investment Manager. The Fund's investment in debt securities may include securities with loss-absorption features (including contingent convertible debt securities, senior non-preferred debt, instruments issued under the resolution regime for financial institutions and other capital instruments issued by banks or other financial institutions) which will be less than 30% of the Fund's Net Asset Value.

In addition, the Fund will not invest more than 10% of its Net Asset Value in debt securities issued by and/or guaranteed by a single sovereign issuer which is below investment grade.

The Fund is not subject to any limitation on the portion of its Net Asset Value that may be invested in debt securities in any one or more emerging markets in Asia, or any sector. In respect of the Fund's exposure to PRC, investment in onshore PRC debt securities and offshore debt securities denominated in RMB (including Dim Sum bonds) will be less than 30% of the Fund's Net Asset Value.

The debt securities in which the Fund invests are mainly denominated in US dollars or Asian currencies.

Although the Fund has a regional investment universe, the securities selected for investment based on the Investment Manager's approach may at times result in a portfolio that is concentrated in certain countries.

The Fund may invest less than 30% of its Net Asset Value in onshore debt securities in the PRC via Bond Connect.

The Fund may only use FDIs for purposes of hedging and efficient portfolio management. It is not intended that the Fund will avail of the opportunity to invest in FDIs for investment purposes.

For defensive purposes during periods of perceived uncertainty and volatility (e.g. market or major crisis), the Fund may also hold all or part of its assets in cash and/or US Treasuries.

Benchmark information:

The Fund is actively managed meaning that the Investment Manager uses its expertise to pick investments rather than tracking the allocation and therefore the performance of a benchmark.

The Fund's performance is not managed in reference to a benchmark.

First Sentier Asian Quality Bond Fund

Investment Objective:

To achieve long term returns through investment in a diversified portfolio of investment grade fixed income and similar transferable instruments issued primarily by government and corporate entities in Asia.

Investment Policy:

The Fund invests primarily (at least 70% of its Net Asset Value) in debt securities of governments or quasi-government organization issuers in Asia and/or issuers organised, headquartered or having their primary business operations in Asia. The Fund invests at least 70% of its Net Asset Value in investment grade debt securities and convertible securities (rated as Baa3 or above by Moody's Investor Services Inc or BBB- or above by Standard & Poor's Corporation or other recognised rating agencies) or if unrated, of comparable quality as determined by the Investment Manager. The Fund's investment in debt securities may include securities with loss-absorption features (including contingent convertible debt securities, senior non-preferred debt, instruments issued under the resolution regime for financial institutions and other capital instruments issued by banks or other financial institutions) which will be less than 30% of the Fund's Net Asset Value.

The Fund is not subject to any limitation on the portion of its Net Asset Value that may be invested in debt securities in any one or more emerging markets in Asia, or any sector. In respect of the Fund's exposure to PRC, investment in onshore PRC debt securities and offshore debt securities denominated in RMB (including Dim Sum bonds) will be less than 30% of the Fund's Net Asset Value.

The debt securities in which the Fund invests are mainly denominated in US dollars or other major currencies.

Although the Fund has a regional investment universe, the securities selected for investment based on the Investment Manager's approach may at times result in a portfolio that is concentrated in certain countries.

The Fund may invest less than 30% of its Net Asset Value in onshore debt securities in the PRC via Bond Connect.

The Fund will not invest more than 10% of its Net Asset Value in debt securities issued by and/or guaranteed by a single sovereign issuer which is below investment grade.

The Fund may only use FDIs for purposes of hedging and efficient portfolio management. It is not intended that the Fund will avail of the opportunity to invest in FDIs for investment purposes.

Benchmark information:

The Fund is actively managed meaning that the Investment Manager uses its expertise to pick investments rather than tracking the allocation and therefore the performance of the benchmark. The Fund's performance is compared against the value of the following benchmark: J.P. Morgan JACI Investment Grade Index.

The benchmark is not used to limit or constrain how the Fund's portfolio is constructed, nor is it part of a target set for the Fund's performance to match or exceed. The benchmark has been identified as a means by which investors can compare the Fund's performance and has been chosen because its constituents most closely represent the scope of the Fund's investable assets.

A majority of the Fund's assets could be components of the benchmark. The Investment Manager has discretion within the Fund's investment policy to invest away from the benchmark requirements, and without regard to the weighting of benchmark assets, in order to take advantage of specific investment opportunities. The investment strategy of the Fund does not restrict the extent to which the portfolio holdings may deviate from the benchmark.

The J.P. Morgan JACI Investment Grade Index consists of liquid investment grade US dollar-denominated debt instruments issued out of Asia ex Japan region.

First Sentier Global Bond Fund

Investment Objective:

To provide a total return greater than the FTSE World Government Bond Index ("WGBI").

Investment Policy:

The Fund invests primarily (at least 70% of its Net Asset Value) in debt securities of governments or quasi-government organization issuers and/or issuers from countries organised, headquartered or having their primary business operations in the WGBI Index, although in the event of unusual market conditions, investments in countries not included in the WGBI Index may be included and may constitute up to 50% of the Net Asset Value of the Fund.

No more than 10% of the Fund's Net Asset Value will be invested in any country outside of the United States, the European Union, the United Kingdom, Switzerland, Australia, Canada, New Zealand, Japan or Norway and less than 30% of the Fund's Net Asset Value in aggregate will be invested outside these countries. The Fund will hold securities of issuers from at least three countries.

The Fund will normally invest at least 70% of its Net Asset Value in investment grade debt securities (rated as Baa3 or above by Moody's Investor Services, Inc or BBB- or above by Standard & Poor's Corporation, or other recognised rating agencies), or, if unrated, of comparable quality as determined by the Investment Manager. The Fund is not constrained as to the maximum maturity of its portfolio securities. The Fund may hold less than 30% of its Net Asset Value in debt securities rated below investment grade or if unrated, of comparable quality as determined by the Investment Manager. The Fund's investment in debt securities may include securities with loss-absorption features (including contingent convertible debt securities, senior non-preferred debt, instruments issued under the resolution regime for financial institutions and other capital instruments issued by banks or other financial institutions) which will be less than 30% of the Fund's Net Asset Value.

The Fund is not subject to any limitation on the portion of its Net Asset Value that may be invested in debt securities in any sector.

Although the Fund has a global investment universe, the securities selected for investment based on the Investment Manager's approach may at times result in a portfolio that is concentrated in certain geographical area(s).

The Fund may invest less than 30% of its Net Asset Value in onshore debt securities in the PRC via Bond Connect.

The Fund will not invest more than 10% of its Net Asset Value in debt securities issued by and/or guaranteed by a single sovereign issuer which is below investment grade.

The Fund may only use FDIs for purposes of hedging and efficient portfolio management. It is not intended that the Fund will avail of the opportunity to invest in FDIs for investment purposes.

Benchmark information:

As noted above, the Fund's investment objective is to provide a total return greater than WGBI. The Fund is actively managed meaning that the Investment Manager uses its expertise to pick investments rather than tracking the allocation and therefore the performance of the benchmark. The Fund's performance is compared against the value of WGBI.

The benchmark is not used to limit or constrain how the Fund's portfolio is constructed, although there are certain limits which apply as set out in the investment policy of the Fund above. The benchmark is part of a target set for the Fund's performance to match or exceed and may also be used to compare the Fund's performance. A majority of the Fund's assets could be components of the benchmark. The Investment Manager has discretion within the Fund's investment policy to invest away from the benchmark requirements, and without regard to the weighting of benchmark assets, in order to take advantage of specific investment opportunities.

WGBI is broad index providing exposure to the global sovereign fixed income market. The index measures the performance of fixed-rate, local currency, investment-grade sovereign bonds. It comprises sovereign debt from over 20 countries, denominated in a variety of currencies.

First Sentier High Quality Bond Fund

Investment Objective:

To provide a total return greater than the Bloomberg US Aggregate Government/Credit Bond Index.

Investment Policy:

The Fund invests primarily (at least 70% of its Net Asset Value) in debt securities of governments or quasi-government organization issuers and/or issuers organised, headquartered or having their primary business operations in the countries included in the Bloomberg US Aggregate Government/Credit Bond Index. No more than 10% of the Fund's Net Asset Value will be invested in any one country outside the United States, the European Union, the United Kingdom, Switzerland, Australia, Canada, New Zealand, Japan or Norway and less than 30% of the Fund's Net Asset Value in aggregate will be invested outside these countries. The Investment Manager intends to ensure at least 70% of the Fund's Net Asset Value will be exposed to United States Dollars.

The Fund will normally invest 80% of its Net Asset Value in high quality investment grade debt securities (rated as A3 or above by Moody's Investor Services, Inc or A- or above by Standard & Poor's Corporation or other recognised rating agencies) or, if unrated, of comparable quality as determined by the Investment Manager. The average portfolio duration of the Fund ranges from two to eight years. The Fund's investment in debt securities may include securities with loss-absorption features (including contingent convertible debt securities, senior non-preferred debt, instruments issued under the resolution regime for financial institutions and other capital instruments issued by banks or other financial institutions) which will be less than 30% of the Fund's Net Asset Value.

For the avoidance of doubt, up to 20% of the Fund's Net Asset Value may be invested in debt securities which are rated below investment grade or, if unrated, of comparable quality as determined by the Investment Manager.

The Fund is not subject to any limitation on the portion of its Net Asset Value that may be invested in debt securities in any sector.

The Fund will not invest more than 10% of its Net Asset Value in debt securities issued by and/or guaranteed by a single sovereign issuer which is below investment grade.

The Fund may invest less than 30% of its Net Asset Value in onshore debt securities in the PRC via Bond Connect.

The Fund may only use FDIs for purposes of hedging and efficient portfolio management. It is not intended that the Fund will avail of the opportunity to invest in FDIs for investment purposes.

Benchmark information:

As noted above, the Fund's investment objective is to provide a total return greater than the Bloomberg US Aggregate Government/Credit Bond Index. The Fund is actively managed meaning that the Investment Manager uses its expertise to pick investments rather than tracking the allocation and therefore the performance of the benchmark. The Fund's performance is compared against the value of the following benchmark: Bloomberg US Aggregate Government/Credit Bond Index.

The benchmark is not used to limit or constrain how the Fund's portfolio is constructed, although there are certain limits which apply as set out in the investment policy of the Fund above. The benchmark is part of a target set for the Fund's performance to match or exceed and may also be used to compare the Fund's performance. A majority of the Fund's assets could be components of the benchmark. The Investment Manager has discretion within the Fund's investment policy to invest away from the benchmark requirements, and without regard to the weighting of benchmark assets, in order to take advantage of specific investment opportunities.

The Bloomberg US Aggregate Government/Credit Bond Index is composed of bonds with at least one year maturity that are investment grade (rated Baa3 or higher by Moody's or BBB- or higher by S&P, if unrated by Moody's).

First Sentier Long Term Bond Fund

Investment Objective:

To provide a total return greater than the FTSE US Government Bond 5+ years Index.

Investment Policy:

The Fund invests at least 70% of its Net Asset Value in debt securities of governments or quasigovernment organization issuers and/or issuers organised, headquartered or having their primary business operations in United States or in United States Dollar denominated debt securities (including up to 10% of its Net Asset Value in U.S. Dollar cash deposits).

The Fund is not subject to any limitation on the portion of its Net Asset Value that may be invested in investment grade corporate and government debt securities (rated A3 or above by Moody's Investor Services, Inc or A- or above by Standard and Poor's Corporation, or other recognised ratings agencies) or, if unrated, of comparable quality as determined by the Investment Manager. The Fund's investment in debt securities may include securities with loss-absorption features (including contingent convertible debt securities, senior non-preferred debt, instruments issued

under the resolution regime for financial institutions and other capital instruments issued by banks or other financial institutions) which will be less than 30% of the Fund's Net Asset Value.

The Fund is not subject to any limitation on the portion of its Net Asset Value that may be invested in debt securities in any sector.

The Fund will hold securities from at least 6 different issues. The maximum investment in any non-government issuer rated Aa2 or above by Moody's Investor Services Inc, or AA or above by Standard and Poor's Corporation will be 10% of the net assets of the Fund. The maximum investment in any issuer rated below Aa2, but A3 or above by Moody's Investor Services Inc or below AA but A- or above by Standard and Poor's Corporation will be 5% of the Fund's net assets. The Fund will not hold more than 10% of the total issue of any non-governmental security.

The Fund will not invest more than 10% of its Net Asset Value in debt securities issued by and/or guaranteed by a single sovereign issuer which is below investment grade.

The Fund may invest less than 30% of its Net Asset Value in onshore debt securities in the PRC via Bond Connect.

The Fund may only use FDIs for purposes of hedging and efficient portfolio management. It is not intended that the Fund will avail of the opportunity to invest in FDIs for investment purposes.

Benchmark information:

As noted above, the Fund's investment objective is to provide a total return greater than the FTSE US Government Bond 5+ years Index. The Fund is actively managed meaning that the Investment Manager uses its expertise to pick investments rather than tracking the allocation and therefore the performance of the benchmark. The Fund's performance is compared against the value of the following benchmark: FTSE US Government Bond 5+ years Index.

The benchmark is not used to limit or constrain how the Fund's portfolio is constructed. It is part of a target set for the Fund's performance to match or exceed and may also be used to compare the Fund's performance. A majority of the Fund's assets could be components of the benchmark. The Investment Manager has discretion within the Fund's investment policy to invest away from the benchmark requirements, and without regard to the weighting of benchmark assets, in order to take advantage of specific investment opportunities. The investment strategy of the Fund does not restrict the extent to which the portfolio holdings may deviate from the benchmark

The FTSE US Government Bond 5+ years Index consists of fixed-rate, local currency, investment grade sovereign bonds issued by the US government with a remaining average life of 5 years or greater.

First Sentier Emerging Markets Bond Fund

Investment Objective:

The Fund aims to achieve a total investment return from income and capital appreciation.

Investment Policy:

The Fund invests primarily (at least 80% of its Net Asset Value) in debt securities issued or guaranteed by governments or quasi-government organization issuers, financial institutions or companies in Emerging Market Countries or their agencies and by companies established or having significant operations in Emerging Market Countries.

The Fund may also invest up to 20% of its Net Asset Value in debt securities of companies which are not established in Emerging Market Countries but which may conduct a portion of their business operations in Emerging Market Countries.

The majority of the Fund will be invested in debt securities denominated in US dollars.

The Fund is not subject to any limitation on the portion of its Net Asset Value that may be invested in investment grade debt securities (rated as Baa3 or above by Moody's Investor Services, Inc. or BBB- or above by Standard & Poor's Corporation or other recognised rating agencies), below investment grade and unrated debt securities. The Fund is not subject to any limitation on the portion of its Net Asset Value that may be invested in debt securities rated below investment grade or if unrated, of comparable quality as determined by the Investment Manager.

The Fund is not subject to any limitation on the portion of its Net Asset Value that may be invested in debt securities in any one or more Emerging Market Countries, or any sector.

The Fund may invest less than 30% of its Net Asset Value in onshore debt securities in the PRC via Bond Connect.

The Fund may only use FDIs for purposes of hedging and efficient portfolio management. It is not intended that the Fund will avail of the opportunity to invest in FDIs for investment purposes.

Benchmark information:

The Fund is actively managed meaning that the Investment Manager uses its expertise to pick investments rather than tracking the allocation and therefore the performance of the benchmark. The Fund's performance is compared against the value of the following benchmark: J.P. Morgan EMBI Global Diversified Index.

The benchmark is not used to limit or constrain how the Fund's portfolio is constructed, nor is it part of a target set for the Fund's performance to match or exceed. The benchmark has been identified as a means by which investors can compare the Fund's performance and has been chosen because its constituents most closely represent the scope of the Fund's investable assets.

A majority of the Fund's assets could be components of the benchmark. The Investment Manager has discretion within the Fund's investment policy to invest away from the benchmark requirements, and without regard to the weighting of benchmark assets, in order to take advantage of specific investment opportunities. The investment strategy of the Fund does not restrict the extent to which the portfolio holdings may deviate from the benchmark.

The J.P. Morgan EMBI Global Diversified Index is a uniquely weighted USD-denominated emerging markets sovereign index. It has a distinct distribution scheme which allows a more even distribution of weights among the countries in the index.

First Sentier Global Credit Income Fund

Investment Objective:

The Fund aims to achieve a total investment return from income and capital appreciation.

Investment Policy:

The Fund invests predominantly in a diversified portfolio of global corporate debt securities which are listed, traded or dealt in on Regulated Markets worldwide.

The Fund's strategy is to earn an income and capital returns from its investments, controlling risk through careful security selection and monitoring, combined with broad diversification. The increased credit risk of corporate debt compared to government debt means that these investments have the potential to deliver higher returns over the medium term compared to cash. The Fund may invest in investment grade (rated as Baa3 or above by Moody's Investors Services, Inc, or BBB- or above by Standard & Poor's corporation or other recognised rating agencies) and/or below investment grade debt securities, or, if unrated, of comparable quality as determined by the Investment Manager. The Fund's investment in debt securities may include securities with loss-absorption features (including contingent convertible debt securities, senior non-preferred debt, instruments issued under the resolution regime for financial institutions and other capital instruments issued by banks or other financial institutions) which will be less than 30% of the Fund's Net Asset Value.

The Fund may invest less than 30% of its Net Asset Value in onshore debt securities in the PRC via Bond Connect.

The Fund invests in financial derivative instruments to manage interest rate sensitivity, credit risk and hedge currency risk subject to the conditions and the limits laid down from time to time by the Central Bank. In addition to using these instruments for efficient portfolio management purposes, the Fund may invest in derivative instruments for investment purposes. These instruments are futures contracts, options, non-deliverable options, forward currency transactions, non-deliverable forwards, swaps, interest rate swaps, zero-coupon swaps, currency swaps, contracts for difference and credit default swaps.

Benchmark information:

The Fund is actively managed meaning that the Investment Manager uses its expertise to pick investments rather than tracking the allocation and therefore the performance of a benchmark. The Fund's performance is not managed in reference to a benchmark.

First Sentier US High Yield Bond Fund

Investment Objective:

Aims to achieve a total return, consisting of both income and capital gains, through investment in a diversified portfolio of fixed income securities and instruments (as set out below).

Investment Policy:

The Fund invests at least 75% of its Net Asset Value in a diversified portfolio of below investment grade (rated as Ba1 or below by Moody's Investor Services, Inc or BB+ or below by Standard & Poor's Corporation, or other recognised rating agencies, or, if unrated, of comparable quality as determined by the Investment Manager) corporate debt securities, including preferred securities, convertibles (which will embed optionality to convert into equity or equity-related securities, and in this sense may embed leverage which is not expected to be material), and warrants, securitized mortgage backed securities (which do not embed derivatives or leverage), issued by issuers:

- a) headquartered or having their primary business operations in the United States of America or Canada, such Canadian investments not exceeding 30% of the Fund's Net Asset Value; or
- b) headquartered or having their primary business operations outside the United States of America or Canada, such Canadian investments not exceeding 30% of the Fund's Net Asset Value, provided such securities are USD denominated debt securities issued for purchase in the US domestic market.

The Fund may also invest less than 25% of its Net Asset Value in the following USD and non-USD denominated instruments:

- a) investment grade debt securities of corporations, governments or quasi-government organizations headquartered or having their primary business operations within the United States of America, Canada or other countries (such as European countries, developed countries in Asia and emerging markets).
- b) below investment grade debt securities of corporations, governments or quasi-government organizations headquartered or having their primary business operations in countries other than the United States of America or Canada (such as European countries, developed countries in Asia and emerging markets).

The Fund is not expected to hold more than 10% of its assets in equity and equity-related securities (including warrants) that it receives in connection with its ownership of certain debt securities, which may subsequently converted into equity and equity-related securities in accordance with their terms.

The Investment Manager will strategically allocate debt securities through an investment process that combines fundamental, bottom-up credit selection, with continuous top-down portfolio risk management. The top-down portfolio risk management analysis focuses on risk control. The risk of default by an issuer is assessed against stringent and quantifiable requirements including minimum asset coverage levels (being the estimated value of an issuer relative its outstanding debt) and estimated free cash flows of the issuer as determined by the Investment Manager. For the bottom-up credit selection process, each investment (whether it is rated or unrated) is subject to analysis from the Investment Manager's credit specialists who assess the creditworthiness of the issuer at the time of investment and monitor it continually for changes. The debt securities in which the Fund invests are primarily denominated in US dollars.

As a substitute for directly acquiring bonds issued by eligible issuers, the Fund may, for example for efficient cash management purposes, selectively enter into:

- a) single name credit default swaps under which the Fund takes credit exposure to any such issuer; and
- b) index credit default swaps referencing the CDX High Yield Index (CDX.NA.HY) published by IHS Markit or its successor(s). This Index is composed of one hundred (100) liquid North American entities with high yield credit ratings that trade in the credit default swap market. Under the terms of these index credit default swaps, the Fund takes credit exposure to each of these North American entities, website: http://www.markit.com/Documentation/Product/CDX

in each case in return for fixed rate payments that the Fund will receive in return for assuming this credit exposure, until such time as a "credit event" occurs. In normal circumstances such investments are not expected to exceed 10% of the Fund. See the section headed "Credit Default Swaps" in section A 10.1, "Additional Derivatives Risks" above for further information.

The Fund may only use FDIs for purposes of hedging and efficient portfolio management. It is not intended that the Fund will avail of the opportunity to invest in FDIs for investment purposes.

Benchmark information:

The Fund is actively managed meaning that the Investment Manager uses its expertise to pick investments rather than tracking the allocation and therefore the performance of the benchmark. The Fund's performance is compared against the value of the following benchmark: ICE BofAML US High Yield Constrained Index.

The benchmark is not used to limit or constrain how the Fund's portfolio is constructed, nor is it part of a target set for the Fund's performance to match or exceed. The benchmark has been identified as a means by which investors can compare the Fund's performance and has been chosen because its constituents most closely represent the scope of the Fund's investable assets.

A majority of the Fund's assets could be components of the benchmark. The Investment Manager has discretion within the Fund's investment policy to invest away from the benchmark requirements, and without regard to the weighting of benchmark assets, in order to take advantage of specific investment opportunities. The investment strategy of the Fund does not restrict the extent to which the portfolio holdings may deviate from the benchmark.

The ICE BofAML US High Yield Constrained Index is comprised of US dollar denominated below investment grade corporate debt publicly issued in the US domestic market

First Sentier US High Yield Quality Bond Fund

Investment Objective:

Aims to achieve a total return, consisting of both income and capital gains, through investment in a diversified portfolio of fixed income securities and instruments (as set out below).

Investment Policy:

The Fund invests at least 75% of its Net Asset Value in a diversified portfolio of below investment grade (rated as between Ba1 and B3 by Moody's Investor Services, Inc or between BB+ and B-by Standard & Poor's Corporation, or other recognised rating agencies, or, if unrated, of comparable quality as determined by the Investment Manager) corporate debt securities, including preferred securities, convertibles (which will embed optionality to convert into equity or equity-related securities, and in this sense may embed leverage which is not expected to be material), and warrants, securitized mortgage backed securities (which do not embed derivatives or leverage), issued by issuers:

- a) headquartered or having their primary business operations in the United States of America or Canada, such Canadian investments not exceeding 30% of the Fund's Net Asset Value; or
- b) headquartered or having their primary business operations outside the United States of America or Canada, such Canadian investments not exceeding 30% of the Fund's Net Asset Value), provided such securities are USD denominated debt securities issued for purchase in the US domestic market.

The Fund may also invest less than 25% of its Net Asset Value in the following USD and non-USD denominated instruments:

- a) investment grade debt securities of corporations, governments or quasi-government organizations headquartered or having their primary business operations within the United States of America, Canada or other countries (such as European countries, developed countries in Asia and emerging markets).
- b) below investment grade debt securities (rated as between Ba1 and B3 by Moody's Investor Services, Inc or between BB+ and B- by Standard & Poor's Corporation, or other recognised rating agencies, or, if unrated, of comparable quality as determined by the Investment Manager) of corporations, governments or quasi-government organizations headquartered or having their primary business operations in countries other than the United States of America or Canada (such as European countries, developed countries in Asia and emerging markets).

No more than 10% of the Fund's net assets may be invested in debt securities with a rating of lower than B3/B- by both Moody's and S&P, respectively or which are deemed to be of equivalent quality by the Investment Manager.

The Fund is not expected to hold more than 10% of its assets in equity and equity-related securities (including warrants) that it receives in connection with its ownership of certain debt securities, which may subsequently converted into equity and equity-related securities in accordance with their terms.

The Fund will strategically allocate debt securities through an investment process that combines fundamental, bottom-up credit selection, with continuous top-down portfolio risk management. The top-down portfolio risk management analysis focuses on risk control. The risk of default by an issuer is assessed against stringent and quantifiable requirements including minimum asset coverage levels (being the estimated value of an issuer relative its outstanding debt) and estimated free cash flows of the issuer as determined by the Investment Manager. For the bottom-up credit selection process, each investment (whether it is rated or unrated) is subject to analysis from the Investment Manager's credit specialists who assess the creditworthiness of the issuer at the time of investment and monitor it continually for changes. The debt securities in which the Fund invests are primarily denominated in US dollars.

As a substitute for directly acquiring bonds issued by eligible issuers the Fund may, for example for efficient cash management purposes, selectively enter into:

- a) single name credit default swaps under which the Fund takes credit exposure to any such issuer; and
- b) index credit default swaps referencing the CDX High Yield Index (CDX.NA.HY) published by IHS Markit or its successor(s). This Index is composed of one hundred (100) liquid North American entities with high yield credit ratings that trade in the credit default swap market. Under the terms of these index credit default swaps, the Fund takes credit exposure to each of these North American entities, website: http://www.markit.com/Documentation/Product/CDX

in each case in return for fixed rate payments that the Fund will receive in return for assuming this credit exposure, until such time as a "credit event" occurs. In normal circumstances such investments are not expected to exceed 10% of the Fund. See the section headed "Credit Default Swaps" in section A 10.1, "Additional Derivatives Risks" above for further information.

The Fund may only use FDIs for purposes of hedging and efficient portfolio management. It is not intended that the Fund will avail of the opportunity to invest in FDIs for investment purposes.

Benchmark information:

The Fund is actively managed meaning that the Investment Manager uses its expertise to pick investments rather than tracking the allocation and therefore the performance of the benchmark. The Fund's performance is compared against the value of the following benchmark: ICE BofAML BB-B US High Yield Constrained Index. The benchmark is not used to limit or constrain how the Fund's portfolio is constructed, nor is it part of a target set for the Fund's performance to match or exceed. The benchmark has been identified as a means by which investors can compare the Fund's performance and has been chosen because its constituents most closely represent the scope of the Fund's investable assets.

A majority of the Fund's assets could be components of the benchmark. The Investment Manager has discretion within the Fund's investment policy to invest away from the benchmark requirements, and without regard to the weighting of benchmark assets, in order to take advantage of specific investment opportunities. The investment strategy of the Fund does not restrict the extent to which the portfolio holdings may deviate from the benchmark.

The ICE BofAML BB-B US High Yield Constrained Index is a modified market capitalization-weighted index of US dollar denominated below investment grade corporate debt publicly issued in the US domestic market.

MULTI-ASSET FUNDS

Each of the Multi-Asset Funds will subject to its respective investment objective and policy seek to provide investors with a mix of different asset classes described below, namely (i) equity and equity related securities, (ii) bonds and other debt securities; (iii) collective investment schemes; (iv) cash and short-term investments; (v) financial derivative instruments; (vi) property (indirectly, via investment in REITS); and/or (vii) commodities (indirectly, via financial derivatives instruments).

The Investment Manager has the flexibility to allocate investments between asset classes at its discretion and in response to changes in market conditions taking into consideration factors such as liquidity, cost and relative attractiveness of individual securities and issuers available in the market. In doing so, the Investment Manager will seek to provide risk/return benefits that are not typically achievable by investing in a single asset class. It does so by considering, on a top down basis, the risk/return profile of a given asset class and comparing it against the risk/return profiles of the other asset classes. The Investment Manager then adjusts the exposure of the portfolio as a whole, so that it has exposure to the overall risk/return profile the Investment Manager believes is most likely to provide the relevant Multi-Asset Fund's investment objective.

The investment process (which applies to all asset classes) uses asset allocation to reflect economic climate expectations and dynamically adjusts to market developments, thereby exploiting market inefficiencies. Investments are selected by a dedicated team of portfolio managers within the Investment Manager using a predominantly "top down" asset allocation approach, taking into account disciplined quantitative factors such as historic and expected returns, historic and expected volatility and liquidity with qualitative expertise, across a broad opportunity set of markets and financial instruments. In determining whether an investment reflects a particular objective or policy in a geographic region or market, the Investment Manager will consider not only the principal trading market for the security or place of incorporation of the issuer but also the location of its principal activities and business interests, source of revenue and location of its substantial assets.

Investors should note that those Multi-Asset Funds which may invest more than 20% of their net assets in Emerging Markets (including the First Sentier Multi Asset Growth and Income Fund) should not constitute a substantial proportion of an investor's portfolio and may not be appropriate for all investors.

In addition, investors should note that those Multi-Asset Funds which may invest more than 30% of their net assets in below investment grade debt securities (including the First Sentier Multi Asset Growth and Income Fund) should not constitute a substantial proportion of an investor's portfolio and may not be appropriate for all investors.

By investing in a Multi-Asset Fund, capital is at risk. There is no guarantee that a Multi-Asset Fund will deliver positive returns over a given period of time.

Equity and equity related securities

The Multi-Asset Funds may invest in equity and equity related securities (including warrants, preference shares, rights issues, convertible bonds, depository receipts such as ADR and GDR, equity linked or participation notes) that are listed, traded or dealt on Regulated Markets, provided that each Fund may not invest more than 15% of its Net Asset Value in aggregate in warrants or equity linked or participation notes. Each of the Multi-Asset Funds may invest up to 10% of its Net Asset Value in transferable securities that are not listed, traded or dealt in on Regulated Markets.

As with all asset classes, the Investment Manager will select equity securities based predominantly on a top-down analysis. The top-down analysis will focus on optimising exposure to a range of risk factors relevant to equity securities, such as economic growth projections, monetary policy, country specific trends and market specific trends. Each investment will be subject to analysis from the Investment Manager's analyst who assess the individual issuer at the time of investment (including expected returns, historic and expected volatility and liquidity) and monitor it continually for changes.

Investing in China

The Multi-Asset Funds may invest in China A Shares and China B Shares, as described in the sections entitled "Risks of Investing in China A Shares and other eligible PRC securities and futures via QFII/RQFII" and "Risks Specific to Investment in Eligible China A Shares via the Stock Connects".

The table below details which Multi-Asset Funds may invest directly or indirectly in China A Shares, and their maximum exposure, as a percentage of a Multi-Asset Fund's NAV.

Fund	Maximum	Total maximum exposure to China A Shares			
	QFII/RQFII	Stock Connects	Equity linked or participatio n notes	Open ended collective investment schemes	
First Sentier Multi-Asset Growth and Income Fund	0%	20%	15%	10%	20%

All of the Multi-Asset Funds may invest up to 10% of their NAV directly in China B Shares through the Chinese Stock Exchanges.

The Multi-Asset Funds may invest less than 30% of their Net Asset Value in onshore debt securities in the PRC via Bond Connect.

Bonds and other debt securities

The Multi-Asset Funds may invest in convertible, exchangeable and non-exchangeable and non-convertible debt securities, fixed and floating rate bonds, zero coupon and discount bonds, mortgaged-backed, asset-backed securities, inflation linked bonds, commercial paper, certificates of deposits of variable or fixed interest rates listed, traded or dealt in Regulated Markets.

The Multi-Asset Funds may invest up to 10% of net assets in transferable securities that are not listed, traded or dealt in on Regulated Markets.

As with all asset classes, the Investment Manager will select debt securities based predominantly on a top-down analysis. The top-down analysis will focus on optimising exposure to a range of risk factors relevant to debt securities, such as credit spread, duration, country and currency. Each investment will be subject to analysis from the Investment Manager's credit specialists who assess the creditworthiness of the issuer at the time of investment and monitor it continually for changes.

As with any fund that invests in bonds, the value of a Multi-Asset Fund's investments fluctuates in response to movements in interest rates in countries where the Multi-Asset Fund invests. Lower rated debt securities offer higher yields than investment grade securities but generally have more risk and volatility, particularly in deteriorating economic periods, because of their reduced creditworthiness and greater chance of default. Investors' attention is drawn to the risks of investing in securities rated below investment grade as set out in the section headed "Risk Factors" above. Where a Fund's investment policy refers to ratings from a rating agency and where a security has multiple ratings, as long as at least one of the ratings satisfies the minimum requirement, the rule is deemed to be satisfied.

Collective Investment Schemes

The Investment Manager may invest in open-ended collective investment schemes (including exchange traded funds). The Investment Manager will select collective investment schemes which provide a more efficient or cost effective way to obtain exposure to an asset class or classes that the Multi-Asset Funds could otherwise invest in directly and will take into consideration the fees and performance history of the relevant scheme. Some of the Multi-Asset Funds (as indicated below in the "Investment Policy" section of the given Fund) may invest more than 10% of its Net Asset Value in such schemes.

These collective investment schemes will be established as UCITS under the UCITS Directive in any EU member state or as AIFs which satisfy the requirements of the Regulations and guidance issued pursuant thereto by the Central Bank. A Multi-Asset Fund may invest in the Shares of another Fund of the Company provided that that other Fund does not in turn hold shares in other Funds of the Company. Where such an investment is made, the Multi-Asset Fund which is making the investment may not charge subscription, conversion or redemption fees on account of its investment in the Shares of the other Fund. In addition, the investing Multi-Asset Fund may not charge the annual management fee charged by the Investment Manager in respect of that portion of its assets invested in the other Fund.

Cash and short-term investments

The Multi-Asset Funds may invest in cash deposits and short-term securities listed, traded or dealt in on a Regulated Market. The short-term securities in which the Multi-Asset Funds may invest will include securities such as commercial paper, certificates of deposit, treasury bills and bankers' acceptances all rated above investment grade or in the opinion of the Investment Manager to be of comparable quality. For defensive purposes during periods of perceived uncertainty and volatility (e.g. market crash or major financial crisis), each Multi-Asset Fund may also hold all or part of its assets in fixed or floating rate corporate and/or government debt securities, asset-backed and mortgage-backed securities which must be rated at least investment grade or in the opinion of the Investment Manager to be of comparable quality and which are listed, traded or dealt in on a Regulated Market.

Financial derivative instruments

Each of the Multi-Asset Funds may, for investment purposes, hedging purposes or efficient portfolio management purposes, as described in the relevant Multi-Asset Fund's investment policy and subject to the conditions and limitations as laid down by the Central Bank, employ a portion of its assets in the following financial derivative instruments: futures contracts, options, non-deliverable options, forward currency transactions, non-deliverable forwards, swaps, interest rate swaps, currency swaps, contracts for difference, total return swaps, credit default swaps and credit default swaptions

Certain instruments in which the Multi-Asset Funds may invest, such as equity linked or participation notes, may contain an embedded derivative component, the impact of which is included in the exposure descriptions below.

The Multi-Asset Funds will use financial derivative instruments and will be leveraged, however, to the extent that the Multi-Asset Funds are leveraged, the limits described in Appendix 4 under the heading "Cover Requirements" will apply.

Global exposure will be measured using the commitment approach and such exposure cannot exceed 100% of the Net Asset Value of the Fund. The commitment approach measures the global exposure related solely to positions on financial derivative instruments which are converted into equivalent positions on the underlying assets.

Financial derivative instruments, in general, involve special risks and costs and may result in losses to a Fund. A fuller description of the risks associated with financial derivative instruments is set out in the section entitled "Risk Factors".

Property

Each of the Multi-Asset Funds may invest up to 25% of Net Asset Value indirectly in property, through REITs and other collective investment schemes. A REIT is a closed-end investment company that owns assets related to real estate such as buildings, land and real estate securities. The REITs in which a Fund may invest must be subject to corporate governance mechanisms which apply to companies or which are equivalent to those that apply to companies, must be managed by an entity which is subject to national regulation for the purpose of investor protection and whose shares or units must be transferable securities listed, traded or dealt in on a Regulated Market. Issuers that will qualify for investment principally engage in the ownership, management, financing, purchase and sale of land and residential, commercial or industrial real estate. As with all asset classes, property investments are selected by a dedicated team of portfolio managers within the Investment Manager using a predominantly "top down" asset allocation approach. In particular, the Investment Manager seeks investments that best represent the property asset class as a whole, as regards diversification and income. The Multi-Asset Funds shall not invest directly in property.

Commodities

Each of the Multi-Asset Funds may invest up to 20% of Net Asset Value indirectly in commodities. Exposure to commodities will be achieved through commodity indices that are UCITS eligible, such as the S&P GSCI Commodities Index, the Thomson Reuters CRB Index and the Bloomberg Commodities Index. As with all asset classes, commodity indices are selected by a dedicated team of portfolio managers within the Investment Manager using a predominantly "top down" asset allocation approach. In particular, the indices are then assessed as regards their allocations to particular sub-sectors (eg, energy, industrial and precious metals, agriculture) and the Investment Manager selects commodity indices which provide the most appropriate contribution to the relevant Multi-Asset Fund's investment objective. The Multi-Asset Funds will use the financial derivative instruments described above and/or exchange traded funds to gain exposure to such indices. The Multi-Asset Funds shall not invest directly in commodities.

Information for Distributors

Distributors will find information regarding the manufacturer's product assessment under Article 24(2) of Directive 2014/65/EU on Markets In Financial Instruments via the Company's website www.firstsentierinvestors.com/informationfordistributors.

SFDR Disclosures

Pursuant to the SFDR, the Company is obliged to disclose certain information depending on the type of Fund, as follows:

- the manner in which Sustainability Risks are integrated into investment decisions and the results of the assessment of the likely impacts of Sustainability Risks on the returns of Fund ("Article 6 Disclosures");
- if relevant, information on how the promotion of environmental or social characteristics is met and, if an index is used as a reference, information on whether and how this index is consistent with those characteristics ("Article 8 Disclosures"); and
- if relevant, an explanation on how an objective of Sustainable Investment is to be attained or, if any index is used as a reference, information on how the index is aligned with that objective and how the index differs from a broad market index ("Article 9 Disclosures").

These disclosures are set out for the Multi Asset Funds in **Appendix 9** as follows:

Multi-Asset Fund	Disclosure(s)
First Sentier Multi-Asset Growth and Income Fund	Article 6

Profile of a Typical Investor

The following Multi-Asset Funds are designed for investors seeking capital growth and income over the long term utilising a fully flexible approach to asset allocation:

First Sentier Multi-Asset Growth and Income Fund

First Sentier Multi-Asset Growth and Income Fund

Investment Objective

The investment objective of the Fund is to generate capital appreciation and income over the long term.

Investment Policy

The Investment Manager has the flexibility to allocate investments between asset classes at its discretion and seeks to balance the exposure of the Fund as a whole, so that the Fund has exposure to the overall risk/return profile the Investment Manager believes is most likely to provide the Fund's investment objective. The Investment Manager may change the Fund's asset class allocations in response to the change in the market conditions taking into consideration factors such as liquidity, cost and relative attractiveness of individual securities and issuers available in the market. Within each asset class, the Investment Manager selects investments using a top down approach, with a view to exploiting market inefficiencies.

The Fund is not subject to any formal limitation on the portion of its Net Asset Value that may be invested in any region, country (developed or emerging), industry, sector or the market capitalization of the companies in which it may invest.

The Fund is managed without reference to an index.

Typically the Fund's indicative allocation is to invest 20% to 80% of its Net Asset Value directly or indirectly in equity securities. However the Fund may also invest directly or indirectly up to 80% of its Net Asset Value in bonds and other debt securities. Such indirect exposure will be obtained via the other asset types or classes in which the Fund may invest, as described in the section entitled

"Multi-Asset Funds" above (e.g., equity-related securities, collective investment schemes or financial derivative instruments).

The Fund may not have exposure of more than 10% of its Net Asset Value in debt securities issued and/or guaranteed by a single sovereign issuer (including its government, public or local authority) which is below investment grade.

The Fund may invest up to 50% of its Net Asset Value in below investment grade debt securities (rated as between Ba1 and B3 by Moody's Investor Services, Inc or between BB+ and B- by Standard & Poor's Corporation, or other recognised rating agencies, or, if unrated, of comparable quality as determined by the Investment Manager) of corporations, governments or quasi-government organizations.

The Fund's investment in debt securities may include securities with loss-absorption features (including contingent convertible debt securities, senior non-preferred debt, instruments issued under the resolution regime for financial institutions and other capital instruments issued by banks or other financial institutions) which will be less than 10% of the Fund's Net Asset Value. The Fund may also invest in asset-backed securities and/or mortgage-backed securities but any such investment will be less than 30% of its Net Asset Value. Such securities are a type of debt security whose value and income payments are derived from an underlying pool of assets held by the issuer. The underlying pool of assets is referred to as 'collateral'. The Fund may hold securities with various types of collateral, but some examples include residential mortgages, commercial mortgages, consumer loans, car loans, credit card loans, student loans and corporate loans. Such securities will not embed any leverage and may be issued by banks, credit institutions or corporations.

The Fund may invest more than 10% of its Net Asset Value in open-ended collective investment schemes (including exchange traded funds). For avoidance of doubt, the Fund is not subject to any formal limitation for such investments other than the UCITS restrictions set out in Appendix 3. Notwithstanding, the Fund normally does not intend to invest substantially in such investments at all times and may only do so at times when the Investment Manager considers making such investments will provide better risk adjusted return and/or be more cost effective to implement the Fund's strategy in the interest of the Fund's end investors.

The Fund may invest less than 30% of its Net Asset Value in onshore debt securities in the PRC via Bond Connect.

The Fund may invest up to 50% of its Net Asset Value in financial derivative instruments for purposes of hedging, efficient portfolio management and investment in order to gain cost effective, indirect exposure to the asset classes in which the Fund can invest directly. The particular financial derivative instruments in which the Fund can invest are set out above, in the paragraph entitled "Financial Derivative Instruments" of the section entitled "Multi-Asset Funds".

The Fund's maximum exposure to China A Shares including those listed on the ChiNext and/or STAR Boards (whether directly through the Stock Connects, and/or indirectly through equity linked or participation notes and collective investment schemes) will not exceed 20% of the Fund's Net Asset Value.

The Fund's maximum exposure to China B Shares (through direct investment) will not exceed 10% of the Fund's Net Asset Value.

Benchmark information:

The Fund is actively managed meaning that the Investment Manager uses its expertise to pick investments rather than tracking the allocation and therefore the performance of a benchmark.

The Fund's performance is not managed in reference to a benchmark

Investment Techniques and Instruments (all Funds)

The Investment Manager may, where the Investment Manager deems it appropriate in order to pursue the investment return objective of a Fund, employ investment techniques and instruments, within the limits set forth in Appendix 4 ("Investment Techniques and Instruments") for efficient portfolio management purposes, such as to reduce risk, reduce cost or to generate additional capital or income for a Fund, and/or to engage in currency hedging transactions. Only certain Funds (where specified in their investment policies) will avail of the opportunity to invest in financial derivative instruments for investment purposes. This means that the Fund may use financial derivative instruments for return enhancement purposes. No other existing Fund will be permitted to invest in financial derivative instruments without prior shareholder approval (other than in respect of equity linked or participation notes which may contain an embedded derivative component).

Call options may be purchased to hedge an anticipated increase in the price of the underlying asset and to protect against rising market. Put options can be purchased to hedge an anticipated decrease in the price of the underlying asset and to protect against market decreases. A covered option writing strategy may be utilised to enhance the returns of the portfolio and to reduce risk on long stock through premiums received. The Company may undertake the trading of futures in its Funds as a means of managing market risk of both cash inflows and outflows, as well as to hedge against anticipated increases or decreases in the prices of underlying assets. The Company would purchase futures in order to protect against rising prices and sell futures contracts to protect against declining prices. The Company may use currency forwards (including non-deliverable forwards) as an effective tool for managing currency risk. Forward contracts will be used for hedging and currency management of both local and foreign currencies. Contracts for difference may be used for hedging a position in the underlying asset by taking an opposite position in the contract for difference market. Credit default swaps may be used to allow the transfer of potential default risk of an underlying asset, usually a bond, to a counterparty, and may be used to hedge the credit risk profile of underlying assets.

The Company shall supply to a Shareholder on request supplementary information in relation to the quantitative risk management limits applied by it, the risk management methods used by it and any recent developments in the risks and yields characteristics for the main categories of investment. A list of the Regulated Markets on which such derivative instruments may be quoted or traded is set out in **Appendix 5**. A description of the current conditions and limits laid down by the Central Bank in relation to financial derivative instruments is set out in **Appendix 4**.

The Company's risk management policy which enables it to measure, monitor and manage risks associated with the use of financial derivative instruments is available, upon request, from the registered office of the Company or the Investment Manager.

Securities Financing Transactions Regulation

The Company may also engage in stock lending transactions and enter into repurchase agreements for efficient portfolio management purposes in accordance with the current conditions and limits laid down by the Central Bank which are also set out in **Appendix 4**. However, as of the date of this Prospectus, it is not intended that the Funds shall enter into stock lending transactions, repurchase agreements or reverse repurchase agreements within the meaning of the Securities Financing Transactions Regulation.

Sub-underwriting Transactions

The Investment Manager may engage in sub-underwriting transactions on behalf of a Fund. The Investment Manager may only engage in sub-underwriting in relation to securities which the relevant Fund may invest in directly in accordance with the investment objective and policies of the Fund and the restrictions set out under "Investment Restrictions" above and in circumstances where the issues offering price or price range is considered at the time by the Investment Manager to be more attractive than the current or future market price. A Fund shall maintain at all times

sufficient liquid assets or readily marketable securities to cover any of its obligations under any sub-underwriting arrangements.

In a sub-underwriting transaction an investment bank will underwrite an issue of securities and will in turn sub-underwrite the issue with various investors such as the Fund in return for a fee. Any fees received by the Investment Manager for sub-underwriting on behalf of a Fund will be paid into the assets of the relevant Fund.

APPENDIX 2 - CHARACTERISTICS OF CLASSES OF SHARES BY FUND

General Characteristics:

Share Class	Minimum Initial Investment*	Minimum Subsequent Investment	Minimum Holding	Sales Charge
All Class I	US\$ 1,000 GBP£1,000 HKD \$7,500 AUS\$ 1,500 Euro€ 1,000 RMB 6,700 SG\$ 1,000 CHF 1,000 JPY 110,000 SEK 10,000	US\$ 500 GBP £500 HKD \$4,000 AUS\$ 700 Euro€ 500 RMB 3,350 SG\$ 100 CHF 500 JPY 55,000 SEK 5,000	US\$ 1,000 GBP£1,000 HKD \$7,500 AUS\$ 1,500 Euro€ 1,000 RMB 6,700 SG\$ 1,000 CHF 1,000 JPY 110,000 SEK 10,000	Up to 5.0%
All Class III (Excluding Class III (G)) Class III (G) **	US\$ 500,000 GBP£ 350,000 AUS\$ 500,000 Euro€ 500,000 HK\$ 3,500,000 JPY 50,000,000 RMB 3,500,000 SG\$ 500,000 CAD\$ 250,000	N/A	US\$ 500,000 GBP£ 350,000 AUS\$ 500,000 Euro€ 500,000 HK\$ 3,500,000 JPY 50,000,000 RMB 3,500,000 SG\$ 500,000 CAD\$ 250,000	Up to 5.0%
,	IN/A	IN/A	03\$ 500,000	Ορ ιο 5.0%
All Class IV	US\$ 1,500	US\$ 1,000	US\$ 1,500	Up to 5.0%
All Class V *	US\$ 500,000 GBP£ 350,000 Euro€ 500,000	N/A	US\$ 500,000 GBP£ 350,000 Euro€ 500,000	Up to 5.0%
All Class VI	US\$ 1,000 GBP£1,000 HKD \$7,500 AUS\$ 1,500 Euro€ 1,000 RMB 6,700 SG\$ 1,000 CHF 1,000 JPY 110,000 SEK 10,000	N/A	US\$ 1,000 GBP£1,000 HKD \$7,500 AUS\$ 1,500 Euro€ 1,000 RMB 6,700 SG\$ 1,000 CHF 1,000 JPY 110,000 SEK 10,000	Up to 5.0%
All Class E ***	US\$ 100,000 GBP£100,000 HKD \$750,000 AUS\$ 150,000 Euro€ 100,000 RMB 670,000 SG\$ 100,000 CHF 100,000 JPY 11,000,000	N/A	US\$ 100,000 GBP£100,000 HKD \$750,000 AUS\$ 150,000 Euro€ 100,000 RMB 670,000 SG\$ 100,000 CHF 100,000 JPY 11,000,000	Up to 5.0%

Share Class	Minimum Initial Investment*	Minimum Subsequent Investment	Minimum Holding	Sales Charge
All Class Z *** ^	US\$ 10,000,000 GBP £10,000,000 HKD \$75,000,000 AUS\$ 15,000,000 Euro €10,000,000 RMB 67,000,000 SG\$ 10,000,000 CHF 10,000,000 JPY 1,100,000,000 SEK 100,000,000	N/A	US\$ 10,000,000 GBP £10,000,000 HKD \$75,000,000 AUS\$ 15,000,000 Euro €10,000,000 RMB 67,000,000 SG\$ 10,000,000 CHF 10,000,000 JPY 1,100,000,000 SEK 100,000,000	Up to 5.0%

^{*} The Directors reserve the right at any time to close Class V (Distributing) to further subscriptions.

^{**} Class III (G) in the Stewart Investors Worldwide Leaders Sustainability Fund is closed to new investors.

^{***} The Directors reserve the right at any time to close Class E and/or Class Z Shares to further subscriptions. Please note that with effect from 9 December 2021 the Minimum Initial Investment and the Minimum Holding for Class E Shares increased from US\$1,000 (or currency equivalent) to US\$100,000 (or currency equivalent). These increases only apply to new Shareholders in these Share Classes on or after this date.

[^] These classes are reserved for and are only available for subscription by institutional investors or clients of the Investment Manager or of the Sub-Investment Managers who agree to enter into a separate contractual arrangement with the Investment Manager or Sub-Investment Manager in respect of the Shares.

Other Fund Details:

Name of Funds	Class of Shares	Hedged Currency Class	Initial Offer Price	Distributing Policy	Distribution Frequency	Investment Management fee per annum
FSSA Asia	I	No		Accumulation	N/A	1.75%
Opportunities Fund	I (Distributing)	No	US \$10	Distributing	Semi-Annually	1.75%
	I (Hedged P)	Yes	US \$10	Accumulation	N/A	1.75%
	l (Australian Dollar)	No	AU \$10	Accumulation	N/A	1.75%
	l (Australian Dollar Distributing)	No	AU \$10	Distributing	Semi-Annually	1.75%
	I (Australian Dollar Hedged N)	Yes	AU \$10	Accumulation	N/A	1.75%
	I (Australian Dollar Hedged P)	Yes	AU \$10	Accumulation	N/A	1.75%
	l (Euro)	No	EUR 10	Accumulation	N/A	1.75%
	l (Euro Distributing)	No	EUR 10	Distributing	Semi-Annually	1.75%
	I (CHF)	No	CHF 10	Accumulation	N/A	1.75%
	I (CHF Distributing)	No	CHF 10	Distributing	Semi-Annually	1.75%
	l (Hong Kong Dollar)	No		Accumulation	N/A	1.75%
	l (Hong Kong Dollar Distributing)	No	HK \$100	Distributing	Semi-Annually	1.75%
	l (Hong Kong Dollar Hedged P)	Yes	HK \$100	Accumulation	N/A	1.75%
	(Renminbi)	No	RMB 100	Accumulation	N/A	1.75%
-	l (Renminbi Distributing)	No	RMB 100	Distributing	Semi-Annually	1.75%
	I (Renminbi Hedged N)	Yes	RMB 100	Accumulation	N/A	1.75%
	I (Renminbi Hedged P)	Yes	RMB 100	Accumulation	N/A	1.75%
	l (Singapore Dollar)	No	SG \$10	Accumulation	N/A	1.75%
	l (Singapore Dollar Distributing)	No	SG \$10	Distributing	Semi-Annually	1.75%
	l l	Yes	SG \$10	Accumulation	N/A	1.75%

Name of Funds	Class of Shares	Hedged Currency Class	Initial Offer Price	Distributing Policy	Distribution Frequency	Investment Management fee per annum
	(Singapore					
	Dollar Hedged N)					
		Yes	SG \$10	Accumulation	N/A	1.75%
	(Singapore Dollar Hedged P)					
	III	No		Accumulation	N/A	1%
	III (Distributing)	No	US \$10	Distributing	Semi-Annual	1.00%
	III (Hedged P)	Yes	US \$10	Accumulation	N/A	1.00%
	III (Australian Dollar)	No	AU \$10	Accumulation	N/A	1.00%
	III (Australian Dollar Distributing)	No	AU \$10	Distributing	Semi-Annually	1.00%
	III (Australian Dollar Hedged N)	Yes	AU \$10	Accumulation	N/A	1.00%
	III (Australian Dollar Hedged P)	Yes	AU \$10	Accumulation	N/A	1.00%
	III (Hong Kong Dollar)	No	HK \$100	Accumulation	N/A	1.00%
	III (Hong Kong Dollar Distributing)	No	HK \$100	Distributing	Semi-Annually	1.00%
	III (Hong Kong Dollar Hedged P)	Yes	HK \$100	Accumulation	N/A	1.00%
	III (Renminbi)	No	RMB 100	Accumulation	N/A	1.00%
	III (Renminbi Distributing)	No	RMB 100	Distributing	Semi-Annually	1.00%
	III (Renminbi Hedged N)	Yes	RMB 100	Accumulation	N/A	1.00%
	III (Renminbi Hedged P)	Yes	RMB 100	Accumulation	N/A	1.00%
	III (Singapore Dollar)	No	SG \$10	Accumulation	N/A	1.00%
	III (Singapore Dollar Distributing)	No	SG \$10	Distributing	Semi-Annually	1.00%
	III (Singapore Dollar Hedged N)	Yes	SG \$10	Accumulation	N/A	1.00%
	IIÍ	Yes	SG \$10	Accumulation	N/A	1.00%

Name of Funds	Class of Shares	Hedged Currency Class	Initial Offer Price	Distributing Policy	Distribution Frequency	Investment Management fee per annum
	(Singapore Dollar Hedged P)					
	VI	No	US \$10	Accumulation	N/A	1%
	VI (Distributing)	No	US \$10	Distributing	Semi-Annually	1%
	VI (Euro)	No	EUR 10	Accumulation	N/A	1%
	VI (Euro Distributing)	No	EUR 10	Distributing	Semi-Annually	1%
	VI (Sterling)	No	GBP £10	Accumulation	N/A	1%
	VI (Sterling Distributing)	No	GBP £10	Distributing	Semi-Annually	1%
	VI (CHF)	No	CHF 10	Accumulation	N/A	1%
	VI (CHF Distributing)	No	CHF 10	Distributing	Semi-Annually	1%
	E (Euro)	No	EUR 10	Accumulation	N/A	0.85%
	E	No	US \$10	Accumulation	N/A	0.85%
	E (GBP)	No	GBP10	Accumulation	N/A	0.85%

Name of Funds	Class of Shares	Hedged Currency Class	Initial Offer Price	Distributing Policy	Distribution Frequency	Investment Management fee per annum
FSSA Asia	I	No	US \$10	Accumulation	N/A	1.50%
Pacific All Cap Fund	I (Distribution)	No	US \$10	Distributing	Semi-Annually	1.50%
	I (Hedged P)	Yes	US \$10	Accumulation	N/A	1.50%
	l (Australian Dollar)	No	AU \$10	Accumulation	N/A	1.50%
	I (Australian Dollar Distributing)	No	AU \$10	Distributing	Semi-Annually	1.50%
	I (Australian Dollar Hedged N)	Yes	AU \$10	Accumulation	N/A	1.50%
	I (Australian Dollar Hedged P)	Yes	AU \$10	Accumulation	N/A	1.50%
	I (Euro)	No	EUR 10	Accumulation	N/A	1.50%
	(Euro Distributing)	No	EUR 10	Distributing	Semi-Annually	1.50%
	I (CHF)	No	CHF 10	Accumulation	N/A	1.50%
	(CHF Distributing)	No	CHF 10	Distributing	Semi-Annually	1.50%
	(Renminbi)	No	RMB 100	Accumulation	N/A	1.50%
	(Renminbi Distributing)	No	RMB 100	Distributing	Semi-Annually	1.50%
	I (Renminbi Hedged N)	Yes	RMB 100	Accumulation	N/A	1.50%
	I (Renminbi Hedged P)	Yes	RMB 100	Accumulation	N/A	1.50%
	I (Singapore Dollar)	No	SG \$10	Accumulation	N/A	1.50%
	I (Singapore Dollar Distributing)	No	SG \$10	Distributing	Semi-Annually	1.50%
	I (Singapore Dollar Hedged N)	Yes	SG \$10	Accumulation	N/A	1.50%
	I (Singapore Dollar Hedged P)	Yes	SG \$10	Accumulation	N/A	1.50%
	Class I (Sterling)	No	GBP £10	Accumulation	N/A	1.50%
	Class I (Sterling - Distributing)	No	GBP £10	Distributing	Semi-Annually	1.50%
	III	No		Accumulation	N/A	1.00%
	III (Distributing)	No	US \$10	Distributing	Semi-Annually	1.00%
	III (Hedged P)	Yes	US \$10	Accumulation	N/A	1.00%
	III (Australian Dollar)	No	AU \$10	Accumulation	N/A	1.00%
	III	No	AU \$10	Distributing	Semi-Annually	1.00%

Name of Funds	Class of Shares	Hedged Currency Class	Initial Offer Price	Distributing Policy	Distribution Frequency	Investment Management fee per annum
	(Australian Dollar Distributing)					
	III (Australian Dollar Hedged N)	Yes	AU \$10	Accumulation	N/A	1.00%
	III (Australian Dollar Hedged P)	Yes	AU \$10	Accumulation	N/A	1.00%
	III (Renminbi)	No	RMB 100	Accumulation	N/A	1.00%
	III (Renminbi Distributing)	No	RMB 100	Distributing	Semi-Annually	1.00%
	III (Renminbi Hedged N)	Yes	RMB 100	Accumulation	N/A	1.00%
	III (Renminbi Hedged P)	Yes	RMB 100	Accumulation	N/A	1.00%
	III (Singapore Dollar)	No	SG \$10	Accumulation	N/A	1.00%
	III (Singapore Dollar Distributing)	No	SG \$10	Distributing	Semi-Annually	1.00%
	III (Singapore Dollar Hedged N)	Yes	SG \$10	Accumulation	N/A	1.00%
	III (Singapore Dollar Hedged P)	Yes	SG \$10	Accumulation	N/A	1.00%
	VI	No	US \$10	Accumulation	N/A	1.00%
	VI	No	US \$10	Distributing	Semi-Annually	1.00%
	VI (Euro)	No		Accumulation	N/A	1.00%
	VI (Euro)	No	EUR 10	Distributing	Semi-Annually	1.00%
	VI (Sterling)	No	GBP £10	Accumulation	N/A	1.00%
	VI (Sterling)	No	GBP £10	Distributing	Semi-Annually	1.00%
	VI (CHF)	No	CHF 10	Accumulation	N/A	1.00%
	VI (CHF)	No	CHF 10	Distributing	Semi-Annually	1.00%

Name of Funds	Class of Shares	Hedged Currency Class	Initial Offer Price	Distributing Policy	Distribution Frequency	Investment Management fee per annum
FSSA Asia	I	No		Accumulation	N/A	1.5%
Focus Fund	I (Distributing)	No		Distributing	Semi-Annually	1.5%
	I (Hedged P)	Yes	US \$10	Accumulation	N/A	1.5%
	l (Australian Dollar)	No	AU \$10	Accumulation	N/A	1.5%
	I (Australian Dollar Distributing)	No	AU \$10	Distributing	Semi-Annually	1.5%
	I (Australian Dollar Hedged N)	Yes	AU \$10	Accumulation	N/A	1.5%
	I (Australian Dollar Hedged P)	Yes	AU \$10	Accumulation	N/A	1.5%
	I (Euro)	No	EUR 10	Accumulation	N/A	1.5%
	I (Euro Distributing)	No	EUR 10	Distributing	Semi-Annually	1.5%
	I (CHF)	No	CHF 10	Accumulation	N/A	1.5%
	I (CHF Distributing)	No	CHF 10	Distributing	Semi-Annually	1.5%
	I (Hong Kong Dollar)	No	HK \$100	Accumulation	N/A	1.5%
	I (Hong Kong Dollar Distributing)	No	HK \$100	Distributing	Semi-Annually	1.5%
	I (Hong Kong Dollar Hedged P)	Yes	HK \$100	Accumulation	N/A	1.5%
	l (Renminbi)	No	RMB 100	Accumulation	N/A	1.5%
	l (Renminbi Distributing)	No	RMB 100	Distributing	Semi-Annually	1.5%
	I (Renminbi Hedged N)	Yes	RMB 100	Accumulation	N/A	1.5%
	I (Renminbi Hedged P)	Yes	RMB 100	Accumulation	N/A	1.5%
	l (Singapore Dollar)	No	SG \$10	Accumulation	N/A	1.5%
	I (Singapore Dollar Distributing)	No	SG \$10	Distributing	Semi-Annually	1.5%
	l (Singapore Dollar Hedged N)	Yes	SG \$10	Accumulation	N/A	1.5%
	I (Singapore Dollar Hedged P)	Yes	SG \$10	Accumulation	N/A	1.5%
	Class I (Sterling)	No	GBP £10	Accumulation	N/A	1.5%
	Class I	No	GBP £10	Distributing	Semi-Annually	1.5%

Name of Funds	Class of Shares	Hedged Currency Class	Initial Offer Price	Distributing Policy	Distribution Frequency	Investment Management fee per annum
	(Sterling -					
	Distributing)					
	III	No		Accumulation	N/A	0.85%
	III	No	US \$10	Distributing	Semi-Annually	0.85%
	(Hedged D)	Yes	US \$10	Accumulation	N/A	0.85%
	(Hedged P)	No	AU \$10	Accumulation	N/A	0.85%
	(Australian	INO	AO \$10	Accumulation	IN/A	0.03 //
	Dollar)	NI-	A11.040	Distribution	O A	0.050/
	III (Australian Dollar	No	AU \$10	Distributing	Semi-Annually	0.85%
	Distributing)					
	III	Yes	AU \$10	Accumulation	N/A	0.85%
	(Australian Dollar	. 55	7.0 4.0	7.000		0.0070
	Hedged N)					
	III	Yes	AU \$10	Accumulation	N/A	0.85%
	(Australian Dollar Hedged P)					
	III	No	HK \$100	Accumulation	N/A	0.85%
	(Hong Kong Dollar)					
	III	No	HK \$100	Distributing	Semi-Annually	0.85%
	(Hong Kong Dollar				j	
	Distributing)					
	III	Yes	HK \$100	Accumulation	N/A	0.85%
	(Hong Kong Dollar Hedged P)					
	III	No	RMB	Accumulation	N/A	0.85%
	(Renminbi)		100			
	(Renminbi	No	RMB 100	Distributing	Semi-Annually	0.85%
	Distributing)		DMD	Δ 1	N1/A	0.050/
	(Renminbi	Yes	RMB 100	Accumulation	N/A	0.85%
	Hedged N)	Yes	RMB	Accumulation	N/A	0.85%
	(Renminbi Hedged P)	res	100	Accumulation	IN/A	0.65%
	III	No	SG \$10	Accumulation	N/A	0.85%
	(Singapore Dollar)	NO	σσφισ	Accumulation	IN/A	0.0070
	III	No	SG \$10	Distributing	Semi-Annually	0.85%
	(Singapore Dollar Distributing)				John Fill Today	3.0070
	III	Yes	SG \$10	Accumulation	N/A	0.85%
	(Singapore Dollar Hedged N)		σσ ψ.σ	7 toodinatation		0.0070
	III	Yes	SG \$10	Accumulation	N/A	0.85%
	(Singapore Dollar Hedged P)		σσ ψ.σ	7.000		0.0070
	VI	No	US \$10	Accumulation	N/A	0.85%
	VI (Distributing)	No	US \$10	Distributing	Semi-Annually	0.85%
	VI (Euro)	No		Accumulation	N/A	0.85%
	VI (Euro	No	EUR 10	Distributing	Semi-Annually	0.85%
	Distributing)		000.015		21/2	0.050/
	VI (Sterling)	No	GBP £10	Accumulation	N/A	0.85%
	VI (Sterling Distributing)	No	GBP £10	Distributing	Semi-Annually	0.85%

Name of Funds	Class of Shares	Hedged Currency Class	Initial Offer Price	Distributing Policy	Distribution Frequency	Investment Management fee per annum
	VI (CHF)	No	CHF 10	Accumulation	N/A	0.85%
	VI (CHF Distributing)	No	CHF 10	Distributing	Semi-Annually	0.85%

Name of Funds	Class of Shares	Hedged Currenc y Class	Initial Offer Price	Distributing Policy	Distribution Frequency	Investment Management fee per annum
FSSA All China Fund	I	No	US \$10	Accumulation	N/A	1.75%
	I (Distributing)	No	US \$10	Distributing	Semi- Annually	1.75%
	I (Hedged P)	Yes	US \$10	Accumulation	N/A	1.75%
	I (Hedged P Distributing)	Yes	US \$10	Distributing	Semi- Annually	1.75%
	I (Hedged N)	Yes	US \$10	Accumulation	N/A	1.75%
	I (Hedged N Distributing)	Yes	US \$10	Distributing	Semi- Annually	1.75%
	I (Australian Dollar)	No	AU \$10	Accumulation	N/A	1.75%
	I (Australian Dollar Distributing)	No	AU \$10	Distributing	Semi- Annually	1.75%
	I (Australian Dollar Hedged P)	Yes	AU \$10	Accumulation	N/A	1.75%
	I (Australian Dollar Hedged P Distributing)	Yes	AU \$10	Distributing	Semi- Annually	1.75%

Name of Funds	Class of Shares	Hedged Currenc y Class	Initial Offer Price	Distributing Policy	Distribution Frequency	Investment Management fee per annum
	I (Australian Dollar Hedged N)	Yes	AU \$10	Accumulation	N/A	1.75%
	I (Australian Dollar Hedged N Distributing)	Yes	AU \$10	Distributing	Semi- Annually	1.75%
	I (Euro)	No	EUR 10	Accumulation	N/A	1.75%
	I (Euro Distributing)	No	EUR 10	Distributing	Semi- Annually	1.75%
	I (Euro Hedged P)	Yes	EUR 10	Accumulation	N/A	1.75%
	I (Euro Hedged P Distributing)	Yes	EUR 10	Distributing	Semi- Annually	1.75%
	I (Euro Hedged N)	Yes	EUR 10	Accumulation	N/A	1.75%
	I (Euro Hedged N Distributing)	Yes	EUR 10	Distributing	Semi- Annually	1.75%
	I (SEK)	No	SEK 10	Accumulation	N/A	1.75%
	I (SEK Distributing)	No	SEK 10	Distributing	Semi- Annually	1.75%
	I (SEK Hedged P)	Yes	SEK 10	Accumulation	N/A	1.75%

Name of Funds	Class of Shares	Hedged Currenc y Class	Initial Offer Price	Distributing Policy	Distribution Frequency	Investment Management fee per annum
	I (SEK Hedged P Distributing)	Yes	SEK 10	Distributing	Semi- Annually	1.75%
	I (SEK Hedged N)	Yes	SEK 10	Accumulation	N/A	1.75%
	I (SEK Hedged N Distributing)	Yes	SEK 10	Distributing	Semi- Annually	1.75%
	I (CHF)	No	CHF 10	Accumulation	N/A	1.75%
	I (CHF Distributing)	No	CHF 10	Distributing	Semi- Annually	1.75%
	I (CHF Hedged P)	Yes	CHF 10	Accumulation	N/A	1.75%
	I (CHF Hedged P Distributing)	Yes	CHF 10	Distributing	Semi- Annually	1.75%
	I (CHF Hedged N)	Yes	CHF 10	Accumulation	N/A	1.75%
	I (CHF Hedged N Distributing)	Yes	CHF 10	Distributing	Semi- Annually	1.75%
	I (Hong Kong Dollar)	No	HK \$100	Accumulation	N/A	1.75%
	I (Hong Kong Dollar Distributing)	No	HK \$100	Distributing	Semi- Annually	1.75%

Name of Funds	Class of Shares	Hedged Currenc y Class	Initial Offer Price	Distributing Policy	Distribution Frequency	Investment Management fee per annum
	I (Hong Kong Dollar Hedged P)	Yes	HK \$100	Accumulation	N/A	1.75%
	I (Hong Kong Dollar Hedged P Distributing)	Yes	HK \$100	Distributing	Semi- Annually	1.75%
	I (Hong Kong Dollar Hedged N)	Yes	HK \$100	Accumulation	N/A	1.75%
	I (Hong Kong Dollar Hedged N Distributing)	Yes	HK \$100	Distributing	Semi- Annually	1.75%
	I (Remnimbi)	No	RMB 100	Accumulation	N/A	1.75%
	I (Remnimbi Distributing)	No	RMB 100	Distributing	Semi- Annually	1.75%
	I (Remnimbi Hedged P)	Yes	RMB 100	Accumulation	N/A	1.75%
	I (Remnimbi Hedged P Distributing)	Yes	RMB 100	Distributing	Semi- Annually	1.75%
	I (Remnimbi Hedged N)	Yes	RMB 100	Accumulation	N/A	1.75%
	I (Remnimbi Hedged N Distributing)	Yes	RMB 100	Distributing	Semi- Annually	1.75%
	I (Singapore Dollar)	No	SG \$10	Accumulation	N/A	1.75%

Name of Funds	Class of Shares	Hedged Currenc y Class	Initial Offer Price	Distributing Policy	Distribution Frequency	Investment Management fee per annum
	I (Singapore Dollar Distributing)	No	SG \$10	Distributing	Semi- Annually	1.75%
	I (Singapore Dollar Hedged P)	Yes	SG \$10	Accumulation	N/A	1.75%
	I (Singapore Dollar Hedged P Distributing)	Yes	SG \$10	Distributing	Semi- Annually	1.75%
	I (Singapore Dollar Hedged N)	Yes	SG \$10	Accumulation	N/A	1.75%
	I (Singapore Dollar Hedged N Distributing)	Yes	SG \$10	Distributing	Semi- Annually	1.75%
	I (Sterling)	No		Accumulation	N/A	1.75%
	I (Sterling Distributing)	No	GBP	Distributing	Semi- Annually	1.75%
	I (Sterling Hedged P)	Yes	GBP	Accumulation	N/A	1.75%
	I (Sterling Hedged P Distributing)	Yes	GBP	Distributing	Semi- Annually	1.75%
	I (Sterling Hedged N)	Yes	GBP	Accumulation	N/A	1.75%
	I (Sterling Hedged N Distributing)	Yes	GBP	Distributing	Semi- Annually	1.75%

Name of Funds	Class of Shares	Hedged Currenc y Class	Initial Offer Price	Distributing Policy	Distribution Frequency	Investment Management fee per annum
	I (Yen)	No	JPY 1,000	Accumulation	N/A	1.75%
	I (Yen Distributing)	No	JPY 1,000	Distributing	Semi- Annually	1.75%
	I (Yen Hedged P)	Yes	JPY 1,000	Accumulation	N/A	1.75%
	I (Yen Hedged P Distributing)	Yes	JPY 1,000	Distributing	Semi- Annually	1.75%
	I (Yen Hedged N)	Yes	JPY 1,000	Accumulation	N/A	1.75%
	I (Yen Hedged N Distributing)	Yes	JPY 1,000	Distributing	Semi- Annually	1.75%
	III	No	US \$10	Accumulation	N/A	1.00%
	III (Distributing)	No	US \$10	Distributing	Semi- Annually	1.00%
	III (Hedged P)	Yes	US \$10	Accumulation	N/A	1.00%
	III (Hedged P Distributing)	Yes	US \$10	Distributing	Semi- Annually	1.00%
	III (Hedged N)	Yes	US \$10	Accumulation	N/A	1.00%

Name of Funds	Class of Shares	Hedged Currenc y Class	Initial Offer Price	Distributing Policy	Distribution Frequency	Investment Management fee per annum
	III (Hedged N Distributing)	Yes	US \$10	Distributing	Semi- Annually	1.00%
	III (Australian Dollar)	No	AU \$10	Accumulation	N/A	1.00%
	III (Australian Dollar Distributing)	No	AU \$10	Distributing	Semi- Annually	1.00%
	III (Australian Dollar Hedged P)	Yes	AU \$10	Accumulation	N/A	1.00%
	III (Australian Dollar Hedged P Distributing)	Yes	AU \$10	Distributing	Semi- Annually	1.00%
	III (Australian Dollar Hedged N)	Yes	AU \$10	Accumulation	N/A	1.00%
	III (Australian Dollar Hedged N Distributing)	Yes	AU \$10	Distributing	Semi- Annually	1.00%
	III (Canadian Dollar)	No	CAD \$10	Accumulation	N/A	1.00%
	III (Canadian Dollar Distributing)	No	CAD \$10	Distributing	Semi- Annually	1.00%
	III (Canadian Dollar Hedged P)	Yes	CAD \$10	Accumulation	N/A	1.00%
	III (Canadian Dollar Hedged P Distributing)	Yes	CAD \$10	Distributing	Semi- Annually	1.00%

Name of Funds	Class of Shares	Hedged Currenc y Class	Initial Offer Price	Distributing Policy	Distribution Frequency	Investment Management fee per annum
	III (Canadian Dollar Hedged N)	Yes	CAD \$10	Accumulation	N/A	1.00%
	III (Canadian Dollar Hedged N Distributing)	Yes	CAD \$10	Distributing	Semi- Annually	1.00%
	III (Euro)	No	EUR 10	Accumulation	N/A	1.00%
	III (Euro Distributing)	No	EUR 10	Distributing	Semi- Annually	1.00%
	III (Euro Hedged P)	Yes	EUR 10	Accumulation	N/A	1.00%
	III (Euro Hedged P Distributing)	Yes	EUR 10	Distributing	Semi- Annually	1.00%
	III (Euro Hedged N)	Yes	EUR 10	Accumulation	N/A	1.00%
	III (Euro Hedged N Distributing)	Yes	EUR 10	Distributing	Semi- Annually	1.00%
	III (SEK)	No	SEK 10	Accumulation	N/A	1.00%
	III (SEK Distributing)	No	SEK 10	Distributing	Semi- Annually	1.00%
	III (SEK Hedged P)	Yes	SEK 10	Accumulation	N/A	1.00%

Name of Funds	Class of Shares	Hedged Currenc y Class	Initial Offer Price	Distributing Policy	Distribution Frequency	Investment Management fee per annum
	III (SEK Hedged P Distributing)	Yes	SEK 10	Distributing	Semi- Annually	1.00%
	III (SEK Hedged N)	Yes	SEK 10	Accumulation	N/A	1.00%
	III (SEK Hedged N Distributing)	Yes	SEK 10	Distributing	Semi- Annually	1.00%
	III (CHF)	No	CHF 10	Accumulation	N/A	1.00%
	III (CHF Distributing)	No	CHF 10	Distributing	Semi- Annually	1.00%
	III (CHF Hedged P)	Yes	CHF 10	Accumulation	N/A	1.00%
	III (CHF Hedged P Distributing)	Yes	CHF 10	Distributing	Semi- Annually	1.00%
	III (CHF Hedged N)	Yes	CHF 10	Accumulation	N/A	1.00%
	III (CHF Hedged N Distributing)	Yes	CHF 10	Distributing	Semi- Annually	1.00%
	III (Hong Kong Dollar)	No	HK \$100	Accumulation	N/A	1.00%
	III (Hong Kong Dollar Distributing)	No	HK \$100	Distributing	Semi- Annually	1.00%

Name Funds	of	Class of Shares	Hedged Currenc y Class	Initial Offer Price	Distributing Policy	Distribution Frequency	Investment Management fee per annum
		III (Hong Kong Dollar Hedged P)	Yes	HK \$100	Accumulation	N/A	1.00%
		III (Hong Kong Dollar Hedged P Distributing)	Yes	HK \$100	Distributing	Semi- Annually	1.00%
		III (Hong Kong Dollar Hedged N)	Yes	HK \$100	Accumulation	N/A	1.00%
		III (Hong Kong Dollar Hedged N Distributing)	Yes	HK \$100	Distributing	Semi- Annually	1.00%
		III (Remnimbi)	No	RMB 100	Accumulation	N/A	1.00%
		III (Remnimbi Distributing)	No	RMB 100	Distributing	Semi- Annually	1.00%
		III (Remnimbi Hedged P)	Yes	RMB 100	Accumulation	N/A	1.00%
		III (Remnimbi Hedged P Distributing)	Yes	RMB 100	Distributing	Semi- Annually	1.00%
		III (Remnimbi Hedged N)	Yes	RMB 100	Accumulation	N/A	1.00%
		III (Remnimbi Hedged N Distributing)	Yes	RMB 100	Distributing	Semi- Annually	1.00%
		III (Singapore Dollar)	No	SG \$10	Accumulation	N/A	1.00%

Name of Funds	Class of Shares	Hedged Currenc y Class	Initial Offer Price	Distributing Policy	Distribution Frequency	Investment Management fee per annum
	III (Singapore Dollar Distributing)	No	SG \$10	Distributing	Semi- Annually	1.00%
	III (Singapore Dollar Hedged P)	Yes	SG \$10	Accumulation	N/A	1.00%
	III (Singapore Dollar Hedged P Distributing)	Yes	SG \$10	Distributing	Semi- Annually	1.00%
	III (Singapore Dollar Hedged N)	Yes	SG \$10	Accumulation	N/A	1.00%
	III (Singapore Dollar Hedged N Distributing)	Yes	SG \$10	Distributing	Semi- Annually	1.00%
	III (Sterling)	No	GBP £10	Accumulation	N/A	1.00%
	III (Sterling Distributing)	No	GBP £10	Distributing	Semi- Annually	1.00%
	III (Sterling Hedged P)	Yes	GBP £10	Accumulation	N/A	1.00%
	III (Sterling Hedged P Distributing)	Yes	GBP £10	Distributing	Semi- Annually	1.00%
	III (Sterling Hedged N)	Yes	GBP £10	Accumulation	N/A	1.00%
	III (Sterling Hedged N Distributing)	Yes	GBP £10	Distributing	Semi- Annually	1.00%

Name of Funds	Class of Shares	Hedged Currenc y Class	Initial Offer Price	Distributing Policy	Distribution Frequency	Investment Management fee per annum
	III (Yen)	No	JPY 1,000	Accumulation	N/A	1.00%
	III (Yen Distributing)	No	JPY 1,000	Distributing	Semi- Annually	1.00%
	III (Yen Hedged P)	Yes	JPY 1,000	Accumulation	N/A	1.00%
	III (Yen Hedged P Distributing)	Yes	JPY 1,000	Distributing	Semi- Annually	1.00%
	III (Yen Hedged N)	Yes	JPY 1,000	Accumulation	N/A	1.00%
	III (Yen Hedged N Distributing)	Yes	JPY 1,000	Distributing	Semi- Annually	1.00%
	VI	No	US \$10	Accumulation	N/A	1.00%
	VI (Distributing)	No	US \$10	Distributing	Semi- Annually	1.00%
	VI (Hedged P)	Yes	US \$10	Accumulation	N/A	1.00%
	VI (Hedged P Distributing)	Yes	US \$10	Distributing	Semi- Annually	1.00%
	VI (Hedged N)	Yes	US \$10	Accumulation	N/A	1.00%

Name of Funds	Class of Shares	Hedged Currenc y Class	Initial Offer Price	Distributing Policy	Distribution Frequency	Investment Management fee per annum
	VI (Hedged N Distributing)	Yes	US \$10	Distributing	Semi- Annually	1.00%
	VI (Australian Dollar)	No	AU \$10	Accumulation	N/A	1.00%
	VI (Australian Dollar Distributing)	No	AU \$10	Distributing	Semi- Annually	1.00%
	VI (Australian Dollar Hedged P)	Yes	AU \$10	Accumulation	N/A	1.00%
	VI (Australian Dollar Hedged P Distributing)	Yes	AU \$10	Distributing	Semi- Annually	1.00%
	VI (Australian Dollar Hedged N)	Yes	AU \$10	Accumulation	N/A	1.00%
	VI (Australian Dollar Hedged N Distributing)	Yes	AU \$10	Distributing	Semi- Annually	1.00%
	VI (Euro)	No	EUR 10	Accumulation	N/A	1.00%
	VI (Euro Distributing)	No	EUR 10	Distributing	Semi- Annually	1.00%
	VI (Euro Hedged P)	Yes	EUR 10	Accumulation	N/A	1.00%
	VI (Euro Hedged P Distributing)	Yes	EUR 10	Distributing	Semi- Annually	1.00%

Name Funds	of	Class of Shares	Hedged Currenc y Class	Initial Offer Price	Distributing Policy	Distribution Frequency	Investment Management fee per annum
		VI (Euro Hedged N)	Yes	EUR 10	Accumulation	N/A	1.00%
		VI (Euro Hedged N Distributing)	Yes	EUR 10	Distributing	Semi- Annually	1.00%
		VI (SEK)	No	SEK 10	Accumulation	N/A	1.00%
		VI (SEK Distributing)	No	SEK 10	Distributing	Semi- Annually	1.00%
		VI (SEK Hedged P)	Yes	SEK 10	Accumulation	N/A	1.00%
		VI (SEK Hedged P Distributing)	Yes	SEK 10	Distributing	Semi- Annually	1.00%
		VI (SEK Hedged N)	Yes	SEK 10	Accumulation	N/A	1.00%
		VI (SEK Hedged N Distributing)	Yes	SEK 10	Distributing	Semi- Annually	1.00%
		VI (CHF)	No	CHF 10	Accumulation	N/A	1.00%
		VI (CHF Distributing)	No	CHF 10	Distributing	Semi- Annually	1.00%
		VI (CHF Hedged P)	Yes	CHF 10	Accumulation	N/A	1.00%

Name of Funds	Class of Shares	Hedged Currenc y Class	Initial Offer Price	Distributing Policy	Distribution Frequency	Investment Management fee per annum
	VI (CHF Hedged P Distributing)	Yes	CHF 10	Distributing	Semi- Annually	1.00%
	VI (CHF Hedged N)	Yes	CHF 10	Accumulation	N/A	1.00%
	VI (CHF Hedged N Distributing)	Yes	CHF 10	Distributing	Semi- Annually	1.00%
	VI (Hong Kong Dollar)	No	HK \$100	Accumulation	N/A	1.00%
	VI (Hong Kong Dollar Distributing)	No	HK \$100	Distributing	Semi- Annually	1.00%
	VI (Hong Kong Dollar Hedged P)	Yes	HK \$100	Accumulation	N/A	1.00%
	VI (Hong Kong Dollar Hedged P Distributing)	Yes	HK \$100	Distributing	Semi- Annually	1.00%
	VI (Hong Kong Dollar Hedged N)	Yes	HK \$100	Accumulation	N/A	1.00%
	VI (Hong Kong Dollar Hedged N Distributing)	Yes	HK \$100	Distributing	Semi- Annually	1.00%
	VI (Remnimbi)	No	RMB 100	Accumulation	N/A	1.00%
	VI (Remnimbi Distributing)	No	RMB 100	Distributing	Semi- Annually	1.00%

Name o Funds	Class of f Shares	Hedged Currenc y Class	Initial Offer Price	Distributing Policy	Distribution Frequency	Investment Management fee per annum
	VI (Remnii Hedged P)		RMB 100	Accumulation	N/A	1.00%
	VI (Remnii Hedged P Distributing		RMB 100	Distributing	Semi- Annually	1.00%
	VI (Remnii Hedged N		RMB 100	Accumulation	N/A	1.00%
	VI (Remnii Hedged N Distributing		RMB 100	Distributing	Semi- Annually	1.00%
	VI (Singap Dollar)	ore No	SG \$10	Accumulation	N/A	1.00%
	VI (Singap Dollar Distributing		SG \$10	Distributing	Semi- Annually	1.00%
	VI (Singap Dollar Hedged P)		SG \$10	Accumulation	N/A	1.00%
	VI (Singap Dollar Hedged P Distributing		SG \$10	Distributing	Semi- Annually	1.00%
	VI (Singap Dollar Hedged N		SG \$10	Accumulation	N/A	1.00%
	VI (Singap Dollar Hedged N Distributing		SG \$10	Distributing	Semi- Annually	1.00%
	VI (Sterling	g) No	GBP £10	Accumulation	N/A	1.00%

Name of Funds	Class of Shares	Hedged Currenc y Class	Initial Offer Price	Distributing Policy	Distribution Frequency	Investment Management fee per annum
	VI (Sterling Distributing)	No	GBP £10	Distributing	Semi- Annually	1.00%
	VI (Sterling Hedged P)	Yes	GBP £10	Accumulation	N/A	1.00%
	VI (Sterling Hedged P Distributing)	Yes	GBP £10	Distributing	Semi- Annually	1.00%
	VI (Sterling Hedged N)	Yes	GBP £10	Accumulation	N/A	1.00%
	VI (Sterling Hedged N Distributing)	Yes	GBP £10	Distributing	Semi- Annually	1.00%
	VI (Yen)	No	JPY 1,000	Accumulation	N/A	1.00%
	VI (Yen Distributing)	No	JPY 1,000	Distributing	Semi- Annually	1.00%
	VI (Yen Hedged P)	Yes	JPY 1,000	Accumulation	N/A	1.00%
	VI (Yen Hedged P Distributing)	Yes	JPY 1,000	Distributing	Semi- Annually	1.00%
	VI (Yen Hedged N)	Yes	JPY 1,000	Accumulation	N/A	1.00%
	VI (Yen Hedged N Distributing)	Yes	JPY 1,000	Distributing	Semi- Annually	1.00%

Name of Funds	Class of Shares	Hedged Currenc y Class	Initial Offer Price	Distributing Policy	Distribution Frequency	Investment Management fee per annum
	Z	No	US \$10	Accumulation	N/A	0.00%
	Z (Distributing)	No	US \$10	Distributing	Semi- Annually	0.00%
	Z (Hedged P)	Yes	US \$10	Accumulation	N/A	0.00%
	Z (Hedged P Distributing)	Yes	US \$10	Distributing	Semi- Annually	0.00%
	Z (Hedged N)	Yes	US \$10	Accumulation	N/A	0.00%
	Z (Hedged N Distributing)	Yes	US \$10	Distributing	Semi- Annually	0.00%
	Z (Australian Dollar)	No	AU \$10	Accumulation	N/A	0.00%
	Z (Australian Dollar Distributing)	No	AU \$10	Distributing	Semi- Annually	0.00%
	Z (Australian Dollar Hedged P)	Yes	AU \$10	Accumulation	N/A	0.00%
	Z (Australian Dollar Hedged P Distributing)	Yes	AU \$10	Distributing	Semi- Annually	0.00%
	Z (Australian Dollar Hedged N)	Yes	AU \$10	Accumulation	N/A	0.00%

Name of Funds	Class of Shares	Hedged Currenc y Class	Initial Offer Price	Distributing Policy	Distribution Frequency	Investment Management fee per annum
	Z (Australian Dollar Hedged N Distributing)	Yes	AU \$10	Distributing	Semi- Annually	0.00%
	Z (Canadian Dollar)	No	CAD \$10	Accumulation	N/A	0.00%
	Z (Canadian Dollar Distributing)	No	CAD \$10	Distributing	Semi- Annually	0.00%
	Z (Canadian Dollar Hedged P)	Yes	CAD \$10	Accumulation	N/A	0.00%
	Z (Canadian Dollar Hedged P Distributing)	Yes	CAD \$10	Distributing	Semi- Annually	0.00%
	Z (Canadian Dollar Hedged N)	Yes	CAD \$10	Accumulation	N/A	0.00%
	Z (Canadian Dollar Hedged N Distributing)	Yes	CAD \$10	Distributing	Semi- Annually	0.00%
	Z (Euro)	No	EUR 10	Accumulation	N/A	0.00%
	Z (Euro Distributing)	No	EUR 10	Distributing	Semi- Annually	0.00%
	Z (Euro Hedged P)	Yes	EUR 10	Accumulation	N/A	0.00%
	Z (Euro Hedged P Distributing)	Yes	EUR 10	Distributing	Semi- Annually	0.00%

Name of Funds	Class of Shares	Hedged Currenc y Class	Initial Offer Price	Distributing Policy	Distribution Frequency	Investment Management fee per annum
	Z (Euro Hedged N)	Yes	EUR 10	Accumulation	N/A	0.00%
	Z (Euro Hedged N Distributing)	Yes	EUR 10	Distributing	Semi- Annually	0.00%
	Z (SEK)	No	SEK 10	Accumulation	N/A	0.00%
	Z (SEK Distributing)	No	SEK 10	Distributing	Semi- Annually	0.00%
	Z (SEK Hedged P)	Yes	SEK 10	Accumulation	N/A	0.00%
	Z (SEK Hedged P Distributing)	Yes	SEK 10	Distributing	Semi- Annually	0.00%
	Z (SEK Hedged N)	Yes	SEK 10	Accumulation	N/A	0.00%
	Z (SEK Hedged N Distributing)	Yes	SEK 10	Distributing	Semi- Annually	0.00%
	Z (CHF)	No	CHF 10	Accumulation	N/A	0.00%
	Z (CHF Distributing)	No	CHF 10	Distributing	Semi- Annually	0.00%
	Z (CHF Hedged P)	Yes	CHF 10	Accumulation	N/A	0.00%

Name of Funds	Class of Shares	Hedged Currenc y Class	Initial Offer Price	Distributing Policy	Distribution Frequency	Investment Management fee per annum
	Z (CHF Hedged P Distributing)	Yes	CHF 10	Distributing	Semi- Annually	0.00%
	Z (CHF Hedged N)	Yes	CHF 10	Accumulation	N/A	0.00%
	Z (CHF Hedged N Distributing)	Yes	CHF 10	Distributing	Semi- Annually	0.00%
	Z (Hong Kong Dollar)	No	HK \$100	Accumulation	N/A	0.00%
	Z (Hong Kong Dollar Distributing)	No	HK \$100	Distributing	Semi- Annually	0.00%
	Z (Hong Kong Dollar Hedged P)	Yes	HK \$100	Accumulation	N/A	0.00%
	Z (Hong Kong Dollar Hedged P Distributing)	Yes	HK \$100	Distributing	Semi- Annually	0.00%
	Z (Hong Kong Dollar Hedged N)	Yes	HK \$100	Accumulation	N/A	0.00%
	Z (Hong Kong Dollar Hedged N Distributing)	Yes	HK \$100	Distributing	Semi- Annually	0.00%
	Z (Remnimbi)	No	RMB 100	Accumulation	N/A	0.00%
	Z (Remnimbi Distributing)	No	RMB 100	Distributing	Semi- Annually	0.00%

Name Funds	of	Class of Shares	Hedged Currenc y Class	Initial Offer Price	Distributing Policy	Distribution Frequency	Investment Management fee per annum
		Z (Remnimbi Hedged P)	Yes	RMB 100	Accumulation	N/A	0.00%
		Z (Remnimbi Hedged P Distributing)	Yes	RMB 100	Distributing	Semi- Annually	0.00%
		Z (Remnimbi Hedged N)	Yes	RMB 100	Accumulation	N/A	0.00%
		Z (Remnimbi Hedged N Distributing)	Yes	RMB 100	Distributing	Semi- Annually	0.00%
		Z (Singapore Dollar)	No	SG \$10	Accumulation	N/A	0.00%
		Z (Singapore Dollar Distributing)	No	SG \$10	Distributing	Semi- Annually	0.00%
		Z (Singapore Dollar Hedged P)	Yes	SG \$10	Accumulation	N/A	0.00%
		Z (Singapore Dollar Hedged P Distributing)	Yes	SG \$10	Distributing	Semi- Annually	0.00%
		Z (Singapore Dollar Hedged N)	Yes	SG \$10	Accumulation	N/A	0.00%
		Z (Singapore Dollar Hedged N Distributing)	Yes	SG \$10	Distributing	Semi- Annually	0.00%
		Z (Yen)	No	JPY 1,000	Accumulation	N/A	0.00%

Name Funds	of	Class of Shares	Hedged Currenc y Class	Initial Offer Price	Distributing Policy	Distribution Frequency	Investment Management fee per annum
		Z (Yen Distributing)	No	JPY 1,000	Distributing	Semi- Annually	0.00%
		Z (Yen Hedged P)	Yes	JPY 1,000	Accumulation	N/A	0.00%
		Z (Yen Hedged P Distributing)	Yes	JPY 1,000	Distributing	Semi- Annually	0.00%
		Z (Yen Hedged N)	Yes	JPY 1,000	Accumulation	N/A	0.00%
		Z (Yen Hedged N Distributing)	Yes	JPY 1,000	Distributing	Semi- Annually	0.00%
	sian Plus	I	No		Accumulation	N/A	1.5%
		I (Distributing)	No	US \$10	Distributing	Monthly	1.5%
		I (Distributing)	No	US \$10	Distributing	Quarterly	1.5%
		I (Distributing)	No		Distributing	Semi-Annually	1.5%
		I (Hedged P)	Yes	US \$10	Accumulation	N/A	1.5%
		I (Hedged P Distributing)	Yes	US \$10	Distributing	Semi-Annually	1.5%

Name of Funds	Class of Shares	Hedged Currenc y Class	Initial Offer Price	Distributing Policy	Distribution Frequency	Investment Management fee per annum
	I (Australian Dollar)	No	AU \$10	Accumulation	N/A	1.5%
	I (Australian Dollar Distributing)	No	AU \$10	Distributing	Monthly	1.5%
	I (Australian Dollar Distributing)	No	AU \$10	Distributing	Quarterly	1.5%
	I (Australian Dollar Distributing)	No	AU \$10	Distributing	Semi-Annually	1.5%
	I (Australian Dollar Hedged N)	Yes		Accumulation	N/A	1.5%
	I (Australian Dollar Hedged P)	Yes	AU \$10	Accumulation	N/A	1.5%
	I (Australian Dollar Hedged N Distributing)	Yes	AU \$10	Distributing	Monthly	1.5%
	I (Australian Dollar Hedged P Distributing)	Yes	AU \$10	Distributing	Monthly	1.5%
	I (Australian Dollar Hedged N Distributing)	Yes	AU \$10	Distributing	Semi-Annually	1.5%
	I (Australian Dollar Hedged P Distributing)	Yes	AU \$10	Distributing	Semi-Annually	1.5%
	I (Euro)	No	EUR 10	Accumulation	N/A	1.5%

Name of Funds	Class of Shares	Hedged Currenc y Class	Initial Offer Price	Distributing Policy	Distribution Frequency	Investment Management fee per annum
	I (Euro Distributing)	No	EUR 10	Distributing	Semi-Annually	1.5%
	I (Euro Hedged N)	Yes	EUR 10	Accumulation	N/A	1.5%
	I (Euro Hedged N)	Yes	EUR 10	Distributing	Semi-Annually	1.5%
	I (CHF)	No	CHF 10	Accumulation	N/A	1.5%
	I (CHF Distributing)	No	CHF 10	Distributing	Semi-Annually	1.5%
	I (Hong Kong Dollar)	No		Accumulation	N/A	1.5%
	I (Hong Kong Dollar Distributing)	No	HK \$100	Distributing	Monthly	1.5%
	I (Hong Kong Dollar Distributing)	No	HK \$100	Distributing	Quarterly	1.5%
	I (Hong Kong Dollar Distributing)	No	HK \$100	Distributing	Semi-Annually	1.5%
	I (Hong Kong Dollar Hedged P)	Yes	HK\$ 100	Accumulation	N/A	1.5%
	I (Hong Kong Dollar Hedged P Distributing)	Yes	HK\$ 100	Distributing	Semi-Annually	1.5%

Name of Funds	Class of Shares	Hedged Currenc y Class	Initial Offer Price	Distributing Policy	Distribution Frequency	Investment Management fee per annum
	I (Renminbi)	No	RMB 100	Accumulation	N/A	1.5%
	I (Renminbi Distributing)	No	RMB 100	Distributing	Monthly	1.5%
	I (Renminbi Distributing)	No	RMB 100	Distributing	Quarterly	1.5%
	I (Renminbi Distributing)	No	RMB 100	Distributing	Semi-Annually	1.5%
	I (Renminbi Hedged N)	Yes	RMB 100	Accumulation	N/A	1.5%
	I (Renminbi Hedged P)	Yes	RMB 100	Accumulation	N/A	1.5%
	I (Renminbi Hedged N Distributing)	Yes	RMB 100	Distributing	Semi-Annually	1.5%
	I (Renminbi Hedged P Distributing)	Yes	RMB 100	Distributing	Semi-Annually	1.5%
	I (Singapore Dollar)	No	SG \$10	Accumulation	N/A	1.5%
	I (Singapore Dollar Distributing)	No	SG \$10	Distributing	Monthly	1.5%
	I (Singapore Dollar Distributing)	No	SG \$10	Distributing	Quarterly	1.5%

Name of Funds	Class of Shares	Hedged Currenc y Class	Initial Offer Price	Distributing Policy	Distribution Frequency	Investment Management fee per annum
	I (Singapore Dollar Distributing)	No	SG \$10	Distributing	Semi-Annually	1.5%
	I (Singapore Dollar Hedged N)	Yes		Accumulation	N/A	1.5%
	I (Singapore Dollar Hedged P)	Yes	SG \$10	Accumulation	N/A	1.5%
	I (Singapore Dollar Hedged N Distributing)	Yes	SG \$10	Distributing	Semi-Annually	1.5%
	I (Singapore Dollar Hedged P Distributing)	Yes	SG \$10	Distributing	Semi-Annually	1.5%
	Class I (Sterling)	No		Accumulation	N/A	1.5%
	Class I (Sterling - Distributing)	No	GBP £10	Distributing	Semi-Annually	1.5%
	I (Yen)	No	JPY 1,000	Accumulation	N/A	1.5%
	I (Yen Distributing)	No	JPY 1,000	Distributing	Semi-Annually	1.5%
	I (Yen Hedged P)	Yes	JPY 1,000	Accumulation	N/A	1.5%
	I (Yen Hedged P Distributing)	Yes	JPY 1,000	Distributing	Semi-Annually	1.5%

Name of Funds	Class of Shares	Hedged Currenc y Class	Initial Offer Price	Distributing Policy	Distribution Frequency	Investment Management fee per annum
	I (Yen Hedged N)	Yes	JPY 1,000	Accumulation	N/A	1.5%
	I (Yen Hedged N Distributing)	Yes	JPY 1,000	Distributing	Semi-Annually	1.5%
	III (Sterling)	No		Accumulation	N/A	1%
	III (Sterling Distributing)	No		Distributing	Semi-Annually	1%
	III	No		Accumulation	N/A	1%
	III (Distributing)	No	US \$10	Distributing	Monthly	1%
	III (Distributing)	No	US \$10	Distributing	Quarterly	1%
	III (Distributing)	No		Distributing	Semi-Annually	1%
	III (Hedged P)	Yes	US \$10	Accumulation	N/A	1%
	III (Hedged P Distributing)	Yes	US \$10	Distributing	Semi-Annually	1%
	III (Australian Dollar)	No	AU \$10	Accumulation	N/A	1%

Name of Funds	Class of Shares	Hedged Currenc y Class	Initial Offer Price	Distributing Policy	Distribution Frequency	Investment Management fee per annum
	III (Australian Dollar Distributing)	No	AU \$10	Distributing	Monthly	1%
	III (Australian Dollar Distributing)	No	AU \$10	Distributing	Quarterly	1%
	III (Australian Dollar Distributing)	No	AU \$10	Distributing	Semi-Annually	1%
	III (Australian Dollar Hedged N)	Yes	AU \$10	Accumulation	N/A	1%
	III (Australian Dollar Hedged P)	Yes	AU \$10	Accumulation	N/A	1%
	III (Australian Dollar Hedged N Distributing)	Yes	AU \$10	Distributing	Monthly	1%
	III (Australian Dollar Hedged P Distributing)	Yes	AU \$10	Distributing	Monthly	1%
	III (Australian Dollar Hedged N Distributing)	Yes	AU \$10	Distributing	Semi-Annually	1%
	III (Australian Dollar Hedged P Distributing)	Yes	AU \$10	Distributing	Semi-Annually	1%
	III (Canadian Dollar)	No	CAD \$10	Accumulation	N/A	1%
	III (Canadian Dollar Distributing)	No	CAD \$10	Distributing	Monthly	1%

Name of Funds	Class of Shares	Hedged Currenc y Class	Initial Offer Price	Distributing Policy	Distribution Frequency	Investment Management fee per annum
	III (Canadian Dollar Distributing)	No	CAD \$10	Distributing	Quarterly	1%
	III (Canadian Dollar Distributing)	No	CAD \$10	Distributing	Semi-Annually	1%
	III (Canadian Dollar Hedged N)	Yes	CAD \$10	Accumulation	N/A	1%
	III (Canadian Dollar Hedged P)	Yes	CAD \$10	Accumulation	N/A	1%
	III (Canadian Dollar Hedged N Distributing)	Yes	CAD \$10	Distributing	Monthly	1%
	III (Canadian Dollar Hedged P Distributing)	Yes	CAD \$10	Distributing	Monthly	1%
	III (Canadian Dollar Hedged N Distributing)	Yes	CAD \$10	Distributing	Semi-Annually	1%
	III (Canadian Dollar Hedged P Distributing)	Yes	CAD \$10	Distributing	Semi-Annually	1%
	III (Hong Kong Dollar)	No	HK\$ 100	Accumulation	N/A	1%
	III (Hong Kong Dollar Distributing)	No	HK \$100	Distributing	Monthly	1%
	III (Hong Kong Dollar Distributing)	No	HK \$100	Distributing	Quarterly	1%

Name of Funds	Class of Shares	Hedged Currenc y Class	Initial Offer Price	Distributing Policy	Distribution Frequency	Investment Management fee per annum
	III (Hong Kong Dollar Distributing)	No	HK \$100	Distributing	Semi-Annually	1%
	III (Hong Kong Dollar Hedged P)	Yes	HK\$ 100	Accumulation	N/A	1%
	III (Hong Kong Dollar Hedged P Distributing)	Yes	HK\$ 100	Distributing	Semi-Annually	1%
	III (Renminbi)	No	RMB 100	Accumulation	N/A	1%
	III (Renminbi Distributing)	No	RMB 100	Distributing	Monthly	1%
	III (Renminbi Distributing)	No	RMB 100	Distributing	Quarterly	1%
	III (Renminbi Distributing)	No	RMB 100	Distributing	Semi-Annually	1%
	III (Renminbi Hedged N)	Yes	RMB 100	Accumulation	N/A	1%
	III (Renminbi Hedged P)	Yes	RMB 100	Accumulation	N/A	1%
	III (Renminbi Hedged N Distributing)	Yes	RMB 100	Distributing	Semi-Annually	1%
	III (Renminbi Hedged P Distributing)	Yes	RMB 100	Distributing	Semi-Annually	1%

Name of Funds	Class of Shares	Hedged Currenc y Class	Initial Offer Price	Distributing Policy	Distribution Frequency	Investment Management fee per annum
	III (Singapore Dollar)	No	SG \$10	Accumulation	N/A	1%
	III (Singapore Dollar Distributing)	No	SG \$10	Distributing	Monthly	1%
	III (Singapore Dollar Distributing)	No	SG \$10	Distributing	Quarterly	1%
	III (Singapore Dollar Distributing)	No	SG \$10	Distributing	Semi-Annually	1%
	III (Singapore Dollar Hedged N)	Yes	SG \$10	Accumulation	N/A	1%
	III (Singapore Dollar Hedged P)	Yes	SG \$10	Accumulation	N/A	1%
	III (Singapore Dollar Hedged N Distributing)	Yes	SG \$10	Distributing	Semi-Annually	1%
	III (Singapore Dollar Hedged P Distributing)	Yes	SG \$10	Distributing	Semi-Annually	1%
	III (Yen)	No	JPY 1,000	Accumulation	N/A	1%
	III (Yen Distributing)	No	JPY 1,000	Distributing	Semi-Annually	1%
	III (Yen Hedged P)	Yes	JPY 1,000	Accumulation	N/A	1%

Name Funds	of	Class of Shares	Hedged Currenc y Class	Initial Offer Price	Distributing Policy	Distribution Frequency	Investment Management fee per annum
		III (Yen Hedged P Distributing)	Yes	JPY 1,000	Distributing	Semi-Annually	1%
		III (Yen Hedged N)	Yes	JPY 1,000	Accumulation	N/A	1%
		III (Yen Hedged N Distributing)	Yes	JPY 1,000	Distributing	Semi-Annually	1%
		VI	No	US \$10	Accumulation	N/A	1%
		VI (Distributing)	No	US \$10	Distributing	Semi-Annually	1%
		VI (Euro)	No		Accumulation	N/A	1%
		VI (Euro Distributing)	No	EUR 10	Distributing	Semi-Annually	1%
		VI (Sterling)	No	GBP £10	Accumulation	N/A	1%
		VI (Sterling Distributing)	No	GBP £10	Distributing	Semi-Annually	1%
		VI (CHF)	No	CHF 10	Accumulation	N/A	1%
		VI (CHF Distributing)	No	CHF 10	Distributing	Semi-Annually	1%

Name Funds	of	Class of Shares	Hedged Currenc y Class	Initial Offer Price	Distributing Policy	Distribution Frequency	Investment Management fee per annum
		VI (Yen)	No	JPY 1,000	Accumulation	N/A	1%
		VI (Yen Distributing)	No	JPY 1,000	Distributing	Semi-Annually	1%
		VI (Yen Hedged P)	Yes	JPY 1,000	Accumulation	N/A	1%
		VI (Yen Hedged P Distributing)	Yes	JPY 1,000	Distributing	Semi-Annually	1%
		VI (Yen Hedged N)	Yes	JPY 1,000	Accumulation	N/A	1%
		VI (Yen Hedged N Distributing)	Yes	JPY 1,000	Distributing	Semi-Annually	1%

Name of Funds	Class of Shares	Hedged Currency Class	Initial Offer Price	Distributing Policy	Distribution Frequency	Investment Management fee per annum
FSSA Asian	I	No		Accumulation	N/A	1.5%
Growth Fund	I (Distributing)	No		Distributing	Semi-Annually	1.5%
	I (Hedged P)	Yes	US \$10	Accumulation	N/A	1.5%
	(Australian Dollar)	No	AU \$10	Accumulation	N/A	1.5%
	I (Australian Dollar Distributing)	No	AU \$10	Distributing	Semi-Annually	1.5%
	(Australian Dollar Hedged N)	Yes	AU \$10	Accumulation	N/A	1.5%
	(Australian Dollar Hedged P)	Yes	AU \$10	Accumulation	N/A	1.5%
	I (Euro)	No	EUR 10	Accumulation	N/A	1.5%
	l (Euro Distributing)	No	EUR 10	Distributing	Semi-Annually	1.5%
	I (CHF)	No	CHF 10	Accumulation	N/A	1.5%
	I (CHF Distributing)	No	CHF 10	Distributing	Semi-Annually	1.5%
	I (Hong Kong Dollar)	No	HK \$100	Accumulation	N/A	1.5%
	l (Hong Kong Dollar Distributing)	No	HK \$100	Distributing	Semi-Annually	1.5%
	I (Hong Kong Dollar Hedged P)	Yes	HK \$100	Accumulation	N/A	1.5%
	(Renminbi)	No	RMB 100	Accumulation	N/A	1.5%
	I (Renminbi Distributing)	No	RMB 100	Distributing	Semi-Annually	1.5%
	I (Renminbi Hedged N)	Yes	RMB 100	Accumulation	N/A	1.5%
	I (Renminbi Hedged P)	Yes	RMB 100	Accumulation	N/A	1.5%
	I (Singapore Dollar)	No	SG \$10	Accumulation	N/A	1.5%
	l (Singapore Dollar Distributing)	No	SG \$10	Distributing	Semi-Annually	1.5%
	I (Singapore Dollar Hedged N)	Yes	SG \$10	Accumulation	N/A	1.5%

Name of Funds	Class of Shares	Hedged Currency Class	Initial Offer Price	Distributing Policy	Distribution Frequency	Investment Management fee per annum
	I (Singapore Dollar Hedged P)	Yes	SG \$10	Accumulation	N/A	1.5%
	ΙÍ	No		Accumulation	N/A	1.5%
	III	No		Accumulation	N/A	0.85%
	III (Distributing)	No	US \$10	Distributing	Semi-Annually	0.85%
	III (Hedged P)	Yes	US \$10	Accumulation	N/A	0.85%
	III (Australian Dollar)	No	AU \$10	Accumulation	N/A	0.85%
	III (Australian Dollar Distributing)	No	AU \$10	Distributing	Semi-Annually	0.85%
	III (Australian Dollar Hedged N)	Yes	AU \$10	Accumulation	N/A	0.85%
	III (Australian Dollar Hedged P)	Yes	AU \$10	Accumulation	N/A	0.85%
	III (Canadian Dollar)	No	CAD \$10	Accumulation	N/A	0.85%
	III (Canadian Dollar Distributing)	No	CAD \$10	Distributing	Semi-Annually	0.85%
	III (Canadian Dollar Hedged N)	Yes	CAD \$10	Accumulation	N/A	0.85%
	III (Canadian Dollar Hedged P)	Yes	CAD \$10	Accumulation	N/A	0.85%
	III (Canadian Dollar Distributing Hedged N)	Yes	CAD \$10	Distributing	Semi-Annually	0.85%
	III (Canadian Dollar Distributing Hedged P)	Yes	CAD \$10	Distributing	Semi-Annually	0.85%
	III (Hong Kong Dollar)	No	HK\$ 100	Accumulation	N/A	0.85%
	III (Hong Kong Dollar Distributing)	No	HK \$100	Distributing	Semi-Annually	0.85%
	III (Hong Kong Dollar Hedged P)	Yes	HK\$ 100	Accumulation	N/A	0.85%

Name of Funds	Class of Shares	Hedged Currency Class	Initial Offer Price	Distributing Policy	Distribution Frequency	Investment Management fee per annum
	III (Renminbi)	No	RMB 100	Accumulation	N/A	0.85%
	III (Renminbi Distributing)	No	RMB 100	Distributing	Semi-Annually	0.85%
	III (Renminbi Hedged N)	Yes	RMB 100	Accumulation	N/A	0.85%
	III (Renminbi Hedged P)	Yes	RMB 100	Accumulation	N/A	0.85%
	III (Singapore Dollar)	No	SG \$10	Accumulation	N/A	0.85%
	III (Singapore Dollar Distributing)	No	SG \$10	Distributing	Semi-Annually	0.85%
	III (Singapore Dollar Hedged N)	Yes	SG \$10	Accumulation	N/A	0.85%
	III (Singapore Dollar Hedged P)	Yes	SG \$10	Accumulation	N/A	0.85%
	IV	No		Accumulation	N/A	1.50%
	VI	No		Accumulation	N/A	0.85%
	VI (Distributing)	No		Distributing	Semi-Annually	0.85%
	VI (Euro)	No		Accumulation	N/A	0.85%
	VI (Euro Distributing)	No	EUR 10	Distributing	Semi-Annually	0.85%
	VI (Sterling)	No	GBP £10	Accumulation	N/A	0.85%
	VI (Sterling Distributing)	No	GBP £10	Distributing	Semi-Annually	0.85%
	VI (CHF)	No	CHF 10	Accumulation	N/A	0.85%
	VI (CHF Distributing)	No	CHF 10	Distributing	Semi-Annually	0.85%

Name of Funds	Class of Shares	Hedged Currency Class	Initial Offer Price	Distributing Policy	Distribution Frequency	Investment Management fee per annum
First Sentier	ı	No		Accumulation	N/A	1.5%
Asian	I (Distributing)	No	US \$10	Distributing	Monthly	1.5%
Property	I (Distributing)	No	US \$10	Distributing	Quarterly	1.5%
Securities			00 \$10			1.5%
Fund	I (Distributing)	No	110 640	Distributing	Semi-Annually	
i and	(Hedged P	Yes	US \$10	Distributing	Semi-Annually	1.5%
	` `					
	Distributing)	N 1	A11.040	Δ 1.0	N1/A	4.50/
	I (Australian Dollar)	No	AU \$10	Accumulation	N/A	1.5%
	(Australian Dollar	No	AU \$10	Distributing	Monthly	1.5%
	Distributing)		111010	51 . 11 . 11	0	4.50/
	I (Australian Dollar Distributing)	No	AU \$10	Distributing	Quarterly	1.5%
	I (Australian Dollar Distributing)	No	AU \$10	Distributing	Semi-Annually	1.5%
		Yes	AU \$10	Accumulation	N/A	1.5%
	(Australian Dollar Hedged N)					
	l leaged 14)	Yes	AU \$10	Accumulation	N/A	1.5%
	(Australian Dollar Hedged P)	163	Αυψίο	Accumulation	IV/A	1.070
	I	Yes	AU \$10	Distributing	Semi-Annually	1.5%
	(Australian Dollar Hedged N Distributing)			, and the second		
	I (Australian Dollar Hedged P Distributing)	Yes	AU \$10	Distributing	Semi-Annually	1.5%
	I (Euro)	No	EUR 10	Accumulation	N/A	1.5%
	I (Euro Distributing)	No	EUR 10	Distributing	Semi-Annually	1.5%
	I (CHF)	No	CHF 10	Accumulation	N/A	1.5%
	I (CHF Distributing)	No	CHF 10	Distributing	Semi-Annually	1.5%
	I (Hong Kong Dollar)	No	HK \$100	Accumulation	N/A	1.5%
	I (Hong Kong Dollar Distributing)	No	HK \$100	Distributing	Monthly	1.5%
	l (Hong Kong Dollar	No	HK \$100	Distributing	Quarterly	1.5%
		No	HK \$100	Distributing	Semi-Annually	1.5%
	Distributing)	No	HK \$100	Distributing	Semi-Annually	1.5%

Name Funds	of	Class of Shares	Hedged Currency Class	Initial Offer Price	Distributing Policy	Distribution Frequency	Investment Management fee per annum
		(Hong Kong Dollar Distributing)					
		I (Hong Kong Dollar Hedged P)	Yes	HK \$100	Accumulation	N/A	1.5%
		I (Hong Kong Dollar Hedged P Distributing)	Yes	HK \$100	Distributing	Semi-Annually	1.5%
		(Renminbi)	No	RMB 100	Accumulation	N/A	1.5%
		I (Renminbi Distributing)	No	RMB 100	Distributing	Monthly	1.5%
		(Renminbi Distributing)	No	RMB 100	Distributing	Quarterly	1.5%
		I (Renminbi Distributing)	No	RMB 100	Distributing	Semi-Annually	1.5%
		I (Renminbi Hedged N)	Yes	RMB 100	Accumulation	N/A	1.5%
		I (Renminbi Hedged P)	Yes	RMB 100	Accumulation	N/A	1.5%
		I (Renminbi Hedged N Distributing)	Yes	RMB 100	Distributing	Semi-Annually	1.5%
		I (Renminbi Hedged P Distributing)	Yes	RMB 100	Distributing	Semi-Annually	1.5%
		I (Singapore Dollar)	No	SG \$10	Accumulation	N/A	1.5%
		I (Singapore Dollar Distributing)	No	SG \$10	Distributing	Monthly	1.5%
		I (Singapore Dollar Distributing)	No	SG \$10	Distributing	Quarterly	1.5%
		Simbuling (Singapore Dollar Distributing)	No	SG \$10	Distributing	Semi-Annually	1.5%
		I (Singapore Dollar Hedged N)	Yes	SG \$10	Accumulation	N/A	1.5%
		l (Singapore Dollar Hedged P)	Yes	SG \$10	Accumulation	N/A	1.5%
		l	Yes	SG \$10	Distributing	Semi-Annually	1.5%

Name of Funds	Class of Shares	Hedged Currency Class	Initial Offer Price	Distributing Policy	Distribution Frequency	Investment Management fee per annum
	(Singapore Dollar Hedged N Distributing)					
	I (Singapore Dollar Hedged P Distributing)	Yes	SG \$10	Distributing	Semi-Annually	1.5%
	I (Sterling)	No	GBP £10	Accumulation	N/A	1.5%
	I (Sterling Distributing)	No	GBP £10	Distributing	Semi-Annually	1.5%
	III	No		Accumulation	N/A	0.75%
	III (Distributing)	No	US \$10	Distributing	Monthly	0.75%
	(Distributing)	No	US \$10	Distributing	Quarterly	0.75%
	(Distributing)	No Yes	US \$10 US \$10	Distributing Accumulation	Semi-Annually N/A	0.75%
	(Hedged P)	Yes	US \$10	Distributing	Semi-Annually	0.75%
	(Hedged P Distributing)					
	III (Australian Dollar)	No	AU \$10	Accumulation	N/A	0.75%
	III (Australian Dollar Distributing)	No	AU \$10	Distributing	Monthly	0.75%
	III (Australian Dollar Distributing)	No	AU \$10	Distributing	Quarterly	0.75%
	III (Australian Dollar Distributing)	No	AU \$10	Distributing	Semi-Annually	0.75%
	III (Australian Dollar Hedged N)	Yes	AU \$10	Accumulation	N/A	0.75%
	III (Australian Dollar Hedged P)	Yes	AU \$10	Accumulation	N/A	0.75%
	III (Australian Dollar Hedged N Distributing)	Yes	AU \$10	Distributing	Semi-Annually	0.75%
	III (Australian Dollar Hedged P Distributing)	Yes	AU \$10	Distributing	Semi-Annually	0.75%
	III (Hong Kong Dollar)	No	HK\$ 100	Accumulation	N/A	0.75%
	III	No	HK \$100	Distributing	Monthly	0.75%

Name Funds	of	Class of Shares	Hedged Currency Class	Initial Offer Price	Distributing Policy	Distribution Frequency	Investment Management fee per annum
		(Hong Kong Dollar Distributing)					
		III (Hong Kong Dollar Distributing)	No	HK \$100	Distributing	Quarterly	0.75%
		III (Hong Kong Dollar Distributing)	No	HK \$100	Distributing	Semi-Annually	0.75%
		III (Hong Kong Dollar Hedged P)	Yes	HK\$ 100	Accumulation	N/A	0.75%
		III (Hong Kong Dollar Hedged P Distributing)	Yes	HK\$ 100	Distributing	Semi-Annually	0.75%
		III (Renminbi)	No	RMB 100	Accumulation	N/A	0.75%
		III (Renminbi Distributing)	No	RMB 100	Distributing	Monthly	0.75%
		III (Renminbi Distributing)	No	RMB 100	Distributing	Quarterly	0.75%
		III (Renminbi Distributing)	No	RMB 100	Distributing	Semi-Annually	0.75%
		III (Renminbi Hedged N)	Yes	RMB 100	Accumulation	N/A	0.75%
		III (Renminbi Hedged P)	Yes	RMB 100	Accumulation	N/A	0.75%
		III (Renminbi Hedged N Distributing)	Yes	RMB 100	Distributing	Semi-Annually	0.75%
		III (Renminbi Hedged P Distributing)	Yes	RMB 100	Distributing	Semi-Annually	0.75%
		III (Singapore Dollar)	No	SG \$10	Accumulation	N/A	0.75%
		III (Singapore Dollar Distributing)	No	SG \$10	Distributing	Monthly	0.75%
		III (Singapore Dollar Distributing)	No	SG \$10	Distributing	Quarterly	0.75%
		III (Singapore Dollar Distributing)	No	SG \$10	Distributing	Semi-Annually	0.75%
		III	Yes	SG \$10	Accumulation	N/A	0.75%

Name Funds	of	Class of Shares	Hedged Currency Class	Initial Offer Price	Distributing Policy	Distribution Frequency	Investment Management fee per annum
		(Singapore Dollar Hedged N)					
		III (Singapore Dollar Hedged P)	Yes	SG \$10	Accumulation	N/A	0.75%
		III (Singapore Dollar Hedged N Distributing)	Yes	SG \$10	Distributing	Semi-Annually	0.75%
		III (Singapore Dollar Hedged P Distributing)	Yes	SG \$10	Distributing	Semi-Annually	0.75%
		VI	No	US \$10	Accumulation	N/A	0.75%
		VI (Distributing)	No	US \$10	Distributing	Semi-Annually	0.75%
		VI (Euro)	No	EUR 10	Accumulation	N/A	0.75%
		VI (Euro Distributing)	No	EUR 10	Distributing	Semi-Annually	0.75%
		VI (Sterling)	No	GBP £10	Accumulation	N/A	0.75%
		VI (Sterling Distributing)	No	GBP £10	Distributing	Semi-Annually	0.75%
		VI (CHF)	No	CHF 10	Accumulation	N/A	0.75%
		VI (CHF Distributing)	No	CHF 10	Distributing	Semi-Annually	0.75%

Name of Funds	Class of Shares	Hedged Currency Class	Initial Offer Price	Distributing Policy	Distribution Frequency	Investment Management fee per annum
FSSA China A	1	No		Accumulation	N/A	2%
Shares Fund	I (Distributing)	No	US \$10	Distributing	Semi-Annually	2%
Silares i unu	i (Distributing)	Yes	US \$10	Accumulation	N/A	2%
	(Hedged P)	163	00 \$10	Accumulation	IN/A	270
	(ricagear)	No	AU \$10	Accumulation	N/A	2%
	(Australian Dollar)	110	πο φτο	7 to cumulation	14/74	270
	I (Australian Dollar Distributing)	No	AU \$10	Distributing	Semi-Annually	2%
	I (Australian Dollar Hedged N)	Yes	AU \$10	Accumulation	N/A	2%
	I (Australian Dollar Hedged P)	Yes	AU \$10	Accumulation	N/A	2%
	l (Euro)	No	EUR 10	Accumulation	N/A	2%
	I (Euro Distributing)	No	EUR 10	Distributing	Semi-Annually	2%
	I (CHF)	No	CHF 10	Accumulation	N/A	2%
	I (CHF Distributing)	No	CHF 10	Distributing	Semi-Annually	2%
	I (Hong Kong Dollar)	No	HK \$100	Accumulation	N/A	2%
	I (Hong Kong Dollar Distributing)	No	HK \$100	Distributing	Semi-Annually	2%
	I (Hong Kong Dollar Hedged P)	Yes	HK \$100	Accumulation	N/A	2%
	(Renminbi)	No	RMB 100	Accumulation	N/A	2%
	I (Renminbi Distributing)	No	RMB 100	Distributing	Semi-Annually	2%
	I (Renminbi Hedged N)	Yes	RMB 100	Accumulation	N/A	2%
	I (Renminbi Hedged P)	Yes	RMB 100	Accumulation	N/A	2%
	I (Singapore Dollar)	No	SG \$10	Accumulation	N/A	2%
	I (Singapore Dollar Distributing)	No	SG \$10	Distributing	Semi-Annually	2%
	l	Yes	SG \$10	Accumulation	N/A	2%

Name of Funds	Class of Shares	Hedged Currency Class	Initial Offer Price	Distributing Policy	Distribution Frequency	Investment Management fee per annum
	(Singapore Dollar Hedged					
	N)					
	(Singapore Dollar Hedged P)	Yes	SG \$10	Accumulation	N/A	2%
	III	No		Accumulation	N/A	1.25%
	III	No	US \$10	Distributing	Semi-Annually	1.25%
	(Distributing) III (Hedged P)	Yes	US \$10	Accumulation	N/A	1.25%
	III (Australian	No	03 \$10	Accumulation	N/A	1.25%
	Dollar) III (Australian Dollar	No	AU \$10	Distributing	Semi-Annually	1.25%
	Distributing) III (Australian Dollar	Yes	AU \$10	Accumulation	N/A	1.25%
	Hedged N) III (Australian Dollar Hedged P)	Yes	AU \$10	Accumulation	N/A	1.25%
	III (Canadian Dollar)	No	CAD \$10	Accumulation	N/A	1.25%
	III (Canadian Dollar Distributing)	No	CAD \$10	Distributing	Semi-Annually	1.25%
	III (Canadian Dollar Hedged N)	Yes	CAD \$10	Accumulation	N/A	1.25%
	III (Canadian Dollar Hedged P)	Yes	CAD \$10	Accumulation	N/A	1.25%
	III (Canadian Dollar Distributing Hedged N)	Yes	CAD \$10	Distributing	Semi-Annually	1.25%
	III (Canadian Dollar Distributing Hedged P)	Yes	CAD \$10	Distributing	Semi-Annually	1.25%
	III (Euro)	No	EUR 10	Accumulation	N/A	1.25%
	III (Euro Distributing)	No	EUR 10	Distributing	Semi-Annually	1.25%
	III (CHF)	No	CHF 10	Accumulation	N/A	1.25%
	III (CHF Distributing)	No	CHF 10	Distributing	Semi-Annually	1.25%
	III (Hong Kong Dollar)	No	HK \$100	Accumulation	N/A	1.25%
	III (Hong Kong Dollar Distributing)	No	HK \$100	Distributing	Semi-Annually	1.25%
	III (Hong Kong Dollar Hedged P)	Yes	HK \$100	Accumulation	N/A	1.25%
	III (Renminbi)	No	RMB 100	Accumulation	N/A	1.25%
	III (Renminbi Distributing)	No	RMB 100	Distributing	Semi-Annually	1.25%

Name of Funds	Class of Shares	Hedged Currency Class	Initial Offer Price	Distributing Policy	Distribution Frequency	Investment Management fee per annum
	III (Renminbi Hedged N)	Yes	RMB 100	Accumulation	N/A	1.25%
	III (Renminbi Hedged P)	Yes	RMB 100	Accumulation	N/A	1.25%
	III (Singapore Dollar)	No	SG \$10	Accumulation	N/A	1.25%
	III (Singapore Dollar Distributing)	No	SG \$10	Distributing	Semi-Annually	1.25%
	III (Singapore Dollar Hedged N)	Yes	SG \$10	Accumulation	N/A	1.25%
	III (Singapore Dollar Hedged P)	Yes	SG \$10	Accumulation	N/A	1.25%
	V	No	US \$10	Distributing	Semi-Annually	1.5%
	VI	No		Accumulation	NA	1.25%
	VI (Distributing)	No		Distributing	Semi-Annually	1.25%
	VI (Hedged P)	Yes	US\$ 10	Accumulation	N/A	1.25%
	VI (Hedged P Distributing)	Yes	US\$ 10	Distributing	Semi-Annually	1.25%
	VI (Euro)	No	EUR 10	Accumulation	N/A	1.25%
	VI (Euro Distributing)	No	EUR 10	Distributing	Semi-Annually	1.25%
	VI (Euro Hedged P)	Yes	EUR 10	Accumulation	N/A	1.25%
	VI (Euro Hedged P Distributing)	Yes	EUR 10	Distributing	Semi-Annually	1.25%
	VI (Sterling)	No		Accumulation	N/A	1.25%
	VI (Sterling Distributing)	No	GBP £10	Distributing	Semi-Annually	1.25%
	VI (Sterling Hedged P)	Yes	GBP £10	Accumulation	N/A	1.25%
	VI (Sterling Hedged P Distributing)	Yes	GBP £10	Distributing	Semi-Annually	1.25%
	VI (CHF)	No	CHF 10	Accumulation	N/A	1.25%
	VI (CHF Distributing)	No	CHF 10	Distributing	Semi-Annually	1.25%
	VI (CHF Hedged P)	Yes	CHF 10	Accumulation	N/A	1.25%
	VI (CHF Hedged P Distributing)	Yes	CHF 10	Distributing	Semi-Annually	1.25%

Name of Funds	Class of Shares	Hedged Currency Class	Initial Offer Price	Distributing Policy	Distribution Frequency	Investment Management fee per annum
FSSA China	I	No		Accumulation	N/A	1.75%
Focus Fund	I (Distributing)	No	US \$10	Distributing	Semi-Annually	1.75%
	I (Hedged P)	Yes	US \$10	Accumulation	N/A	1.75%
	I (Australian Dollar)	No	AU \$10	Accumulation	N/A	1.75%
	l (Australian Dollar Distributing)	No	AU \$10	Distributing	Semi-Annually	1.75%
	I (Australian Dollar Hedged N)	Yes	AU \$10	Accumulation	N/A	1.75%
	I (Australian Dollar Hedged P)	Yes	AU \$10	Accumulation	N/A	1.75%
	I (Euro)	No	EUR 10	Accumulation	N/A	1.75%
	l (Euro Distributing)	No	EUR 10	Distributing	Semi-Annually	1.75%
	l (CHF)	No	CHF 10	Accumulation	N/A	1.75%
	I (CHF Distributing)	No	CHF 10	Distributing	Semi-Annually	1.75%
	I (Hong Kong Dollar)	No	HK \$100	Accumulation	N/A	1.75%
	l (Hong Kong Dollar Distributing)	No	HK \$100	Distributing	Semi-Annually	1.75%
	I (Hong Kong Dollar Hedged P)	Yes	HK \$100	Accumulation	N/A	1.75%
	(Renminbi)	No	RMB 100	Accumulation	N/A	1.75%
	I (Renminbi Distributing)	No	RMB 100	Distributing	Semi-Annually	1.75%
	I (Renminbi Hedged N)	Yes	RMB 100	Accumulation	N/A	1.75%
	I (Renminbi Hedged P)	Yes	RMB 100	Accumulation	N/A	1.75%
	l (Singapore Dollar)	No	SG \$10	Accumulation	N/A	1.75%
	l (Singapore Dollar Distributing)	No	SG \$10	Distributing	Semi-Annually	1.75%
	I	Yes	SG \$10	Accumulation	N/A	1.75%

Name of Funds	Class of Shares	Hedged Currency Class	Initial Offer Price	Distributing Policy	Distribution Frequency	Investment Management fee per annum
	(Singapore					
	Dollar Hedged N)					
	I	Yes	SG \$10	Accumulation	N/A	1.75%
	(Singapore Dollar Hedged P)					
	III	No		Accumulation	N/A	1.0%
	III (Distributing)	No	US \$10	Distributing	Semi-Annually	1%
	III (Hedged P)	Yes	US \$10	Accumulation	N/A	1.0%
	III (Australian Dollar)	No	AU \$10	Accumulation	N/A	1.0%
	III (Australian Dollar Distributing)	No	AU \$10	Distributing	Semi-Annually	1.0%
	III (Australian Dollar Hedged N)	Yes	AU \$10	Accumulation	N/A	1.0%
	III (Australian Dollar Hedged P)	Yes	AU \$10	Accumulation	N/A	1.0%
	III (Hong Kong Dollar)	No	HK\$ 100	Accumulation	N/A	1.0%
	III (Hong Kong Dollar Distributing)	No	HK \$100	Distributing	Semi-Annually	1.0%
	III (Hong Kong Dollar Hedged P)	No	HK\$ 100	Accumulation	N/A	1.0%
	III (Renminbi)	No	RMB 100	Accumulation	N/A	1.0%
	III (Renminbi Distributing)	No	RMB 100	Distributing	Semi-Annually	1.0%
	III (Renminbi Hedged N)	Yes	RMB 100	Accumulation	N/A	1.0%
	III (Renminbi Hedged P)	Yes	RMB 100	Accumulation	N/A	1.0%
	III (Singapore Dollar)	No	SG \$10	Accumulation	N/A	1.0%
	III (Singapore Dollar Distributing)	No	SG \$10	Distributing	Semi-Annually	1.0%
	III (Singapore Dollar Hedged N)	Yes	SG \$10	Accumulation	N/A	1.0%
	III	Yes	SG \$10	Accumulation	N/A	1.0%

Name of Funds	Class of Shares	Hedged Currency Class	Initial Offer Price	Distributing Policy	Distribution Frequency	Investment Management fee per annum
	(Singapore Dollar Hedged P)					
	IV	No		Accumulation	N/A	1.75%
	VI	No	US \$10	Accumulation	N/A	1%
	VI (Distributing)	No	US \$10	Distributing	Semi-Annually	1%
	VI (Euro)	No	EUR 10	Accumulation	N/A	1%
	VI (Euro Distributing)	No	EUR 10	Distributing	Semi-Annually	1%
	VI (Sterling)	No	GBP £10	Accumulation	N/A	1%
	VI (Sterling Distributing)	No	GBP £10	Distributing	Semi-Annually	1%
	VI (CHF)	No	CHF 10	Accumulation	N/A	1%
	VI (CHF Distributing)	No	CHF 10	Distributing	Semi-Annually	1%

Name of Funds	Class of Shares	Hedged Currency Class	Initial Offer Price	Distributing Policy	Distribution Frequency	Investment Management fee per annum
FSSA China	ı	No		Accumulation	N/A	2%
Growth Fund	l (Distributing)	No		Distributing	Semi-Annually	2%
	I (Hedged P)	Yes	US \$10	Accumulation	N/A	2%
	(Australian Dollar)	No	AU \$10	Accumulation	N/A	2%
	(Australian Dollar Distributing)	No	AU \$10	Distributing	Semi-Annually	2%
	I (Australian Dollar Hedged N)	Yes	AU \$10	Accumulation	N/A	2%
	I (Australian Dollar Hedged P)	Yes	AU \$10	Accumulation	N/A	2%
	I (Euro)	No	EUR 10	Accumulation	N/A	2%
	l (Euro Distributing)	No	EUR 10	Distributing	Semi-Annually	2%
	I (CHF)	No	CHF 10	Accumulation	N/A	2%
	I (CHF Distributing)	No	CHF 10	Distributing	Semi-Annually	2%
	l (Hong Kong Dollar)	No	HK \$100	Accumulation	N/A	2%
	I (Hong Kong Dollar Distributing)	No	HK \$100	Distributing	Semi-Annually	2%
	I (Hong Kong Dollar Hedged P)	Yes	HK \$100	Accumulation	N/A	2%
	l (Renminbi)	No	RMB 100	Accumulation	N/A	2%
	l (Renminbi Distributing)	No	RMB 100	Distributing	Semi-Annually	2%
	I (Renminbi Hedged N)	Yes	RMB 100	Accumulation	N/A	2%
	I (Renminbi Hedged P)	Yes	RMB 100	Accumulation	N/A	2%
	I (Singapore Dollar)	No	SG \$10	Accumulation	N/A	2%
	l (Singapore Dollar Distributing)	No	SG \$10	Distributing	Semi-Annually	2%
	I	Yes	SG \$10	Accumulation	N/A	2%

(Singapore			1	1	1
Dollar					
Hedged N)					
1	Yes	SG \$10	Accumulation	N/A	2%
(Singapore Dollar					
Hedged P)					
II	No		Accumulation	N/A	1.5%
III	No	US \$10	Accumulation	N/A	1.25%
III	No	US \$10	Distributing	Semi-Annually	1.25%
(Distributing)		1		N.//A	1,050/
III (Hedged	Yes	US \$10	Accumulation	N/A	1.25%
P)	NI-	ALL #40	A	NI/A	4.050/
III (Australian	No	AU \$10	Accumulation	N/A	1.25%
Dollar)	No	ALL 040	Distributing	Comi Appuellu	1.250/
III (Australian Dollar	No	AU \$10	Distributing	Semi-Annually	1.25%
Dollar Distributing)					
III (Australian	Yes	AU \$10	Accumulation	N/A	1.25%
Dollar	163	ΑΟ ΦΙΟ	Accumulation	IN/A	1.2570
Hedged N)					
III (Australian	Yes	AU \$10	Accumulation	N/A	1.25%
Dollar	.00	γ.ο φ.ο	, to carriaration	1 477	1.2070
Hedged P)					
III (Hong	No	HK \$100	Accumulation	N/A	1.25%
Kong Dollar)		, , , , ,			
III (Hong	No	HK \$100	Distributing	Semi-Annually	1.25%
Kong Dollar		, , , , ,		,	
Distributing)					
III (Hong	Yes	HK \$100	Accumulation	N/A	1.25%
Kong Dollar					
Hedged P)					
III (Renminbi)	No	RMB 100	Accumulation	N/A	1.25%
III (Renminbi	No	RMB 100	Distributing	Semi-Annually	1.25%
Distributing)					
III (Renminbi	Yes	RMB 100	Accumulation	N/A	1.25%
Hedged N)					
III (Renminbi	Yes	RMB 100	Accumulation	N/A	1.25%
Hedged P)					1
III (Singapore	No	SG \$10	Accumulation	N/A	1.25%
Dollar)		00.010	5:		4.050/
III (Singapore	No	SG \$10	Distributing	Semi-Annually	1.25%
Dollar					
Distributing)	Vaa	CC #40	A serves detice	NI/A	4.050/
III (Singapore Dollar	Yes	SG \$10	Accumulation	N/A	1.25%
Hedged N)					
III (Singapore	Yes	SG \$10	Accumulation	N/A	1.25%
Dollar	169	JG \$10	Accumulation	13/7	1.23/0
Hedged P)					
V	No		Accumulation	NA	1.5%
V	No	1	Distributing	Semi-Annually	1.5%
V	No	EUR 10	Accumulation	NA	1.5%
(Euro)					
V (Sterling	No	GBP £10	Distributing	Semi-Annually	1.5%
Distributing)			A 1 - 2'	NIA.	4.050/
VI VI	No	1	Accumulation	NA Somi Appuelly	1.25%
(Distributing)	No		Distributing	Semi-Annually	1.25%
VI (Hedged	Yes	US\$ 10	Accumulation	N/A	1.25%
(. 55	1 224 10		1	1 3 / 3

1			1		
	Yes	US\$ 10	Distributing	Semi-Annually	1.25%
Distributing)					
VI	No	EUR 10	Accumulation	N/A	1.25%
(Euro)					
VI	No	EUR 10	Distributing	Semi-Annually	1.25%
(Euro					
Distributing)					
VI (Euro	Yes	EUR 10	Accumulation	N/A	1.25%
Hedged P)					
VI (Euro	Yes	EUR 10	Distributing	Semi-Annually	1.25%
Hedged P				,	
Distributing)					
VI (Sterling)	No	GBP £10	Accumulation	N/A	1.25%
VI (Sterling	No		Distributing	Semi-Annually	1.25%
Distributing)					
VI (Sterling	Yes	GBP £10	Accumulation	N/A	1.25%
Hedged P)					
VI (Sterling	Yes	GBP £10	Distributing	Semi-Annually	1.25%
				1	
	No	CHF 10	Accumulation	N/A	1.25%
	No	CHF 10	Distributing	Semi-Annually	1.25%
Distributing)				1	
	Yes	CHF 10	Accumulation	N/A	1.25%
					11270
	Yes	CHF 10	Distributina	Semi-Annually	1.25%
			,		,-
VI	No	SG \$10	Accumulation	N/A	1.25%
(Singapore					
	(Euro) VI (Euro Distributing) VI (Euro Hedged P) VI (Euro Hedged P Distributing) VI (Sterling) VI (Sterling Distributing) VI (Sterling Hedged P) VI (Sterling Hedged P Distributing) VI (CHF) VI (CHF Distributing) VI (CHF Distributing) VI (CHF Hedged P) Distributing)	Distributing) VI (Euro) VI (Euro Distributing) VI (Euro Hedged P) VI (Euro Hedged P Distributing) VI (Sterling) VI (Sterling) VI (Sterling Hedged P) VI (Sterling VI (Sterling) VI (Sterling Hedged P) VI (Sterling Hedged P) VI (CHF) VI (CHF Hedged P) VI (CHF Hedged P) VI (CHF Hedged P Distributing) VI (CHF Hedged P) VI (CHF Hedged P Distributing) VI (CHF Hedged P Distributing) VI (CHF Hedged P Distributing) VI (CHF Hedged P Distributing)	Distributing) VI (Euro) VI (Euro Distributing) VI (Euro Hedged P) VI (Euro Hedged P Distributing) VI (Sterling) VI (Sterling Distributing) VI (Sterling Distributing) VI (Sterling Hedged P Distributing) VI (CHF Distributing) VI (CHF Hedged P Distributing)	Distributing) VI (Euro) VI No EUR 10 EUR 10 Distributing VI (Euro Distributing) VI (Euro Hedged P) VI (Euro Hedged P Distributing) VI (Sterling) VI (CHF) VI (Sterling) VI (CHF) VI (CHF) VI (CHF Hedged P) VI (CHF Hedged P) VI (CHF Hedged P) VI (CHF Hedged P) VI (CHF Hedged P) VI (CHF Hedged P Distributing) VI (CHF Hedged P Distributing)	Distributing) VI (Euro) VI No EUR 10 Accumulation N/A (Euro Distributing) VI (Euro Hedged P) VI (Euro Yes EUR 10 Distributing Semi-Annually VI (Euro Hedged P) VI (Euro Yes EUR 10 Distributing Semi-Annually Hedged P Distributing) VI (Sterling) VI (Sterling) VI (Sterling No Distributing Semi-Annually VI (Sterling No Distributing Semi-Annually VI (Sterling Yes GBP £10 Accumulation N/A VI (Sterling Hedged P) VI (Sterling Yes GBP £10 Distributing Semi-Annually VI (Sterling Hedged P Distributing) VI (CHF) VI (CHF) VI (CHF) VI (CHF No CHF 10 Accumulation N/A VI (CHF Hedged P) VI (CHF Ves CHF 10 Distributing Semi-Annually VI (CHF Hedged P) VI (CHF Hedged P Distributing) VI (CHF Hedged P Distributing) VI (CHF Ves CHF 10 Distributing Semi-Annually VI (CHF Hedged P Distributing) VI (CHF Ves CHF 10 Distributing Semi-Annually VI (CHF Hedged P Distributing) VI (CHF Ves CHF 10 Distributing Semi-Annually N/A

Name of Funds	Class of Shares	Hedged Currency Class	Initial Offer Price	Distributing Policy	Distribution Frequency	Investment Management fee per annum
FSSA Global	I	No		Accumulation	N/A	1.50%
Emerging Markets	I (Distributing)	No	US \$10	Distributing	Semi-Annually	1.50%
Focus Fund	I (Hedged P)	Yes	US \$10	Accumulation	N/A	1.50%
	I (Australian Dollar)	No	AU \$10	Accumulation	N/A	1.50%
	I (Australian Dollar Distributing)	No	AU \$10	Distributing	Semi-Annually	1.50%
	I (Australian Dollar Hedged N)	Yes	AU \$10	Accumulation	N/A	1.50%
	I (Australian Dollar Hedged P)	Yes	AU \$10	Accumulation	N/A	1.50%
	I (Euro)	No	EUR 10	Accumulation	N/A	1.50%
	I (Euro Distributing)	No	EUR 10	Distributing	Semi-Annually	1.50%
	I (Euro Hedged N)	Yes	EUR 10	Accumulation	N/A	1.50%
	I (Euro Hedged P)	Yes	EUR 10	Accumulation	N/A	1.50%
	í (CHF)	No	CHF 10	Accumulation	N/A	1.50%
	I (CHF Distributing)	No	CHF 10	Distributing	Semi-Annually	1.50%
	I (CHF Hedged N)	Yes	CHF 10	Accumulation	N/A	1.50%
	I (CHF Hedged P)	Yes	CHF 10	Accumulation	N/A	1.50%
	I (Hong Kong Dollar)	No	HK \$100	Accumulation	N/A	1.50%
	I (Hong Kong Dollar Distributing)	No	HK \$100	Distributing	Semi-Annually	1.50%
	I (Hong Kong Dollar Hedged P)	Yes	HK \$100	Accumulation	N/A	1.50%
	I (Renminbi)	No	RMB 100	Accumulation	N/A	1.50%
	I (Renminbi Distributing)	No	RMB 100	Distributing	Semi-Annually	1.50%
	I (Renminbi Hedged N)	Yes	RMB 100	Accumulation	N/A	1.50%
	I (Renminbi Hedged P)	Yes	RMB 100	Accumulation	N/A	1.50%

Name of Funds	Class of Shares	Hedged Currency Class	Initial Offer Price	Distributing Policy	Distribution Frequency	Investment Management fee per annum
	I (Singapore Dollar)	No		Accumulation	N/A	1.50%
	l (Singapore Dollar Distributing)	No	SG \$10	Distributing	Semi-Annually	1.50%
	I (Singapore Dollar Hedged N)	Yes	SG \$10	Accumulation	N/A	1.50%
	(Singapore Dollar Hedged P)	Yes	SG \$10	Accumulation	N/A	1.50%
	Class I (Sterling)	No	GBP £10	Accumulation	N/A	1.50%
	Class I (Sterling Distributing)	No	GBP £10	Distributing	Semi-Annually	1.50%
	I (Sterling Hedged P)	Yes	GBP £10	Accumulation	N/A	1.50%
	I (Sterling Hedged N)	Yes	GBP £10	Accumulation	N/A	1.50%
	I (Sterling Hedged P Distributing)	Yes	GBP £10	Distributing	Semi-Annually	1.50%
	I (Sterling Hedged N Distributing)	Yes	GBP £10	Distributing	Semi-Annually	1.50%
	III	No		Accumulation	N/A	0.85%
	III (Distributing)	No	US \$10	Distributing	Semi-Annual	0.85%
	III (Hedged P)	Yes	US \$10	Accumulation	N/A	0.85%
	III (Australian Dollar)	No	AU \$10	Accumulation	N/A	0.85%
	III (Australian Dollar Distributing)	No	AU \$10	Distributing	Semi-Annually	0.85%
	III (Australian Dollar Hedged N)	Yes	AU \$10	Accumulation	N/A	0.85%
	III (Australian Dollar Hedged P)	Yes	AU \$10	Accumulation	N/A	0.85%
	III (Canadian Dollar)	No	CAD \$10	Accumulation	N/A	0.85%
	III (Canadian Dollar Distributing)	No	CAD \$10	Distributing	Semi-Annually	0.85%
	III (Canadian Dollar Hedged N)	Yes	CAD \$10	Accumulation	N/A	0.85%

Name of Funds	Class of Shares	Hedged Currency Class	Initial Offer Price	Distributing Policy	Distribution Frequency	Investment Management fee per annum
	III (Canadian Dollar Hedged P)	Yes	\$10	Accumulation	N/A	0.85%
	III (Canadian Dollar Distributing Hedged N)	Yes	\$10	Distributing	Semi-Annually	0.85%
	III (Canadian Dollar Distributing Hedged P)	Yes	CAD \$10	Distributing	Semi-Annually	0.85%
	III (Hong Kong Dollar)	No	HK \$100	Accumulation	N/A	0.85%
	III (Hong Kong Dollar Distributing)	No	HK \$100	Distributing	Semi-Annually	0.85%
	III (Hong Kong Dollar Hedged P)	Yes	HK \$100	Accumulation	N/A	0.85%
	III (Renminbi)	No	RMB 100	Accumulation	N/A	0.85%
	III (Renminbi Distributing)	No	RMB 100	Distributing	Semi-Annually	0.85%
	III (Renminbi Hedged N)	Yes	RMB 100	Accumulation	N/A	0.85%
	III (Renminbi Hedged P)	Yes	RMB 100	Accumulation	N/A	0.85%
	III (Singapore Dollar)	No	SG \$10	Accumulation	N/A	0.85%
	III (Singapore Dollar Distributing)	No	SG \$10	Distributing	Semi-Annually	0.85%
	III (Singapore Dollar Hedged N) III	Yes	SG \$10	Accumulation	N/A	0.85%
	III (Singapore Dollar Hedged P)	Yes	SG \$10	Accumulation	N/A	0.85%
	III (Yen)	No	JPY 1,000	Accumulation	N/A	0.85%
	VI	No		Accumulation	N/A	0.85%
	VI (Distributing)	No	US \$10	Distributing	Semi-Annually	0.85%
	VI (Hedged P)	Yes	US\$ 10	Accumulation	N/A	0.85%
	VI (Euro)	No		Accumulation	N/A	0.85%
	VI	No	EUR 10	Distributing	Semi-Annually	0.85%

(Euro			
Distributing	1)		

Name of Funds	Class of Shares	Hedged Currency Class	Initial Offer Price	Distributing Policy	Distribution Frequency	Investment Management fee per annum
	VI (Euro Hedged N)	Yes	EUR 10	Accumulation	N/A	0.85%
	N) VI (Euro Hedged P)	Yes	EUR 10	Accumulation	N/A	0.85%
	VI (Sterling)	No		Accumulation	N/A	0.85%
	VI (Sterling Distributing)	No	GBP £10	Distributing	Semi-Annually	0.85%
	VI (Sterling Hedged P)	Yes	GBP £10	Accumulation	N/A	0.85%
	VI (Sterling Hedged N)	Yes	GBP £10	Accumulation	N/A	0.85%
	VI (Sterling Hedged P Distributing)	Yes	GBP £10	Distributing	Semi-Annually	0.85%
	VI (Sterling Hedged N Distributing)	Yes	GBP £10	Distributing	Semi-Annually	0.85%
	VI (CHF)	No	CHF 10	Accumulation	N/A	0.85%
	VI (CHF Distributing)	No	CHF 10	Distributing	Semi-Annually	0.85%
	VI (CHF Hedged N)	Yes	CHF 10	Accumulation	N/A	0.85%
	VI (CHF Hedged P)	Yes	CHF 10	Accumulation	N/A	0.85%
	E	No	US \$10	Accumulation	N/A	0.65%
	E (Distributing)	No	US \$10	Distributing	Semi-Annual	0.65%
	E (Hedged P)	Yes	US \$10	Accumulation	N/A	0.65%
	E (Australian Dollar)	No	AU \$10	Accumulation	N/A	0.65%
	E (Australian Dollar Distributing)	No	AU \$10	Distributing	Semi-Annually	0.65%
	E (Australian Dollar Hedged N)	Yes	AU \$10	Accumulation	N/A	0.65%
	E (Australian Dollar Hedged P)	Yes	AU \$10	Accumulation	N/A	0.65%
	E (Hong Kong Dollar)	No	HK \$100	Accumulation	N/A	0.65%
	E (Hong Kong Dollar Distributing)	No	HK \$100	Distributing	Semi-Annually	0.65%
	E (Hong Kong Dollar Hedged P)	Yes	HK \$100	Accumulation	N/A	0.65%
	E	No	RMB	Accumulation	N/A	0.65%
	(Renminbi)		100			

Name of Funds	Class of Shares	Hedged Currency Class	Initial Offer Price	Distributing Policy	Distribution Frequency	Investment Management fee per annum
	E (Renminbi Distributing)	No	RMB 100	Distributing	Semi-Annually	0.65%
	E (Renminbi Hedged N)	Yes	RMB 100	Accumulation	N/A	0.65%
	E (Renminbi Hedged P)	Yes	RMB 100	Accumulation	N/A	0.65%
	E (Singapore Dollar)	No	SG \$10	Accumulation	N/A	0.65%
	E (Singapore Dollar Distributing)	No	SG \$10	Distributing	Semi-Annually	0.65%
	E (Singapore Dollar Hedged N)	Yes	SG \$10	Accumulation	N/A	0.65%
	E (Singapore Dollar Hedged P)	Yes	SG \$10	Accumulation	N/A	0.65%
	E (Euro)	No	EUR 10	Accumulation	N/A	0.65%
	E (Euro Hedged N)	Yes	EUR 10	Accumulation	N/A	0.65%
	E (Euro Hedged P)	Yes	EUR 10	Accumulation	N/A	0.65%
	E (Euro Distributing)	No	EUR 10	Distributing	Semi-Annually	0.65%
	E (Sterling)	No	GBP £10	Accumulation	N/A	0.65%
	E (Sterling Hedged P)	Yes	GBP £10	Accumulation	N/A	0.65%
	E (Sterling Hedged N)	Yes	GBP £10	Accumulation	N/A	0.65%
	E (Sterling Distributing)	No	GBP £10	Distributing	Semi-Annually	0.65%
	E (Sterling Hedged P Distributing)	Yes	GBP £10	Distributing	Semi-Annually	0.65%
	E (Sterling Hedged N Distributing)	Yes	GBP £10	Distributing	Semi-Annually	0.65%
	E (CHF)	No	CHF 10	Accumulation	N/A	0.65%
	E (CHF Hedged N)	Yes	CHF 10	Accumulation	N/A	0.65%
	E (CHF Hedged P)	Yes	CHF 10	Accumulation	N/A	0.65%
	E (CHF Distributing)	No	CHF 10	Distributing	Semi-Annually	0.65%

Name of Funds	Class of Shares	Hedged Currency Class	Initial Offer Price	Distributing Policy	Distribution Frequency	Investment Management fee per annum
First Sentier	I	No		Accumulation	N/A	1.5%
Global Listed	I (Distributing)	No	US \$10	Distributing	Monthly	1.5%
Infrastructure	I (Distributing)	No	US \$10	Distributing	Quarterly	1.5%
Fund	I (Distributing)	No		Distributing	Semi-Annually	1.5%
	I (Hedged P)	Yes	US \$10	Accumulation	N/A	1.5%
	I (Hedged P Distributing)	Yes	US \$10	Distributing	Semi-Annually	1.5%
	I (Australian Dollar)	No	AU \$10	Accumulation	N/A	1.5%
	I (Australian Dollar Distributing)	No	AU \$10	Distributing	Monthly	1.5%
	(Australian Dollar Distributing)	No	AU \$10	Distributing	Quarterly	1.5%
	(Australian Dollar Distributing)	No	AU \$10	Distributing	Semi-Annually	1.5%
	(Australian Dollar Hedged N)	Yes	AU \$10	Accumulation	N/A	1.5%
	I (Australian Dollar Hedged P)	Yes	AU \$10	Accumulation	N/A	1.5%
	I (Australian Dollar Hedged N Distributing)	Yes	AU \$10	Distributing	Monthly	1.5%
	I (Australian Dollar Hedged P Distributing)	Yes	AU \$10	Distributing	Monthly	1.5%
	I (Australian Dollar Hedged N Distributing)	Yes	AU \$10	Distributing	Semi-Annually	1.5%
	I (Australian Dollar Hedged P Distributing)	Yes	AU \$10	Distributing	Semi-Annually	1.5%
	I (Hong Kong Dollar)	No	HK \$100	Accumulation	N/A	1.5%
	I (Hong Kong Dollar Distributing)	No	HK \$100	Distributing	Monthly	1.5%
	1	No	HK \$100	Distributing	Quarterly	1.5%

Name of Funds	Class of Shares	Hedged Currency Class	Initial Offer Price	Distributing Policy	Distribution Frequency	Investment Management fee per annum
	(Hong Kong Dollar					4
	Distributing)					
	I (Hong Kong Dollar Distributing)	No	HK \$100	Distributing	Semi-Annually	1.5%
	I (Hong Kong Dollar Hedged P)	Yes	HK \$100	Accumulation	N/A	1.5%
	(Hong Kong Dollar Hedged P Distributing)	Yes	HK \$100	Distributing	Semi-Annually	1.5%
	(Renminbi)	No	RMB 100	Accumulation	N/A	1.5%
	I (Renminbi Distributing)	No	RMB 100	Distributing	Monthly	1.5%
	I (Renminbi Distributing)	No	RMB 100	Distributing	Quarterly	1.5%
	I (Renminbi Distributing)	No	RMB 100	Distributing	Semi-Annually	1.5%
	l (Renminbi Hedged N)	Yes	RMB 100	Accumulation	N/A	1.5%
	I (Renminbi Hedged P)	Yes	RMB 100	Accumulation	N/A	1.5%
	I (Renminbi Hedged N Distributing)	Yes	RMB 100	Distributing	Semi-Annually	1.5%
	I (Renminbi Hedged P Distributing)	Yes	RMB 100	Distributing	Semi-Annually	1.5%
	I (Singapore Dollar)	No	SG \$10	Accumulation	N/A	1.5%
	I (Singapore Dollar Distributing)	No	SG \$10	Distributing	Monthly	1.5%
	I (Singapore Dollar Distributing)	No	SG \$10	Distributing	Quarterly	1.5%
	I (Singapore Dollar Distributing)	No	SG \$10	Distributing	Semi-Annually	1.5%
	I (Singapore Dollar Hedged N)	Yes	SG \$10	Accumulation	N/A	1.5%
	ĺ	Yes	SG \$10	Accumulation	N/A	1.5%

Name of Funds	Class of Shares	Hedged Currency Class	Initial Offer Price	Distributing Policy	Distribution Frequency	Investment Management fee per annum
	(Singapore Dollar Hedged P)					
	(Singapore Dollar Hedged N Distributing)	Yes	SG \$10	Distributing	Semi-Annually	1.5%
	I (Singapore Dollar Hedged P Distributing)	Yes	SG \$10	Distributing	Semi-Annually	1.5%
	I (Euro)	No		Accumulation	N/A	1.5%
	I (Euro Distributing)	No	EUR 10	Distributing	Semi-Annually	1.5%
	I (Euro Hedged P)	Yes	EUR 10	Accumulation	N/A	1.5%
	I (Euro Hedged P Distributing)	Yes	EUR 10	Distributing	Semi-Annually	1.5%
	(SEK)	No	SEK 10	Accumulation	N/A	1.5%
	l (SEK Distributing)	No	SEK 10	Distributing	Semi-Annually	1.5%
	I (SEK Hedged P)	Yes	SEK 10	Accumulation	N/A	1.5%
	I (SEK Hedged P Distributing)	Yes	SEK 10	Distributing	Semi-Annually	1.5%
	I (CHF)	No	CHF 10	Accumulation	N/A	1.5%
	I (CHF Distributing)	No	CHF 10	Distributing	Semi-Annually	1.5%
	I (CHF Hedged P)	Yes	CHF 10	Accumulation	N/A	1.5%
	I (CHF Hedged P Distributing)	Yes	CHF 10	Distributing	Semi-Annually	1.5%
	I (Sterling)	No	GBP £10	Accumulation	N/A	1.5%
	I (Sterling Distributing)	No	GBP £10	Distributing	Semi-Annually	1.5%
	I (Sterling Hedged P)	Yes	GBP £10	Accumulation	N/A	1.5%
	Class I (Sterling Hedged P Distributing)	Yes	GBP £10	Distributing	Semi-Annually	1.5%
	III	No		Accumulation	N/A	0.75%
	III (Distributing)	No	US \$10	Distributing	Monthly	0.75%
	III (Distributing)	No	US \$10	Distributing	Quarterly	0.75%
	III (Distributing)	No		Distributing	Semi-Annually	0.75%
	III (Hedged P)	Yes	US \$10	Accumulation	N/A	0.75%
	III (Hedged P Distributing)	Yes	US \$10	Distributing	Semi-Annually	0.75%
	III (Australian Dollar)	No	AU \$10	Accumulation	N/A	0.75%

Name of Funds	Class of Shares	Hedged Currency Class	Initial Offer Price	Distributing Policy	Distribution Frequency	Investment Management fee per annum
	III (Australian Dollar Distributing)	No	AU \$10	Distributing	Monthly	0.75%
	III (Australian Dollar Distributing)	No	AU \$10	Distributing	Quarterly	0.75%
	III (Australian Dollar Distributing)	No	AU \$10	Distributing	Semi-Annually	0.75%
	III (Australian Dollar Hedged N)	Yes	AU \$10	Accumulation	N/A	0.75%
	III (Australian Dollar Hedged P)	Yes	AU \$10	Accumulation	N/A	0.75%
	III (Australian Dollar Hedged N Distributing)	Yes	AU \$10	Distributing	Monthly	0.75%
	III (Australian Dollar Hedged P Distributing)	Yes	AU \$10	Distributing	Monthly	0.75%
	III (Australian Dollar Hedged N Distributing)	Yes	AU \$10	Distributing	Semi-Annually	0.75%
	III (Australian Dollar Hedged P Distributing)	Yes	AU \$10	Distributing	Semi-Annually	0.75%
	III (Canadian Dollar)	No	CAD \$10	Accumulation	N/A	0.75%
	III (Canadian Dollar Distributing)	No	CAD \$10	Distributing	Monthly	0.75%
	III (Canadian Dollar Distributing)	No	CAD \$10	Distributing	Quarterly	0.75%
	III (Canadian Dollar Distributing)	No	CAD \$10	Distributing	Semi-Annually	0.75%
	III (Canadian Dollar Hedged N)	Yes	CAD \$10	Accumulation	N/A	0.75%
	III (Canadian Dollar	Yes	CAD \$10	Accumulation	N/A	0.75%

Name of Funds	Class of Shares	Hedged Currency Class	Initial Offer Price	Distributing Policy	Distribution Frequency	Investment Management fee per annum
	Hedged P)					
	III (Canadian Dollar Hedged N Distributing)	Yes	CAD \$10	Distributing	Monthly	0.75%
	III (Canadian Dollar Hedged P Distributing)	Yes	CAD \$10	Distributing	Monthly	0.75%
	III (Canadian Dollar Hedged N Distributing)	Yes	CAD \$10	Distributing	Semi-Annually	0.75%
	III (Canadian Dollar Hedged P Distributing)	Yes	CAD \$10	Distributing	Semi-Annually	0.75%
	III (Hong Kong Dollar)	No	HK\$ 100	Accumulation	N/A	0.75%
	III (Hong Kong Dollar Distributing)	No	HK \$100	Distributing	Monthly	0.75%
	III (Hong Kong Dollar Distributing)	No	HK \$100	Distributing	Quarterly	0.75%
	III (Hong Kong Dollar Distributing)	No	HK \$100	Distributing	Semi-Annually	0.75%
	III (Hong Kong Dollar Hedged P)	No	HK\$ 100	Accumulation	N/A	0.75%
	III (Hong Kong Dollar Hedged P Distributing)	No	HK\$ 100	Distributing	Semi-Annually	0.75%
	III (Renminbi)	No	RMB 100	Accumulation	N/A	0.75%
	III (Renminbi Distributing)	No	RMB 100	Distributing	Monthly	0.75%
	III (Renminbi Distributing)	No	RMB 100	Distributing	Quarterly	0.75%
	III (Renminbi Distributing)	No	RMB 100	Distributing	Semi-Annually	0.75%
	III (Renminbi Hedged N)	Yes	RMB 100	Accumulation	N/A	0.75%
	III (Renminbi Hedged P)	Yes	RMB 100	Accumulation	N/A	0.75%
	III	Yes	RMB 100	Distributing	Semi-Annually	0.75%

Name of Funds	Class of Shares	Hedged Currency Class	Initial Offer Price	Distributing Policy	Distribution Frequency	Investment Management fee per annum
	(Renminbi					
	Hedged N Distributing)					
	III (Renminbi Hedged P Distributing)	Yes	RMB 100	Distributing	Semi-Annually	0.75%
	III (Singapore Dollar)	No	SG \$10	Accumulation	N/A	0.75%
	III (Singapore Dollar Distributing)	No	SG \$10	Distributing	Monthly	0.75%
	III (Singapore Dollar Distributing)	No	SG \$10	Distributing	Quarterly	0.75%
	III (Singapore Dollar Distributing)	No	SG \$10	Distributing	Semi-Annually	0.75%
	III (Singapore Dollar Hedged N)	Yes	SG \$10	Accumulation	N/A	0.75%
	III (Singapore Dollar Hedged P)	Yes	SG \$10	Accumulation	N/A	0.75%
	(Singapore Dollar Hedged N Distributing)	Yes	SG \$10	Distributing	Semi-Annually	0.75%
	III (Singapore Dollar Hedged P Distributing)	Yes	SG \$10	Distributing	Semi-Annually	0.75%
	III (Yen)	No	JPY 1,000	Accumulation	N/A	0.75%
	VI	No	1,000	Accumulation	N/A	0.75%
	VI (Distributing)	No		Distributing	Semi-Annually	0.75%
	VI (Hedged P)	Yes	US\$ 10	Accumulation	N/A	0.75%
	VI (Hedged P Distributing)	Yes	US\$ 10	Distributing	Semi-Annually	0.75%
	VI (Sterling)	No	GBP £10	Accumulation	N/A	0.75%
	VI (Sterling Distributing)	No		Distributing	Semi-Annually	0.75%
	VI (Sterling Hedged P)	Yes	GBP £10	Accumulation	N/A	0.75%
	VI (Sterling Hedged P Distributing)	Yes		Distributing	Semi-Annually	0.75%
	VI (Euro)	No		Accumulation	N/A	0.75%
	VI (Euro Distributing)	No		Distributing	Semi-Annually	0.75%
	VI (Euro Hedged P)	Yes		Accumulation	N/A	0.75%

Name of Funds	Class of Shares	Hedged Currency Class	Initial Offer Price	Distributing Policy	Distribution Frequency	Investment Management fee per annum
	VI (Euro Hedged P Distributing)	Yes	EUR 10	Distributing	Semi-Annually	0.75%
	VI (SEK)	No	SEK 10	Accumulation	N/A	0.75%
	VI (SEK Distributing)	No	SEK 10	Distributing	Semi-Annually	0.75%
	VI (SEK Hedged P)	Yes	SEK 10	Accumulation	N/A	0.75%
	VI (SEK Hedged P Distributing)	Yes	SEK 10	Distributing	Semi-Annually	0.75%
	VI (CHF)	No	CHF 10	Accumulation	N/A	0.75%
	VI (CHF Distributing)	No	CHF 10	Distributing	Semi-Annually	0.75%
	VI (CHF Hedged P)	Yes		Accumulation	N/A	0.75%
	VI (CHF Hedged P Distributing)	Yes	CHF 10	Distributing	Semi-Annually	0.75%

Name of Funds	Class of Shares	Hedged Currency Class	Initial Offer Price	Distributing Policy	Distribution Frequency	Investment Management fee per annum
First Sentier	ı	No		Accumulation	N/A	1.5%
Global	I (Distributing)	No	US \$10	Distributing	Monthly	1.5%
Property	I (Distributing)	No	US \$10	Distributing	Quarterly	1.5%
Securities	I (Distributing)	No	υυ ψιυ	Distributing	Semi-Annually	1.5%
Fund	I (Hedged P)	Yes	US \$10	Accumulation	N/A	1.5%
	I (Hedged P	Yes		Distributing	Semi-Annually	1.5%
	Distributing)		US \$10	Distributing		
	l (Australian Dollar)	No	AU \$10	Accumulation	N/A	1.5%
	l (Australian Dollar Distributing)	No	AU \$10	Distributing	Monthly	1.5%
	I (Australian Dollar Distributing)	No	AU \$10	Distributing	Quarterly	1.5%
	(Australian Dollar Distributing)	No	AU \$10	Distributing	Semi-Annually	1.5%
	I (Australian Dollar Hedged N)	Yes	AU \$10	Accumulation	N/A	1.5%
	I (Australian Dollar Hedged P)	Yes	AU \$10	Accumulation	N/A	1.5%
	(Australian Dollar Hedged N Distributing)	Yes	AU \$10	Distributing	Semi-Annually	1.5%
	I (Australian Dollar Hedged P Distributing)	Yes	AU \$10	Distributing	Semi-Annually	1.5%
	l (Hong Kong Dollar)	No	HK \$100	Accumulation	N/A	1.5%
	l (Hong Kong Dollar Distributing)	No	HK \$100	Distributing	Monthly	1.5%
	I (Hong Kong Dollar Distributing)	No	HK \$100	Distributing	Quarterly	1.5%
	I (Hong Kong Dollar Distributing)	No	HK \$100	Distributing	Semi-Annually	1.5%
	I (Hong Kong Dollar Hedged P)	Yes	HK \$100	Accumulation	N/A	1.5%
	ı,	Yes	HK	Distributing	Semi-Annually	1.5%
			\$100			

Name of Funds	Class of Shares	Hedged Currency Class	Initial Offer Price	Distributing Policy	Distribution Frequency	Investment Management fee per annum
	(Hong Kong Dollar Hedged P Distributing)					
	(Renminbi)	No	RMB 100	Accumulation	N/A	1.5%
	I (Renminbi Distributing)	No	RMB 100	Distributing	Monthly	1.5%
	(Renminbi Distributing)	No	RMB 100	Distributing	Quarterly	1.5%
	I (Renminbi Distributing)	No	RMB 100	Distributing	Semi-Annually	1.5%
	I (Renminbi Hedged N)	Yes	RMB 100	Accumulation	N/A	1.5%
	(Renminbi Hedged P)	Yes	RMB 100	Accumulation	N/A	1.5%
	I (Renminbi Hedged N Distributing)	Yes	RMB 100	Distributing	Semi-Annually	1.5%
	I (Renminbi Hedged P Distributing)	Yes	RMB 100	Distributing	Semi-Annually	1.5%
	I (Singapore Dollar)	No	SG \$10	Accumulation	N/A	1.5%
	I (Singapore Dollar Distributing)	No	SG \$10	Distributing	Monthly	1.5%
	I (Singapore Dollar Distributing)	No	SG \$10	Distributing	Quarterly	1.5%
	I (Singapore Dollar Distributing)	No	SG \$10	Distributing	Semi-Annually	1.5%
	I (Singapore Dollar Hedged N)	Yes	SG \$10	Accumulation	N/A	1.5%
	l (Singapore Dollar Hedged P)	Yes	SG \$10	Accumulation	N/A	1.5%
	(Singapore Dollar Hedged N Distributing)	Yes	SG \$10	Distributing	Semi-Annually	1.5%
	I (Singapore Dollar Hedged P Distributing)	Yes	SG \$10	Distributing	Semi-Annually	1.5%
	I (CHF)	No	CHF 10	Accumulation	N/A	1.5%
	I (CHF Distributing)	No	CHF 10	Distributing	Semi-Annually	1.5%

Name of Funds	Class of Shares	Hedged Currency Class	Initial Offer Price	Distributing Policy	Distribution Frequency	Investment Management fee per annum
	I (CHF	Yes	CHF 10	Accumulation	N/A	1.5%
	Hedged P) I (CHF Hedged P	Yes	CHF 10	Distributing	Semi-Annually	1.5%
	Distributing) I (Euro)	No	EUR 10	Accumulation	N/A	1.5%
	I (Euro Distributing)	No	EUR 10	Distributing	Semi-Annually	1.5%
	I (Euro Hedged P)	Yes	EUR 10	Accumulation	N/A	1.5%
	I (Euro Hedged P Distributing)	Yes	EUR 10	Distributing	Semi-Annually	1.5%
	I (Sterling)	No	GBP £10	Accumulation	N/A	1.5%
	I (Sterling Distributing)	No	GBP £10	Distributing	Semi-Annually	1.5%
	I (Sterling Hedged P)	Yes	GBP £10	Accumulation	N/A	1.5%
	Class I (Sterling Hedged P Distributing)	Yes	GBP £10	Distributing	Semi-Annually	1.5%
	III	No		Accumulation	N/A	0.75%
	III (Distributing)	No	US \$10	Distributing	Monthly	0.75%
	III (Distributing)	No	US \$10	Distributing	Quarterly	0.75%
	III (Distributing)	No	US \$10	Distributing	Semi-Annually	0.75%
	III (Hedged P)	Yes	US \$10	Accumulation	N/A	0.75%
	III (Hedged P Distributing)	Yes	US \$10	Distributing	Semi-Annually	0.75%
	III (Australian Dollar)	No	AU \$10	Accumulation	N/A	0.75%
	III (Australian Dollar Distributing)	No	AU \$10	Distributing	Monthly	0.75%
	III (Australian Dollar Distributing)	No	AU \$10	Distributing	Quarterly	0.75%
	III (Australian Dollar Distributing)	No	AU \$10	Distributing	Semi-Annually	0.75%
	III (Australian Dollar Hedged N)	Yes	AU \$10	Accumulation	N/A	0.75%
	III (Australian Dollar Hedged P)	Yes	AU \$10	Accumulation	N/A	0.75%

Name of Funds	Class of Shares	Hedged Currency Class	Initial Offer Price	Distributing Policy	Distribution Frequency	Investment Management fee per annum
	III (Australian Dollar Hedged N Distributing)	Yes	AU \$10	Distributing	Semi-Annually	0.75%
	III (Australian Dollar Hedged P Distributing)	Yes	AU \$10	Distributing	Semi-Annually	0.75%
	III (Hong Kong Dollar)	No	HK\$ 100	Accumulation	N/A	0.75%
	III (Hong Kong Dollar Distributing)	No	HK \$100	Distributing	Monthly	0.75%
	III (Hong Kong Dollar Distributing)	No	HK \$100	Distributing	Quarterly	0.75%
	III (Hong Kong Dollar Distributing)	No	HK \$100	Distributing	Semi-Annually	0.75%
	III (Hong Kong Dollar Hedged P)	Yes	HK\$ 100	Accumulation	N/A	0.75%
	III (Hong Kong Dollar Hedged P Distributing)	Yes	HK\$ 100	Distributing	Semi-Annually	0.75%
	III (Renminbi)	No	RMB 100	Accumulation	N/A	0.75%
	III (Renminbi Distributing)	No	RMB 100	Distributing	Monthly	0.75%
	III (Renminbi Distributing)	No	RMB 100	Distributing	Quarterly	0.75%
	III (Renminbi Distributing)	No	RMB 100	Distributing	Semi-Annually	0.75%
	III (Renminbi Hedged N)	Yes	RMB 100	Accumulation	N/A	0.75%
	III (Renminbi Hedged P)	Yes	RMB 100	Accumulation	N/A	0.75%
	III (Renminbi Hedged N Distributing)	Yes	RMB 100	Distributing	Semi-Annually	0.75%
	III (Renminbi Hedged P Distributing)	Yes	RMB 100	Distributing	Semi-Annually	0.75%
	III (Singapore Dollar)	No	SG \$10	Accumulation	N/A	0.75%
	III	No	SG \$10	Distributing	Semi-Annually	0.75%

Name of Funds	Class of Shares	Hedged Currency Class	Initial Offer Price	Distributing Policy	Distribution Frequency	Investment Management fee per annum
	(Singapore Dollar Distributing)					
	III (Singapore Dollar Hedged N)	Yes	SG \$10	Accumulation	N/A	0.75%
	III (Singapore Dollar Hedged P)	Yes	SG \$10	Accumulation	N/A	0.75%
	III (Singapore Dollar Hedged N Distributing)	Yes	SG \$10	Distributing	Semi-Annually	0.75%
	III (Singapore Dollar Hedged P Distributing)	Yes	SG \$10	Distributing	Semi-Annually	0.75%
	III (Yen)	No	JPY 1,000	Accumulation	N/A	0.75%
	III (Yen Hedged P)	Yes	JPY 1,000	Accumulation	N/A	0.75%
	VI	No		Accumulation	N/A	0.75%
	VI (Distributing)	No		Distributing	Semi-Annually	0.75%
	VI (Hedged P)	Yes	US\$ 10	Accumulation	N/A	0.75%
	VI (Hedged P Distributing)	Yes	US\$ 10	Distributing	Semi-Annually	0.75%
	VI (CHF)	No	CHF 10	Accumulation	N/A	0.75%
	VI (CHF Distributing)	No	CHF 10	Distributing	Semi-Annually	0.75%
	VI (CHF Hedged P)	Yes	CHF 10	Accumulation	N/A	0.75%
	VI (CHF Hedged P Distributing)	Yes	CHF 10	Distributing	Semi-Annually	0.75%
	VI (Euro)	No	EUR 10	Accumulation	N/A	0.75%
	VI (Euro Distributing)	No	EUR 10	Distributing	Semi-Annually	0.75%
	VI (Euro Hedged P)	Yes	EUR 10	Accumulation	N/A	0.75%
	VI (Euro Hedged P Distributing)	Yes	EUR 10	Distributing	Semi-Annually	0.75%
	VI (Sterling)	No	GBP £10	Accumulation	N/A	0.75%
	VI (Sterling Distributing)	No	GBP £10	Distributing	Semi-Annually	0.75%
	VI (Sterling Hedged P)	Yes	GBP £10	Accumulation	N/A	0.75%
	VI (Sterling Hedged P Distributing)	Yes	GBP £10	Distributing	Semi-Annually	0.75%

Name of Funds	Class of Shares	Hedged Currency Class	Initial Offer Price	Distributing Policy	Distribution Frequency	Investment Management fee per annum
First Sentier	I	No	US \$10	Accumulation	N/A	1.5%
Global Resources	(Distributing)	No	US \$10	Distributing	Semi-Annually	1.5%
Fund	I (Hedged P)	Yes	US \$10	Accumulation	N/A	1.5%
	(Australian Dollar)	No	AU \$10	Accumulation	N/A	1.5%
	I (Australian Dollar Distributing)	No	AU \$10	Distributing	Semi-Annually	1.5%
	I (Australian Dollar Hedged N)	Yes	AU \$10	Accumulation	N/A	1.5%
	(Australian Dollar Hedged P)	Yes	AU \$10	Accumulation	N/A	1.5%
	(Euro)	No	EUR 10	Accumulation	N/A	1.5%
	 (Euro Distributing)	No	EUR 10	Distributing	Semi-Annually	1.5%
	(CHF)	No	CHF 10	Accumulation	N/A	1.5%
	(CHF Distributing)	No	CHF 10	Distributing	Semi-Annually	1.5%
	l (Hong Kong Dollar)	No	HK\$ 100	Accumulation	N/A	1.5%
	I (Hong Kong Dollar Distributing)	No	HK \$100	Distributing	Semi-Annually	1.5%
	I (Hong Kong Dollar Hedged P)	Yes	HK \$100	Accumulation	N/A	1.5%
	I (Renminbi)	No	RMB 100	Accumulation	N/A	1.5%
	l (Renminbi Distributing)	No	RMB 100	Distributing	Semi-Annually	1.5%
	(Renminbi Hedged N)	Yes	RMB 100	Accumulation	N/A	1.5%
	I (Renminbi Hedged P)	Yes	RMB 100	Accumulation	N/A	1.5%
	I (Singapore Dollar)	No	SG \$10	Accumulation	N/A	1.5%
	l (Singapore Dollar Distributing)	No	SG \$10	Distributing	Semi-Annually	1.5%
	I	Yes	SG \$10	Accumulation	N/A	1.5%

Name Funds	of	Class of Shares	Hedged Currency Class	Initial Offer Price	Distributing Policy	Distribution Frequency	Investment Management fee per annum
		(Singapore Dollar Hedged N)					
		(Singapore Dollar Hedged P)	Yes	SG \$10	Accumulation	N/A	1.5%
		III	No		Accumulation	N/A	0.85%
		III (Distributing)	No	US \$10	Distributing	Semi-Annually	0.85%
		III	Yes	US \$10	Accumulation	N/A	0.85%
		(Hedged P) III (Australian Dollar)	No	AU \$10	Accumulation	N/A	0.85%
		III (Australian Dollar Distributing)	No	AU \$10	Distributing	Semi-Annually	0.85%
		III (Australian Dollar Hedged N)	Yes	AU \$10	Accumulation	N/A	0.85%
		III (Australian Dollar Hedged P)	Yes	AU \$10	Accumulation	N/A	0.85%
		III (Hong Kong Dollar)	No	HK\$ 100	Accumulation	N/A	0.85%
		III (Hong Kong Dollar Distributing)	No	HK \$100	Distributing	Semi-Annually	0.85%
		III (Hong Kong Dollar Hedged P)	Yes	HK\$ 100	Accumulation	N/A	0.85%
		III (Renminbi)	No	RMB 100	Accumulation	N/A	0.85%
		III (Renminbi Distributing)	No	RMB 100	Distributing	Semi-Annually	0.85%
		III (Renminbi Hedged N)	Yes	RMB 100	Accumulation	N/A	0.85%
		III (Renminbi Hedged P)	Yes	RMB 100	Accumulation	N/A	0.85%
		III (Singapore Dollar)	No	SG \$10	Accumulation	N/A	0.85%
		III (Singapore Dollar Distributing)	No	SG \$10	Distributing	Semi-Annually	0.85%
		III (Singapore Dollar Hedged N)	Yes	SG \$10	Accumulation	N/A	0.85%
		III (Singapore	Yes	SG \$10	Accumulation	N/A	0.85%

Name of Funds	Class of Shares	Hedged Currency Class	Initial Offer Price	Distributing Policy	Distribution Frequency	Investment Management fee per annum
	Dollar Hedged P)					
	IV	No	US \$10	Accumulation	N/A	1.75%
	VI	No	US \$10	Accumulation	N/A	0.75%
	VI (Distributing)	No	US \$10	Distributing	Semi-Annually	0.75%
	VI (Euro)	No	EUR 10	Accumulation	N/A	0.75%
	VI (Euro Distributing)	No	EUR 10	Distributing	Semi-Annually	0.75%
	VI (Sterling)	No	GBP £10	Accumulation	N/A	0.75%
	VI (Sterling Distributing)	No	GBP £10	Distributing	Semi-Annually	0.75%
	VI (CHF)	No	CHF 10	Accumulation	N/A	0.75%
	VI (CHF Distributing)	No	CHF 10	Distributing	Semi-Annually	0.75%

	Class of	Hedged	Initial	Distributing	Distribution	Investment
Name of	Shares	Currency	Offer	Policy	Frequency	Management
Funds		Class	Price	,	, ,	fee per annum
FSSA Greater	I	No		Accumulation	N/A	1.5%
China Growth Fund	I (Distributing)	No	US \$10	Distributing	Semi- Annually	1.5%
	I (Hedged P)	Yes	US \$10	Accumulation	N/A	1.5%
	I (Australian Dollar)	No	AU \$10	Accumulation	N/A	1.5%
	I (Australian Dollar Distributing)	No	AU \$10	Distributing	Semi- Annually	1.5%
	(Australian Dollar Hedged N)	Yes	AU \$10	Accumulation	N/A	1.5%
	(Australian Dollar Hedged P)	Yes	AU \$10	Accumulation	N/A	1.5%
	<u>l</u> (Euro)	No	EUR 10	Accumulation	N/A	1.5%
	<u>I</u> (Euro Distributing)	No	EUR 10	Distributing	Semi- Annually	1.5%
	<u>I</u> (CHF)	No	CHF 10	Accumulation	N/A	1.5%
	L (CHF Distributing)	No	CHF 10	Distributing	Semi- Annually	1.5%
	I (Hong Kong Dollar)	No	HK \$100	Accumulation	N/A	1.5%
	I (Hong Kong Dollar Distributing)	No	HK \$100	Distributing	Semi- Annually	1.5%
	I (Hong Kong Dollar Hedged P)	Yes	HK \$100	Accumulation	N/A	1.5%
	(Renminbi)	No	RMB 100	Accumulation	N/A	1.5%
	l (Renminbi Distributing)	No	RMB 100	Distributing	Semi- Annually	1.5%
	I (Renminbi Hedged N)	Yes	RMB 100	Accumulation	N/A	1.5%
	(Renminbi Hedged P)	Yes	RMB 100	Accumulation	N/A	1.5%
	I (Singapore Dollar)	No	SG \$10	Accumulation	N/A	1.5%
	I (Singapore Dollar Distributing)	No	SG \$10	Distributing	Semi- Annually	1.5%
	I (Singapore Dollar Hedged N)	Yes	SG \$10	Accumulation	N/A	1.5%

	(O:	Yes	SG \$10	Accumulation	N/A	1.5%
	(Singapore					
	Dollar Hedged					
-	P)	No	CDD C10	Accumulation	N/A	1 50/
-	I (Sterling)	No	GBP £10	Accumulation		1.5%
	ا (Sterling	No	GBP £10	Distributing	Semi-	1.5%
	Distributing)				Annually	
-		No	+	Accumulation	N/A	10/
-	III III	No	+	Accumulation	Semi-	1% 1%
		No		Distributing		1%
-	(Distributing)	Yes	US \$10	Accumulation	Annually N/A	1%
		165	03 \$10	Accumulation	IN/A	1 70
-	(Hedged P)	No	AU \$10	Accumulation	N/A	1%
	(Australian	INO	AU \$10	Accumulation	IN/A	1 70
	Dollar)					
-	III	No	AU \$10	Distributing	Semi-	1%
	(Australian	INO	AU \$10	Distributing	Annually	1 70
	Dollar				Allitually	
	Distributing)					
-	III	Yes	AU \$10	Accumulation	N/A	1%
	(Australian	168	AU \$10	Accumulation	IN/A	1 70
	Dollar					
	Hedged N)					
-	III	Yes	AU \$10	Accumulation	N/A	1%
	(Australian	163	A0 \$10	Accumulation	IN/A	1 /0
	Dollar					
	Hedged P)					
-	III	No	CAD \$10	Accumulation	N/A	1%
	(Canadian	NO	CAD \$10	Accumulation	IN/A	1 /0
	Dollar)					
-	III	No	CAD \$10	Distributing	Semi-	1%
	(Canadian	INO	CAD \$10	Distributing	Annually	1 70
	Dollar				Allitually	
	Distributing)					
-	III	Yes	CAD \$10	Accumulation	N/A	1%
	(Canadian	162	CAD \$10	Accumulation	IN/A	1 /0
	Dollar					
	Hedged N)					
F	III	Yes	CAD \$10	Accumulation	N/A	1%
	(Canadian	163	CAD \$10	Accumulation	IN/A	1 /0
	Dollar					
	Hedged P)					
-	III	Yes	CAD \$10	Distributing	Semi-	1%
	(Canadian	169	OAD \$10	Distributing	Annually	1 /0
	Dollar				, anidany	
	Distributing					
	Hedged N)					
-	III	Yes	CAD \$10	Distributing	Semi-	1%
		163	O(10 010	Distributing	Annually	1 /0
	(Canadian			1		
	(Canadian Dollar				Aillidally	
	Dollar				Aillidally	
	Dollar Distributing				Aillidally	
	Dollar Distributing Hedged P)	No	HK\$ 100	Accumulation	-	10/.
_	Dollar Distributing Hedged P) III	No	HK\$ 100	Accumulation	N/A	1%
_	Dollar Distributing Hedged P) III (Hong Kong	No	HK\$ 100	Accumulation	-	1%
-	Dollar Distributing Hedged P) III (Hong Kong Dollar)				N/A	
-	Dollar Distributing Hedged P) III (Hong Kong Dollar)	No No	HK\$ 100	Accumulation Distributing	N/A Semi-	1%
-	Dollar Distributing Hedged P) III (Hong Kong Dollar) III (Hong Kong				N/A	
_	Dollar Distributing Hedged P) III (Hong Kong Dollar) III (Hong Kong Dollar) Obliar				N/A Semi-	
-	Dollar Distributing Hedged P) III (Hong Kong Dollar) III (Hong Kong Oollar Dollar Distributing)	No	HK \$100	Distributing	N/A Semi- Annually	1%
-	Dollar Distributing Hedged P) III (Hong Kong Dollar) III (Hong Kong Oollar Dollar Distributing)				N/A Semi-	
-	Dollar Distributing Hedged P) III (Hong Kong Dollar) III (Hong Kong Dollar Distributing) III (Hong Kong	No	HK \$100	Distributing	N/A Semi- Annually	1%
-	Dollar Distributing Hedged P) III (Hong Kong Dollar) III (Hong Kong Dollar Distributing) III (Hong Kong	No	HK \$100	Distributing	N/A Semi- Annually	1%
-	Dollar Distributing Hedged P) III (Hong Kong Dollar) III (Hong Kong Dollar Distributing) III (Hong Kong	No	HK \$100	Distributing	N/A Semi- Annually	1%

III (Renminbi Distributing)	No	RMB 100	Distributing	Semi- Annually	1%
III (Renminbi Hedged N)	Yes	RMB 100	Accumulation	N/A	1%
III (Renminbi Hedged P)	Yes	RMB 100	Accumulation	N/A	1%
III (Singapore Dollar)	No	SG \$10	Accumulation	N/A	1%
III (Singapore Dollar Distributing)	No	SG \$10	Distributing	Semi- Annually	1%
III (Singapore Dollar Hedged N)	Yes	SG \$10	Accumulation	N/A	1%
III (Singapore Dollar Hedged P)	Yes	SG \$10	Accumulation	N/A	1%
IV	No		Accumulation	N/A	1.50%
VI	No	US \$10	Accumulation	N/A	1%
VI (Distributing)	No	US \$10	Distributing	Semi- Annually	1%
VI (Euro)	No		Accumulation	N/A	1%
VI (Euro Distributing)	No	EUR 10	Distributing	Semi- Annually	1%
VI (Sterling)	No	GBP £10	Accumulation	N/A	1%
VI (Sterling Distributing)	No	GBP £10	Distributing	Semi- Annually	1%
VI (CHF)	No	CHF 10	Accumulation	N/A	1%
VI (CHF Distributing)	No	CHF 10	Distributing	Semi- Annually	1%

FSSA Hong	1 1	No		Accumulation	N/A	1.5%
Kong Growth	i	No	US \$10	Distributing	Semi-	1.5%
Fund	(Distributing)				Annually	
	I	No	AU \$10	Accumulation	N/A	1.5%
	(Australian					
	Dollar)	NIa	A11 (*40	Dietrikustie	Semi-	4.50/
	I (Australian	No	AU \$10	Distributing	Annually	1.5%
	Dollar				Aillidally	
	Distributing)					
	l I	Yes		Accumulation	N/A	1.5%
	(Australian					
	Dollar					
	Hedged N)					1.50
	(Yes	AU \$10	Accumulation	N/A	1.5%
	(Australian Dollar					
	Hedged P)					
	I	No	EUR 10	Accumulation	N/A	1.5%
	(Euro)	110		, toodination	1 4/7	1.070
	ı	No	EUR 10	Distributing	Semi-	1.5%
	(Euro				Annually	
	Distributing)					
	(0115)	No	CHF 10	Accumulation	N/A	1.5%
	(CHF)	No	CHF 10	Distribution	Semi-	1.50/
	(CHF	No	CHF 10	Distributing	Annually	1.5%
	Distributing)				Aillidally	
	l l	No	HK \$100	Accumulation	N/A	1.5%
	(Hong Kong					
	Dollar)					
	1	No	HK \$100	Distributing	Semi-	1.5%
	(Hong Kong				Annually	
	Dollar Distributing)					
	I Distributing)	No	RMB 100	Accumulation	N/A	1.5%
	(Renminbi)	110	Table 100	7 toodination	14//	1.070
	ı	No	RMB 100	Distributing	Semi-	1.5%
	(Renminbi			_	Annually	
	Distributing)					
		Yes	RMB 100	Accumulation	N/A	1.5%
	(Renminbi Hedged N)					
	l leagea iv)	Yes	RMB 100	Accumulation	N/A	1.5%
	(Renminbi	103	TOO TOO	/ toodination	14//	1.070
	Hedged P)					
	I	No	SG \$10	Accumulation	N/A	1.5%
	(Singapore					
	Dollar)	NI.	CO #40	Diotribution -	Comi	1 50/
	I (Singapore	No	SG \$10	Distributing	Semi- Annually	1.5%
	Dollar				Aillidally	
	Distributing)					
	I	Yes	SG \$10	Accumulation	N/A	1.5%
	(Singapore					
	Dollar Hedged					
	N)	V	00.040	Accussive	NI/A	4.50/
	I (Singapore	Yes	SG \$10	Accumulation	N/A	1.5%
	Dollar Hedged		1			
	P)					
	III	No		Accumulation	N/A	1.00%
	III	No	US \$10	Distributing	Semi-	1.00%
	(Distributing)			-	Annually	

III						
III	(A	Australian	lo AU \$10	Accumulation	N/A	1.00%
Distributing III	(A	III N Australian	lo AU \$10	Distributing		1.00%
Dollar		stributing)	es AU \$10	Accumulation	N/A	1.00%
(Australian Dollar Hedged P) III (Hong Kong Dollar) IIII (Hong Kong Dollar) IIII (Hong Kong Dollar) IIII (Hong Kong Dollar) IIII (Renminbi) IIII (Renminbi) IIII (Renminbi) IIII (Renminbi Hedged N) IIII (Singapore Dollar) IIII No SG \$10 SG \$10 SG \$10 Accumulation N/A I.00% III (Singapore Dollar) Distributing III No SG \$10 Distributing Semi-Annually I.00% Accumulation N/A I.00% Accumulation N/A I.00% III (Singapore Dollar) Distributing III No SG \$10 Distributing Semi-Annually I.00% Accumulation N/A I.00% IIII (Singapore Dollar) IIII No SG \$10 Distributing Semi-Annually I.00% Annually IIII No SG \$10 Accumulation N/A I.00%	,	Dollar edged N)				
III	`	Australian Dollar	es AU \$10	Accumulation	N/A	1.00%
(Hong Kong Dollar Distributing) III No RMB 100 Accumulation N/A 1.00% (Renminbi) III No RMB 100 Distributing Semi-Annually III Yes RMB 100 Accumulation N/A 1.00% (Renminbi Distributing) III Yes RMB 100 Accumulation N/A 1.00% (Renminbi Hedged N) III Yes RMB 100 Accumulation N/A 1.00% (Renminbi Hedged P) III No SG \$10 Accumulation N/A 1.00% (Singapore Dollar) III No SG \$10 Distributing Semi-Annually (Singapore Dollar Distributing) III Yes SG \$10 Accumulation N/A 1.00%		III Nong Kong Dollar)				
Renminbi RMB 100 Distributing Semi-Annually 1.00%		ong Kong Dollar	lo HK \$100	Distributing		1.00%
(Renminbi Distributing) III Yes RMB 100 Accumulation N/A 1.00% (Renminbi Hedged N) III Yes RMB 100 Accumulation N/A 1.00% (Renminbi Hedged P) III No SG \$10 Accumulation N/A 1.00% (Singapore Dollar) III No SG \$10 Distributing Semi-Annually (Singapore Dollar Distributing) III Yes SG \$10 Accumulation N/A 1.00%	(F	Renminbi)				
III Yes RMB 100 Accumulation N/A 1.00%		Renminbi	lo RMB 100	0 Distributing		1.00%
(Renminbi Hedged P) III No SG \$10 Accumulation N/A 1.00% (Singapore Dollar) III No SG \$10 Distributing Semi-Annually (Singapore Dollar Distributing) III Yes SG \$10 Accumulation N/A 1.00%	(F	III Y Renminbi edged N)				
(Singapore Dollar) III No SG \$10 Distributing Semi-Annually Annually Distributing) III Yes SG \$10 Accumulation N/A 1.00%		Renminbi edged P)				
(Singapore Dollar Distributing) III Yes SG \$10 Accumulation N/A 1.00%	(8	Singapore				
	,	Singapore Dollar	lo SG \$10	Distributing		1.00%
Dollar Hedged	(S Dol	Singapore lar Hedged	es SG \$10	Accumulation	N/A	1.00%
N) III Yes SG \$10 Accumulation N/A 1.00% (Singapore Dollar Hedged P)		Singapore lar Hedged	es SG \$10	Accumulation	N/A	1.00%
VI No US \$10 Accumulation N/A 1%			lo US \$10	Accumulation	N/A	1%
VI No US \$10 Distributing Semi- 1% Annually	(Di	VI Nistributing)	lo US \$10	Distributing	Semi- Annually	
VI No EUR 10 Accumulation N/A 1% (Euro)		VI N (Euro)			N/A	
VI No EUR 10 Distributing Semi- 1% (Euro Distributing)	Di	(Euro	lo EUR 10	Distributing		1%
VI (Sterling) No GBP £10 Accumulation N/A 1%			lo GBP £10) Accumulation	N/A	1%
VI (Sterling No GBP £10 Distributing Semi- Distributing) Annually	VI	(Sterling N	lo GBP £10	Distributing	Semi-	1%
VI (CHF) No CHF 10 Accumulation N/A 1%	\	/I (CHF) N			N/A	
VI (CHF No CHF 10 Distributing Semi- Distributing) 1%			lo CHF 10	Distributing		1%

Name Funds	of	Class of Shares	Hedged Currency Class	Initial Offer Price	Distributing Policy	Distribution Frequency	Investment Management fee per annum
FSSA Inc	lian	1	No		Accumulation	N/A	1.75%
Subcontine		I (Distributing)	No		Distributing	Semi-Annually	1.75%
Fund		I (Australian Dollar)	No	AU \$10	Accumulation	N/A	1.75%
		I (Australian Dollar Distributing)	No	AU \$10	Distributing	Semi-Annually	1.75%
		I (Australian Dollar Hedged N)	Yes	AU \$10	Accumulation	N/A	1.75%
		I (Euro)	No	EUR 10	Accumulation	N/A	1.75%
		I (Euro Distributing)	No	EUR 10	Distributing	Semi-Annually	1.75%
		I (CHF)	No	CHF 10	Accumulation	N/A	1.75%
		I (CHF Distributing)	No	CHF 10	Distributing	Semi-Annually	1.75%
		I (Hong Kong Dollar)	No	HK \$100	Accumulation	N/A	1.75%
		I (Hong Kong Dollar Distributing)	No	HK \$100	Distributing	Semi-Annually	1.75%
		I (Renminbi)	No	RMB 100	Accumulation	N/A	1.75%
		I (Renminbi Distributing)	No	RMB 100	Distributing	Semi-Annually	1.75%
		I (Renminbi Hedged N)	Yes	RMB 100	Accumulation	N/A	1.75%
		I (Singapore Dollar)	No	SG \$10	Accumulation	N/A	1.75%
		l (Singapore Dollar Distributing)	No	SG \$10	Distributing	Semi-Annually	1.75%
		I (Singapore Dollar Hedged N)	Yes	SG \$10	Accumulation	N/A	1.75%
		II	No		Accumulation	N/A	1.5%
		III	No		Accumulation	N/A	1%
		III (Distributing)	No	US \$10	Distributing	Semi-Annually	1%
		III (Australian Dollar)	No	AU \$10	Accumulation	N/A	1.00%
		III (Australian Dollar Distributing)	No	AU \$10	Distributing	Semi-Annually	1.00%
		III (Australian	Yes	AU \$10	Accumulation	N/A	1.00%

Name Funds	of	Class of Shares	Hedged Currency Class	Initial Offer Price	Distributing Policy	Distribution Frequency	Investment Management fee per annum
		Dollar					
		Hedged N) III (Canadian Dollar)	No	CAD \$10	Accumulation	N/A	1.00%
		III (Canadian Dollar Distributing)	No	CAD \$10	Distributing	Semi-Annually	1.00%
		III (Canadian Dollar Hedged N)	Yes	CAD \$10	Accumulation	N/A	1.00%
		III (Canadian Dollar Hedged P)	Yes	CAD \$10	Accumulation	N/A	1%
		III (Canadian Dollar Distributing Hedged N)	Yes	CAD \$10	Distributing	Semi-Annually	1%
		III (Canadian Dollar Distributing Hedged P)	Yes	CAD \$10	Distributing	Semi-Annually	1%
		III (Hong Kong Dollar)	No	HK\$ 100	Accumulation	N/A	1.00%
		III (Hong Kong Dollar Distributing)	No	HK \$100	Distributing	Semi-Annually	1.00%
		III (Renminbi)	No	RMB 100	Accumulation	N/A	1.00%
		III (Renminbi Distributing)	No	RMB 100	Distributing	Semi-Annually	1.00%
		III (Renminbi Hedged N)	Yes	RMB 100	Accumulation	N/A	1.00%
		III (Singapore Dollar)	No	SG \$10	Accumulation	N/A	1.00%
		III (Singapore Dollar Distributing)	No	SG \$10	Distributing	Semi-Annually	1.00%
		III (Singapore Dollar Hedged N)	Yes	SG \$10	Accumulation	N/A	1.00%
		VI	No	US \$10	Accumulation	N/A	1%
		VI (Distributing)	No	US \$10	Distributing	Semi-Annually	1%
		VI (Euro)	No		Accumulation	N/A	1%
		VI (Euro Distributing)	No	EUR 10	Distributing	Semi-Annually	1%

Name Funds	of	Class of Shares	Hedged Currency Class	Initial Offer Price	Distributing Policy	Distribution Frequency	Investment Management fee per annum
		VI (Sterling)	No	GBP £10	Accumulation	N/A	1%
		VI (Sterling Distributing)	No	GBP £10	Distributing	Semi-Annually	1%
		VI (CHF)	No	CHF 10	Accumulation	N/A	1%
		VI (CHF Distributing)	No	CHF 10	Distributing	Semi-Annually	1%

Name of Funds	Class of Shares	Hedged Currency Class	Initial Offer Price	Distributing Policy	Distribution Frequency	Investment Management fee per annum
FSSA Japan	I	No		Accumulation	N/A	1.55%
Equity Fund	l (Distributing)	No	US \$10	Distributing	Semi-Annually	1.55%
	I (Hedged P)	Yes		Accumulation	N/A	1.55%
	l (Australian Dollar)	No	AU \$10	Accumulation	N/A	1.55%
	I (Australian Dollar Distributing)	No	AU \$10	Distributing	Semi-Annually	1.55%
	(Australian Dollar Hedged N)	Yes	AU \$10	Accumulation	N/A	1.55%
	I (Australian Dollar Hedged P)	Yes	AU \$10	Accumulation	N/A	1.55%
	(Euro)	No	EUR 10	Accumulation	N/A	1.55%
	l (Euro Distributing)	No	EUR 10	Distributing	Semi-Annually	1.55%
	I (CHF)	No	CHF 10	Accumulation	N/A	1.55%
	I (CHF Distributing)	No	CHF 10	Distributing	Semi-Annually	1.55%
	I (Hong Kong Dollar)	No	HK \$100	Accumulation	N/A	1.55%
	I (Hong Kong Dollar Distributing)	No	HK \$100	Distributing	Semi-Annually	1.55%
	I (Hong Kong Dollar Hedged P)	Yes	HK \$100	Accumulation	N/A	1.55%
	(Renminbi)	No	RMB 100	Accumulation	N/A	1.55%
	I (Renminbi Distributing)	No	RMB 100	Distributing	Semi-Annually	1.55%
	I (Renminbi Hedged N)	Yes	RMB 100	Accumulation	N/A	1.55%
	I (Renminbi Hedged P)	Yes	RMB 100	Accumulation	N/A	1.55%
	I (Singapore Dollar)	No	SG \$10	Accumulation	N/A	1.55%
	I (Singapore Dollar Distributing)	No	SG \$10	Distributing	Semi-Annually	1.55%
	I (Singapore Dollar Hedged N)	Yes	SG \$10	Accumulation	N/A	1.55%

Name of Funds	Class of Shares	Hedged Currency Class	Initial Offer Price	Distributing Policy	Distribution Frequency	Investment Management fee per annum
	I (Singapore Dollar Hedged P)	Yes	SG \$10	Accumulation	N/A	1.55%
	I (CHF)	No	CHF 10	Accumulation	N/A	1.55%
	I (CHF Hedged P)	Yes	CHF 10	Accumulation	N/A	1.55%
	I (Euro)	No	EUR 10	Accumulation	N/A	1.55%
	I (Euro Hedged P)	Yes	EUR 10	Accumulation	N/A	1.55%
	I (Sterling)	No	GBP £10	Accumulation	N/A	1.55%
	I (Sterling Distributing)	No	GBP £10	Distributing	Semi-Annually	1.55%
	I (Sterling Hedged P)	Yes	GBP £10	Accumulation	N/A	1.55%
	Class I (Sterling Hedged P Distributing)	Yes	GBP £10	Distributing	Semi-Annually	1.55%
	I (Yen)	No	JPY 1,000	Accumulation	N/A	1.55%
	I (Yen Distributing)	No	JPY 1,000	Distributing	Semi-Annually	1.55%
	III	No		Accumulation	N/A	0.80%
	III (Distributing)	No	US \$10	Distributing	Semi-Annually	0.80%
	III (Hedged P)	Yes	US \$10	Accumulation	N/A	0.80%
	III (Australian Dollar)	No	AU \$10	Accumulation	N/A	0.80%
	III (Australian Dollar Distributing)	No	AU \$10	Distributing	Semi-Annually	0.80%
	III (Australian Dollar Hedged N)	Yes	AU \$10	Accumulation	N/A	0.80%
	III (Australian Dollar Hedged P)	Yes	AU \$10	Accumulation	N/A	0.80%
	III (Hong Kong Dollar)	No	HK\$ 100	Accumulation	N/A	0.80%
	III (Hong Kong Dollar Distributing)	No	HK\$ 100	Distributing	Semi-Annually	0.80%
	III (Hong Kong Dollar Hedged P)	No	HK\$ 100	Accumulation	N/A	0.80%
	III (Renminbi)	No	RMB 100	Accumulation	N/A	0.80%
	III (Renminbi Distributing)	No	RMB 100	Distributing	Semi-Annually	0.80%

Name of Funds	Class of Shares	Hedged Currency Class	Initial Offer Price	Distributing Policy	Distribution Frequency	Investment Management fee per annum
	III (Renminbi Hedged N)	Yes	RMB 100	Accumulation	N/A	0.80%
	III (Renminbi Hedged P)	Yes	RMB 100	Accumulation	N/A	0.80%
	III (Singapore Dollar)	No	SG \$10	Accumulation	N/A	0.80%
	III (Singapore Dollar Distributing)	No	SG \$10	Distributing	Semi-Annually	0.80%
	III (Singapore Dollar Hedged N)	Yes	SG \$10	Accumulation	N/A	0.80%
	III (Singapore Dollar Hedged P)	Yes	SG \$10	Accumulation	N/A	0.80%
	III (Yen)	No		Accumulation	N/A	0.80%
	VI	No	US \$10	Accumulation	N/A	0.80%
	VI (Distributing)	No	US \$10	Distributing	Semi-Annually	0.80%
	VI (Hedged P)	Yes	US \$10	Accumulation	N/A	0.80%
	VI (Hedged P Distributing)	Yes	US \$10	Distributing	Semi-Annually	0.80%
	VI (Euro)	No		Accumulation	N/A	0.80%
	VI (Euro Distributing)	No	EUR 10	Distributing	Semi-Annually	0.80%
	VI (Euro Hedged P)	Yes		Accumulation	N/A	0.80%
	VI (Euro Hedged P Distributing)	Yes	EUR 10	Distributing	Semi-Annually	0.80%
	VI (CHF)	No	CHF 10	Accumulation	N/A	0.80%
	VI (CHF Distributing)	No	CHF 10	Distributing	Semi-Annually	0.80%
	VI (CHF Hedged P)	Yes	CHF 10	Accumulation	N/A	0.80%
	VI (CHF Hedged P Distributing)	Yes	CHF 10	Distributing	Semi-Annually	0.80%
	VI (Sterling)	No	GBP £10	Accumulation	N/A	0.80%
	VI (Sterling Distributing)	No	GBP £10	Distributing	Semi-Annually	0.80%
	VI (Sterling Hedged P)	Yes	GBP £10	Accumulation	N/A	0.80%
	VI (Sterling Hedged P Distributing)	Yes	GBP £10	Distributing	Semi-Annually	0.80%

Name of Funds	Class of Shares	Hedged Currency Class	Initial Offer Price	Distributing Policy	Distribution Frequency	Investment Management fee per annum
FSSA ASEAN	I	No		Accumulation	N/A	1.5%
All Cap Fund	(Distributing)	No	US \$10	Distributing	Semi-Annually	1.5%
	I (Hedged P)	Yes	US \$10	Accumulation	N/A	1.5%
	I (Australian Dollar)	No	AU \$10	Accumulation	N/A	1.5%
	I (Australian Dollar Distributing)	No	AU \$10	Distributing	Semi-Annually	1.5%
	I (Australian Dollar Hedged N)	Yes	AU \$10	Accumulation	N/A	1.5%
	I (Australian Dollar Hedged P)	Yes	AU \$10	Accumulation	N/A	1.5%
	I (Euro)	No	EUR 10	Accumulation	N/A	1.5%
	l (Euro Distributing)	No	EUR 10	Distributing	Semi-Annually	1.5%
	I (CHF)	No	CHF 10	Accumulation	N/A	1.5%
	I (CHF Distributing)	No	CHF 10	Distributing	Semi-Annually	1.5%
	I (Hong Kong Dollar)	No	HK \$100	Accumulation	N/A	1.5%
	I (Hong Kong Dollar Distributing)	No	HK \$100	Distributing	Semi-Annually	1.5%
	I (Hong Kong Dollar Hedged P)	Yes	HK \$100	Accumulation	N/A	1.5%
	l (Renminbi)	No	RMB 100	Accumulation	N/A	1.5%
	l (Renminbi Distributing)	No	RMB 100	Distributing	Semi-Annually	1.5%
	I (Renminbi Hedged N)	Yes	RMB 100	Accumulation	N/A	1.5%
	(Renminbi Hedged P)	Yes	RMB 100	Accumulation	N/A	1.5%
	I (Singapore Dollar)	No	SG \$10	Accumulation	N/A	1.5%
	l (Singapore Dollar Distributing)	No	SG \$10	Distributing	Semi-Annually	1.5%
		Yes	SG \$10	Accumulation	N/A	1.5%

Name of Funds	Class of Shares	Hedged Currency Class	Initial Offer Price	Distributing Policy	Distribution Frequency	Investment Management fee per annum
	(Singapore Dollar Hedged N)					
	(Singapore Dollar Hedged P)	Yes	SG \$10	Accumulation	N/A	1.5%
	III	No	US \$10	Accumulation	N/A	1%
	III (Distributing)	No	US \$10	Distributing	Semi-Annually	1%
	III (Hedged P)	Yes	US \$10	Accumulation	N/A	1%
	III (Australian Dollar)	No	AU \$10	Accumulation	N/A	1%
	III (Australian Dollar Distributing)	No	AU \$10	Distributing	Semi-Annually	1%
	III (Australian Dollar Hedged N)	Yes	AU \$10	Accumulation	N/A	1%
	III (Australian Dollar Hedged P)	Yes	AU \$10	Accumulation	N/A	1%
	III (Hong Kong Dollar)	No	HK\$ 100	Accumulation	N/A	1%
	III (Hong Kong Dollar Distributing)	No	HK\$ 100	Distributing	Semi-Annually	1%
	III (Hong Kong Dollar Hedged P)	Yes	HK\$ 100	Accumulation	N/A	1%
	IIÍ (Renminbi)	No	RMB 100	Accumulation	N/A	1%
	III (Renminbi Distributing)	No	RMB 100	Distributing	Semi-Annually	1%
	III (Renminbi Hedged N)	Yes	100	Accumulation	N/A	1%
	III (Renminbi Hedged P)	Yes	100	Accumulation	N/A	1%
	III (Singapore Dollar)	No	SG \$10	Accumulation	N/A	1%
	III (Singapore Dollar Distributing)	No	SG \$10	Distributing	Semi-Annually	1%
	III (Singapore Dollar Hedged N)	Yes	SG \$10	Accumulation	N/A	1%
	IIÍ	Yes	SG \$10	Accumulation	N/A	1%

Name of Funds	Class of Shares	Hedged Currency Class	Initial Offer Price	Distributing Policy	Distribution Frequency	Investment Management fee per annum
	(Singapore Dollar Hedged P)					
	VI	No	US \$10	Accumulation	N/A	1%
	VI (Distributing)	No	US \$10	Distributing	Semi-Annually	1%
	VI (Euro)	No	EUR 10	Accumulation	N/A	1%
	VI (Euro Distributing)	No	EUR 10	Distributing	Semi-Annually	1%
	VI (Sterling)	No	GBP £10	Accumulation	N/A	1%
	VI (Sterling Distributing)	No	GBP £10	Distributing	Semi-Annually	1%
	VI (CHF)	No	CHF 10	Accumulation	N/A	1%
	VI (CHF Distributing)	No	CHF 10	Distributing	Semi-Annually	1%

Name Funds	of	Class of Shares	Hedged Currency Class	Initial Offer Price	Distributing Policy	Distribution Frequency	Investment Management fee per annum
First	Sentier	I	No	US \$10	Accumulation	N/A	1.5%
Respor	nsible	I (Distributing)	No	US \$10	Distributing	Semi-Annually	1.5%
Listed		I (Hedged P)	Yes	US \$10	Accumulation	N/A	1.5%
Infrastr Fund	ructure	I (Hedged P Distributing)	Yes	US \$10	Distributing	Semi-Annually	1.5%
		(Australian Dollar)	No	AU \$10	Accumulation	N/A	1.5%
		I (Australian Dollar Distributing)	No	AU \$10	Distributing	Semi-Annually	1.5%
		I (Australian Dollar Hedged N)	Yes	AU \$10	Accumulation	N/A	1.5%
		(Australian Dollar Hedged P)	Yes	AU \$10	Accumulation	N/A	1.5%
		I (Australian Dollar Hedged N Distributing)	Yes	AU \$10	Distributing	Semi-Annually	1.5%
		I (Australian Dollar Hedged P Distributing)	Yes	AU \$10	Distributing	Semi-Annually	1.5%
		I (Hong Kong Dollar)	No	HK \$100	Accumulation	N/A	1.5%
		l (Hong Kong Dollar Distributing)	No	HK \$100	Distributing	Semi-Annually	1.5%
		I (Hong Kong Dollar Hedged P)	Yes	HK \$100	Accumulation	N/A	1.5%
		I (Renminbi)	No	RMB 100	Accumulation	N/A	1.5%
		I (Renminbi Distributing)	No	RMB 100	Distributing	Semi-Annually	1.5%
		I (Renminbi Hedged N)	Yes	RMB 100	Accumulation	N/A	1.5%
		I (Renminbi Hedged P)	Yes	RMB 100	Accumulation	N/A	1.5%
		I (Renminbi Hedged N Distributing)	Yes	RMB 100	Distributing	Semi-Annually	1.5%
	I (Renminbi Hedged P Distributing)	Yes	RMB 100	Distributing	Semi-Annually	1.5%	
		<u> </u>	No	SG \$10	Accumulation	N/A	1.5%

Name Funds	of	Class of Shares	Hedged Currency Class	Initial Offer Price	Distributing Policy	Distribution Frequency	Investment Management fee per annum
		(Singapore Dollar)					
		I (Singapore Dollar Distributing)	No	SG \$10	Distributing	Semi-Annually	1.5%
		(Singapore Dollar Hedged N)	Yes	SG \$10	Accumulation	N/A	1.5%
		l (Singapore Dollar Hedged P)	Yes	SG \$10	Accumulation	N/A	1.5%
		I (Singapore Dollar Hedged N Distributing)	Yes	SG \$10	Distributing	Semi-Annually	1.5%
		I (Singapore Dollar Hedged P Distributing)	Yes	SG \$10	Distributing	Semi-Annually	1.5%
		I (Hong Kong Dollar)	No	HK \$100	Accumulation	N/A	1.5%
		I (Euro)	No	EUR 10	Accumulation	N/A	1.5%
		I (Euro Distributing)	No	EUR 10	Distributing	Semi-Annually	1.5%
		I (Euro Hedged P)	Yes	EUR 10	Accumulation	N/A	1.5%
		I (Euro Hedged P Distributing)	Yes	EUR 10	Distributing	Semi-Annually	1.5%
		I (SEK)	No	SEK 10	Accumulation	N/A	1.5%
		I (SEK Distributing)	No	SEK 10	Distributing	Semi-Annually	1.5%
		I (SEK Hedged P)	Yes	SEK 10	Accumulation	N/A	1.5%
		I (SEK Hedged P Distributing)	Yes	SEK 10	Distributing	Semi-Annually	1.5%
		I (CHF)	No	CHF 10	Accumulation	N/A	1.5%
		I (CHF Distributing)	No	CHF 10	Distributing	Semi-Annually	1.5%
		I (CHF Hedged P)	Yes	CHF 10	Accumulation	N/A	1.5%
		I (CHF Hedged P Distributing)	Yes	CHF 10	Distributing	Semi-Annually	1.5%
		III	No	US \$10	Accumulation	N/A	0.75%
		III (Distributing)	No	US \$10	Distributing	Semi-Annually	0.75%
		III (Hedged P)	Yes	US \$10	Accumulation	N/A	0.75%
		III (Hedged P Distributing)	Yes	US \$10	Distributing	Semi-Annually	0.75%
		III (Australian Dollar)	Yes	AU \$10	Accumulation	N/A	0.75%

Name Funds	of	Class of Shares	Hedged Currency Class	Initial Offer Price	Distributing Policy	Distribution Frequency	Investment Management fee per annum
		III (Australian Dollar Distributing)	No	AU \$10	Distributing	Semi-Annually	0.75%
		III (Australian Dollar Hedged N)	Yes	AU \$10	Accumulation	N/A	0.75%
		III (Australian Dollar Hedged P)	Yes	AU \$10	Accumulation	N/A	0.75%
		III (Australian Dollar Hedged N Distributing)	Yes	AU \$10	Distributing	Semi-Annually	0.75%
		III (Australian Dollar Hedged P Distributing)	Yes	AU \$10	Distributing	Semi-Annually	0.75%
		III (Hong Kong Dollar)	No	HK\$ 100	Accumulation	N/A	0.75%
		III (Hong Kong Dollar Distributing)	No	HK\$ 100	Distributing	Semi-Annually	0.75%
		III (Hong Kong Dollar Hedged N)	Yes	HK\$ 100	Accumulation	N/A	0.75%
		III (Hong Kong Dollar Hedged P)	Yes	HK\$ 100	Accumulation	N/A	0.75%
		III (Hong Kong Dollar Hedged N Distributing)	Yes	HK\$ 100	Distributing	Semi-Annually	0.75%
		III (Hong Kong Dollar Hedged P Distributing)	Yes	HK\$ 100	Distributing	Semi-Annually	0.75%
		III (JPY)	No	JPY 1,000	Accumulation	N/A	0.75%
		III (JPY Distributing)	No	JPY 1,000	Distributing	Semi-Annually	0.75%
		III (JPY Hedged N)	Yes	JPY 1,000	Accumulation	N/A	0.75%
		III (JPY Hedged P)	Yes	JPY 1,000	Accumulation	N/A	0.75%
		III (JPY Hedged N Distributing)	Yes	JPY 1,000	Distributing	Semi-Annually	0.75%
		III (JPY Hedged P Distributing)	Yes	JPY 1,000	Distributing	Semi-Annually	0.75%

Name of Funds	Class of Shares	Hedged Currency Class	Initial Offer Price	Distributing Policy	Distribution Frequency	Investment Management fee per annum
	III (Renminbi)	No	RMB 100	Accumulation	N/A	0.75%
	III (Renminbi Distributing)	No	RMB 100	Distributing	Semi-Annually	0.75%
	III (Renminbi Hedged N)	Yes	RMB 100	Accumulation	N/A	0.75%
	III (Renminbi Hedged P)	Yes	RMB 100	Accumulation	N/A	0.75%
	III (Renminbi Hedged N Distributing)	Yes	RMB 100	Distributing	Semi-Annually	0.75%
	III (Renminbi Hedged P Distributing)	Yes	RMB 100	Distributing	Semi-Annually	0.75%
	III (Singapore Dollar)	No	SG \$10	Accumulation	N/A	0.75%
	III (Singapore Dollar Distributing)	No	SG \$10	Distributing	Semi-Annually	0.75%
	III (Singapore Dollar Hedged N)	Yes	SG \$10	Accumulation	N/A	0.75%
	III (Singapore Dollar Hedged P)	Yes	SG \$10	Accumulation	N/A	0.75%
	III (Singapore Dollar Hedged N Distributing)	Yes	SG \$10	Distributing	Semi-Annually	0.75%
	III (Singapore Dollar Hedged P Distributing)	Yes	SG \$10	Distributing	Semi-Annually	0.75%
	VI VI	No		Accumulation	N/A	0.75%
	(Distributing)	No	US \$10	Distributing	Semi-Annually	0.75%
	VI (Hedged P) VI (Hedged P Distributing)	Yes Yes	US \$10 US \$10	Accumulation Distributing	N/A Semi-Annually	0.75% 0.75%
	VI (Sterling)	No	GBP £10	Accumulation	N/A	0.75%
	VI (Sterling Distributing)	No	GBP £10	Distributing	Semi-Annually	0.75%
	VI (Sterling Hedged P)	Yes	GBP £10	Accumulation	N/A	0.75%
	VI (Sterling Hedged P Distributing)	Yes	GBP £10	Distributing	Semi-Annually	0.75%
	VI (Euro)	No		Accumulation	N/A	0.75%
	VI (Euro Distributing)	No	EUR 10	Distributing	Semi-Annually	0.75%

Name Funds	of	Class of Shares	Hedged Currency Class	Initial Offer Price	Distributing Policy	Distribution Frequency	Investment Management fee per annum
		VI (Euro Hedged P)	Yes	EUR 10	Accumulation	N/A	0.75%
		VI (Euro Hedged P Distributing)	Yes	EUR 10	Distributing	Semi-Annually	0.75%
		VI (SEK)	No	SEK 10	Accumulation	N/A	0.75%
		VI (SEK Distributing)	No	SEK 10	Distributing	Semi-Annually	0.75%
		VI (SEK Hedged P)	Yes	SEK 10	Accumulation	N/A	0.75%
		VI (SEK Hedged P Distributing)	Yes	SEK 10	Distributing	Semi-Annually	0.75%
		VI (Yen)	No	JPY 1,000	Accumulation	N/A	0.75%
		VI (Yen Hedged N)	Yes	JPY 1,000	Accumulation	N/A	0.75%
		VI (Yen Hedged P)	Yes	JPY 1,000	Accumulation	N/A	0.75%
		VI (CHF)	No	CHF 10	Accumulation	N/A	0.75%
		VI (CHF Distributing)	No	CHF 10	Distributing	Semi-Annually	0.75%
		VI (CHF Hedged P)	Yes	CHF 10	Accumulation	N/A	0.75%
		VI (CHF Hedged P Distributing)	Yes	CHF 10	Distributing	Semi-Annually	0.75%
		E	No		Accumulation	N/A	0.45%
		E (Distributing)	No		Distributing	Semi-Annually	0.45%
		E (Hedged P)	Yes	US \$10	Accumulation	N/A	0.45%
		E (Hedged P Distributing)	Yes	US \$10	Distributing	Semi-Annually	0.45%
		E (Sterling)	No	GBP £10	Accumulation	N/A	0.45%
		E (Sterling Distributing)	No	GBP £10	Distributing	Semi-Annually	0.45%
		E (Sterling Hedged P Distributing)	Yes	GBP £10	Distributing	Semi-Annually	0.45%
		E (Sterling Hedged P)	Yes	GBP £10	Accumulation	N/A	0.45%
		E (Euro)	No		Accumulation	N/A	0.45%
		E (Euro Distributing)	No	EUR 10	Distributing	Semi-Annually	0.45%
		E (Euro Hedged P)	Yes	EUR 10	Accumulation	N/A	0.45%
		E (Euro Hedged P Distributing)	Yes	EUR 10	Distributing	Semi-Annually	0.45%
		E (CHF)	No	CHF 10	Accumulation	N/A	0.45%
		E (CHF Distributing)	No	CHF 10	Distributing	Semi-Annually	0.45%
		E (CHF Hedged P)	Yes	CHF 10	Accumulation	N/A	0.45%

Name Funds	of	Class of Shares	Hedged Currency Class	Initial Offer Price	Distributing Policy	Distribution Frequency	Investment Management fee per annum
		E (CHF Hedged P Distributing)	Yes	CHF 10	Distributing	Semi-Annually	0.45%
		E (Australian Dollar)	Yes	AU \$10	Accumulation	N/A	0.45%
		E (Australian Dollar Distributing)	No	AU \$10	Distributing	Semi-Annually	0.45%
		E (Australian Dollar Hedged N)	Yes	AU \$10	Accumulation	N/A	0.45%
		E (Australian Dollar Hedged P)	Yes	AU \$10	Accumulation	N/A	0.45%
		E (Australian Dollar Hedged N Distributing)	Yes	AU \$10	Distributing	Semi-Annually	0.45%
		E (Australian Dollar Hedged P Distributing)	Yes	AU \$10	Distributing	Semi-Annually	0.45%
		E (Hong Kong Dollar)	No	HK\$ 100	Accumulation	N/A	0.45%
		E (Hong Kong Dollar Distributing)	No	HK\$ 100	Distributing	Semi-Annually	0.45%
		E (Hong Kong Dollar Hedged N)	Yes	HK\$ 100	Accumulation	N/A	0.45%
		E (Hong Kong Dollar Hedged P)	Yes	HK\$ 100	Accumulation	N/A	0.45%
		E (Hong Kong Dollar Hedged P Distributing)	Yes	HK\$ 100	Distributing	Semi-Annually	0.45%
		E (Renminbi)	No	RMB 100	Accumulation	N/A	0.45%
		E (Renminbi Distributing)	No	RMB 100	Distributing	Semi-Annually	0.45%
		E (Renminbi Hedged N)	Yes	RMB 100	Accumulation	N/A	0.45%
		E (Renminbi Hedged P)	Yes	RMB 100	Accumulation	N/A	0.45%
		E (Renminbi Hedged N Distributing)	Yes	RMB 100	Distributing	Semi-Annually	0.45%

Name Funds	of	Class of Shares	Hedged Currency Class	Initial Offer Price	Distributing Policy	Distribution Frequency	Investment Management fee per annum
		E (Renminbi Hedged P Distributing)	Yes	RMB 100	Distributing	Semi-Annually	0.45%
		E (Singapore Dollar)	No	SG \$10	Accumulation	N/A	0.45%
		E (Singapore Dollar Distributing)	No	SG \$10	Distributing	Semi-Annually	0.45%
		E (Singapore Dollar Hedged N)	Yes	SG \$10	Accumulation	N/A	0.45%
		E (Singapore Dollar Hedged P)	Yes	SG \$10	Accumulation	N/A	0.45%
		E (Singapore Dollar Hedged N Distributing)	Yes	SG \$10	Distributing	Semi-Annually	0.45%
		E (Singapore Dollar Hedged P Distributing)	Yes	SG \$10	Distributing	Semi-Annually	0.45%

Name of Funds	Class of Shares	Hedged Currency Class	Initial Offer Price	Distributing Policy	Distribution Frequency	Investment Management fee per annum
First Sentier	I	No	US \$10	Accumulation	N/A	1%
Asia Strategic Bond Fund	I (Monthly Distributing)	No		Distributing	Monthly	1%
	I (Distributing)	No	US \$10	Distributing	Quarterly	1%
	I (Distributing)	No		Distributing	Semi-Annually	1%
	I (Australian Dollar)	No	AU \$10	Accumulation	N/A	1%
	I (Australian Dollar Distributing)	No	AU \$10	Distributing	Monthly	1%
	I (Australian Dollar Distributing)	No	AU \$10	Distributing	Quarterly	1%
	I (Australian Dollar Distributing)	No	AU \$10	Distributing	Semi-Annually	1%
	I (Australian Dollar Hedged N)	Yes	AU \$10	Accumulation	N/A	1%
	I (Australian Dollar Hedged P)	Yes	AU \$10	Accumulation	N/A	1%
	I (Australian Dollar Hedged N Distributing)	Yes	AU \$10	Distributing	Monthly	1%
	I (Australian Dollar Hedged P Distributing)	Yes	AU \$10	Distributing	Monthly	1%
	I (Australian Dollar Hedged N Distributing)	Yes	AU \$10	Distributing	Semi-Annually	1%
	I (Australian Dollar Hedged P Distributing)	Yes	AU \$10	Distributing	Semi-Annually	1%
	I (Hong Kong Dollar Monthly Distributing)	No	HK \$100	Distributing	Monthly	1%
	I (Hong Kong Dollar)	No	HK \$100	Accumulation	N/A	1%
	I (Hong Kong Dollar Distributing)	No	HK \$100	Distributing	Quarterly	1%
	I (Hong Kong Dollar Distributing)	No	HK \$100	Distributing	Semi-Annually	1%
	I (Renminbi)	No	RMB 100	Accumulation	N/A	1%

Name Funds	of	Class of Shares	Hedged Currency Class	Initial Offer Price	Distributing Policy	Distribution Frequency	Investment Management fee per annum
		I (Renminbi Distributing)	No	RMB 100	Distributing	Monthly	1%
		I (Renminbi Distributing)	No	RMB 100	Distributing	Quarterly	1%
		I (Renminbi Distributing)	No	RMB 100	Distributing	Semi-Annually	1%
		I (Renminbi Hedged N)	Yes	RMB 100	Accumulation	N/A	1%
		I (Renminbi Hedged P)	Yes	RMB 100	Accumulation	N/A	1%
		I (Renminbi Hedged N Distributing)	Yes	RMB 100	Distributing	Monthly	1%
		I (Renminbi Hedged N Distributing)	Yes	RMB 100	Distributing	Semi-Annually	1%
		I (Renminbi Hedged P Distributing)	Yes	RMB 100	Distributing	Monthly	1%
		I (Renminbi Hedged P Distributing)	Yes	RMB 100	Distributing	Semi-Annually	1%
		I (Singapore Dollar)	No	SG \$10	Accumulation	N/A	1%
		I (Singapore Dollar Distributing)	No	SG \$10	Distributing	Monthly	1%
		I (Singapore Dollar Distributing)	No	SG \$10	Distributing	Quarterly	1%
		I (Singapore Dollar Distributing)	Yes	SG \$10	Distributing	Semi-Annually	1%
		I (Singapore Dollar Hedged N)	Yes	SG \$10	Accumulation	N/A	1%
		l (Singapore Dollar Hedged P)	Yes	SG \$10	Accumulation	N/A	1%
		(Singapore Dollar Hedged N Distributing)	Yes	SG \$10	Distributing	Monthly	1%
		I .	Yes	SG \$10	Distributing	Semi-Annually	1%

Name Funds	of	Class of Shares	Hedged Currency Class	Initial Offer Price	Distributing Policy	Distribution Frequency	Investment Management fee per annum
		(Singapore Dollar Hedged N Distributing)					
		I (Singapore Dollar Hedged P Distributing)	Yes	SG \$10	Distributing	Monthly	1%
		I (Singapore Dollar Hedged P Distributing)	Yes	SG \$10	Distributing	Semi-Annually	1%
		I (Sterling Accumulation)	No	GBP £10	Accumulation	N/A	1%
		I (Sterling Distributing)	No	GBP £10	Distributing	Quarterly	1%
		I (CHF Hedged N)	Yes	CHF 10	Accumulation	N/A	1%
		I (CHF Hedged N Distributing)	Yes	CHF 10	Distributing	Semi-Annually	1%
		I (Euro Hedged N)	Yes	EUR 10	Accumulation	N/A	1%
		I (Euro Hedged N Distributing)	Yes	EUR 10	Distributing	Semi-Annually	1%
		III	No		Accumulation	N/A	0.3%
		III (Distributing)	No	US \$10	Distributing	Monthly	0.3%
		III (Distributing)	No	US \$10	Distributing	Quarterly	0.3%
		III (Distributing)	No	US \$10	Distributing	Semi-Annually	0.3%
		III (Australian Dollar)	No	AU \$10	Accumulation	N/A	0.3%
		III (Australian Dollar Distributing)	No	AU \$10	Distributing	Monthly	0.3%
		III (Australian Dollar Distributing)	No	AU \$10	Distributing	Quarterly	0.3%
		III (Australian Dollar Distributing)	No	AU \$10	Distributing	Semi-Annually	0.3%
		III (Australian Dollar Hedged N)	Yes	AU \$10	Accumulation	N/A	0.3%
		III (Australian Dollar Hedged P)	Yes	AU \$10	Accumulation	N/A	0.3%
		III (Australian Dollar Hedged N Distributing)	Yes	AU \$10	Distributing	Monthly	0.3%
		III	Yes	AU \$10	Distributing	Monthly	0.3%

Name Funds	of	Class of Shares	Hedged Currency Class	Initial Offer Price	Distributing Policy	Distribution Frequency	Investment Management fee per annum
		(Australian Dollar Hedged P Distributing)					
		III (Australian Dollar Hedged N Distributing)	Yes	AU \$10	Distributing	Semi-Annually	0.3%
		III (Australian Dollar Hedged P Distributing)	Yes	AU \$10	Distributing	Semi-Annually	0.3%
		III (Hong Kong Dollar)	No	HK \$100	Accumulation	N/A	0.3%
		III (Hong Kong Dollar Monthly Distributing)	No	HK \$100	Distributing	Monthly	0.3%
		III (Hong Kong Dollar Distributing)	No	HK \$100	Distributing	Quarterly	0.3%
		III (Hong Kong Dollar Distributing)	No	HK \$100	Distributing	Semi-Annually	0.3%
		III (Renminbi)	No	RMB 100	Accumulation	N/A	0.3%
		III (Renminbi Distributing)	No	RMB 100	Distributing	Monthly	0.3%
		III (Renminbi Distributing)	No	RMB 100	Distributing	Quarterly	0.3%
		III Renminbi Distributing)	No	RMB 100	Distributing	Semi-Annually	0.3%
		III (Renminbi Hedged N)	Yes	RMB 100	Accumulation	N/A	0.3%
		III (Renminbi Hedged P)	Yes	RMB 100	Accumulation	N/A	0.3%
		III (Renminbi Hedged N Distributing)	Yes	RMB 100	Distributing	Semi-Annually	0.3%
		III (Renminbi Hedged P Distributing)	Yes	RMB 100	Distributing	Semi-Annually	0.3%
		III (Singapore Dollar)	No	SG \$10	Accumulation	N/A	0.3%
		III (Singapore Dollar Distributing)	No	SG \$10	Distributing	Monthly	0.3%
		III	No	SG \$10	Distributing	Quarterly	0.3%

Name of Funds	Class of Shares	Hedged Currency Class	Initial Offer Price	Distributing Policy	Distribution Frequency	Investment Management fee per annum
	(Singapore Dollar Distributing)					
	III (Singapore Dollar Distributing)	Yes	SG \$10	Distributing	Semi-Annually	0.3%
	III (Singapore Dollar Hedged N)	Yes	SG \$10	Accumulation	N/A	0.3%
	III (Singapore Dollar Hedged P)	Yes	SG \$10	Accumulation	N/A	0.3%
	III (Singapore Dollar Hedged N Distributing)	Yes	SG \$10	Distributing	Semi-Annually	0.3%
	III (Singapore Dollar Hedged P Distributing)	Yes	SG \$10	Distributing	Semi-Annually	0.3%
	VI	No	US \$10	Accumulation	N/A	0.3%
	VI (Distributing)	No	US \$10	Distributing	Semi-Annually	0.3%
	VI (CHF Hedged N)	Yes	CHF 10	Accumulation	N/A	0.3%
	VI (CHF Hedged N Distributing)	Yes	CHF 10	Distributing	Semi-Annually	0.3%
	VI (Euro Hedged N)	Yes	EUR 10	Accumulation	N/A	0.3%
	VI (Euro Hedged N Distributing)	Yes	EUR 10	Distributing	Semi-Annually	0.3%
	VI (Sterling Hedged N)	Yes	GBP £10	Accumulation	N/A	0.3%
	VI (Sterling Hedged N Distributing)	Yes	GBP £10	Distributing	Semi-Annually	0.3%

Name of Funds	Class of Shares	Hedged Currency Class	Initial Offer Price	Distributing Policy	Distribution Frequency	Investment Management fee per annum
First Sentier		No		Accumulation	N/A	1%
Asian Quality Bond Fund	I (Monthly Distributing)	No		Distributing	Monthly	1%
	I (Distributing)	No	US \$10	Distributing	Quarterly	1%
	I (Distributing)	No	US \$10	Distributing	Semi-Annually	1%
	I (Sterling)	No	GBP £10	Accumulation	N/A	1%
	(Sterling Distributing)	No	GBP £10	Distributing	Semi-Annually	1%
	I (Australian Dollar)	No	AU \$10	Accumulation	N/A	1%
	I (Australian Dollar Distributing)	No	AU \$10	Distributing	Monthly	1%
	I (Australian Dollar Distributing)	No	AU \$10	Distributing	Quarterly	1%
	I (Australian Dollar Distributing)	No	AU \$10	Distributing	Semi-Annually	1%
	I (Australian Dollar Hedged N)	Yes	AU \$10	Accumulation	N/A	1%
	I (Australian Dollar Hedged P)	Yes	AU \$10	Accumulation	N/A	1%
	I (Australian Dollar Hedged N Distributing)	Yes	AU \$10	Distributing	Monthly	1%
	I (Australian Dollar Hedged P Distributing)	Yes	AU \$10	Distributing	Monthly	1%
	I (Australian Dollar Hedged N Distributing)	Yes	AU \$10	Distributing	Semi-Annually	1%
	I (Australian Dollar Hedged P Distributing)	Yes	AU \$10	Distributing	Semi-Annually	1%
	I (Hong Kong Dollar)	No	HK \$100	Accumulation	N/A	1%
	I (Hong Kong Dollar Monthly Distributing)	No		Distributing	Monthly	1%
	I (Hong Kong Dollar Distributing)	No	HK \$100	Distributing	Quarterly	1%

Name of Funds	Class of Shares	Hedged Currency Class	Initial Offer Price	Distributing Policy	Distribution Frequency	Investment Management fee per annum
	l (Hong Kong Dollar Distributing)	No	HK \$100	Distributing	Semi-Annually	1%
	l (Renminbi)	No	RMB 100	Accumulation	N/A	1%
	I (Renminbi Distributing)	No	RMB 100	Distributing	Monthly	1%
	I (Renminbi Distributing)	No	RMB 100	Distributing	Quarterly	1%
	(Renminbi Distributing)	No	RMB 100	Distributing	Semi-Annually	1%
	I (Renminbi Hedged N)	Yes	RMB 100	Accumulation	N/A	1%
	I (Renminbi Hedged P)	Yes	RMB 100	Accumulation	N/A	1%
	I (Renminbi Hedged P Distributing)	Yes	RMB 100	Distributing	Monthly	1%
	I (Renminbi Hedged N Distributing)	Yes	RMB 100	Distributing	Semi-Annually	1%
	I (Renminbi Hedged N Distributing)	Yes	RMB 100	Distributing	Monthly	1%
	I (Renminbi Hedged P Distributing)	Yes	RMB 100	Distributing	Semi-Annually	1%
	(Singapore Dollar)	No	SG \$10	Accumulation	N/A	1%
	I (Singapore Dollar Distributing)	No	SG \$10	Distributing	Monthly	1%
	l (Singapore Dollar Distributing)	No	SG \$10	Distributing	Quarterly	1%
	I (Singapore Dollar Distributing)	Yes	SG \$10	Distributing	Semi-Annually	1%
	I (Singapore Dollar Hedged N)	Yes	SG \$10	Accumulation	N/A	1%
	(Singapore Dollar Hedged P)	Yes	SG \$10	Accumulation	N/A	1%
	ĺ	Yes	SG \$10	Distributing	Semi-Annually	1%

Name Funds	of	Class of Shares	Hedged Currency Class	Initial Offer Price	Distributing Policy	Distribution Frequency	Investment Management fee per annum
		(Singapore Dollar Hedged N Distributing)					
		I (Singapore Dollar Hedged P Distributing)	Yes	SG \$10	Distributing	Semi-Annually	1%
		I (CHF Hedged N)	Yes	CHF 10	Accumulation	N/A	1%
		I (CHF Hedged N Distributing)	Yes	CHF 10	Distributing	Semi-Annually	1%
		I (Euro Hedged N)	Yes	EUR 10	Accumulation	N/A	1%
		I (Euro Hedged N Distributing)	Yes	EUR 10	Distributing	Semi-Annually	1%
		III	No		Accumulation	N/A	0.3%
		III (Distributing)	No	US \$10	Distributing	Monthly	0.3%
		III (Distributing)	No	US \$10	Distributing	Quarterly	0.3%
		III (Distributing)	No	US \$10	Distributing	Semi-Annually	0.3%
		III (Australian Dollar)	No	AU \$10	Accumulation	N/A	0.3%
		III (Australian Dollar Distributing)	No	AU \$10	Distributing	Monthly	0.3%
		III (Australian Dollar Distributing)	No	AU \$10	Distributing	Quarterly	0.3%
		III (Australian Dollar Distributing)	No	AU \$10	Distributing	Semi-Annually	0.3%
		III (Australian Dollar Hedged N)	Yes	AU \$10	Accumulation	N/A	0.3%
		III (Australian Dollar Hedged P)	Yes	AU \$10	Accumulation	N/A	0.3%
		III (Australian Dollar Hedged N Distributing)	Yes	AU \$10	Distributing	Monthly	0.3%
		III (Australian Dollar Hedged P Distributing)	Yes	AU \$10	Distributing	Monthly	0.3%
		III (Australian Dollar	Yes	AU \$10	Distributing	Semi-Annually	0.3%

Name Funds	of	Class of Shares	Hedged Currency Class	Initial Offer Price	Distributing Policy	Distribution Frequency	Investment Management fee per annum
		Hedged N					
		Distributing) III (Australian Dollar Hedged P	Yes	AU \$10	Distributing	Semi-Annually	0.3%
		Distributing) III (Hong Kong	No	HK \$100	Accumulation	N/A	0.3%
		Dollar) III (Hong Kong Dollar Monthly Distributing)	No	HK \$100	Distributing	Monthly	0.3%
		III (Hong Kong Dollar Distributing)	No	HK \$100	Distributing	Quarterly	0.3%
		III (Hong Kong Dollar Distributing)	No	HK \$100	Distributing	Semi-Annually	0.3%
		III (Renminbi)	No	RMB 100	Accumulation	N/A	0.3%
		III (Renminbi Distributing)	No	RMB 100	Distributing	Monthly	0.3%
		III (Renminbi Distributing)	No	RMB 100	Distributing	Quarterly	0.3%
		III Renminbi Distributing)	No	RMB 100	Distributing	Semi-Annually	0.3%
		III (Renminbi Hedged N)	Yes	RMB 100	Accumulation	N/A	0.3%
		III (Renminbi Hedged P)	Yes	RMB 100	Accumulation	N/A	0.3%
		III (Renminbi Hedged N Distributing)	Yes	RMB 100	Distributing	Semi-Annually	0.3%
		III (Renminbi Hedged P Distributing)	Yes	RMB 100	Distributing	Semi-Annually	0.3%
		III (Singapore Dollar)	No	SG \$10	Accumulation	N/A	0.3%
		III (Singapore Dollar Distributing)	No	SG \$10	Distributing	Monthly	0.3%
		III (Singapore Dollar Distributing)	No	SG \$10	Distributing	Quarterly	0.3%
		III (Singapore Dollar Distributing)	Yes	SG \$10	Distributing	Semi-Annually	0.3%

Name Funds	of	Class of Shares	Hedged Currency Class	Initial Offer Price	Distributing Policy	Distribution Frequency	Investment Management fee per annum
		III (Singapore Dollar Hedged N)	Yes	SG \$10	Accumulation	N/A	0.3%
		III (Singapore Dollar Hedged P)	Yes	SG \$10	Accumulation	N/A	0.3%
		III (Singapore Dollar Hedged N Distributing)	Yes	SG \$10	Distributing	Semi-Annually	0.3%
		III (Singapore Dollar Hedged P Distributing)	Yes	SG \$10	Distributing	Semi-Annually	0.3%
		III (Yen)	No	JPY 1,000	Accumulation	N/A	0.3%
		VI	No	US \$10	Accumulation	N/A	0.3%
		VI (Distributing)	No		Distributing	Semi-Annually	0.3%
		VI (CHF Hedged N)	Yes	CHF 10	Accumulation	N/A	0.3%
		VI (CHF Hedged N Distributing)	Yes	CHF 10	Distributing	Semi-Annually	0.3%
		VI (Euro Hedged N)	Yes	EUR 10	Accumulation	N/A	0.3%
		VI (Euro Hedged N Distributing)	Yes	EUR 10	Distributing	Semi-Annually	0.3%
		VI (Sterling Hedged N)	Yes	GBP £10	Accumulation	N/A	0.3%
		VI (Sterling Hedged N Distributing)	Yes	GBP £10	Distributing	Semi-Annually	0.3%

Name Funds	of	Class of Shares	Hedged Currency Class	Initial Offer Price	Distributing Policy	Distribution Frequency	Investment Management fee per annum
Firet C	antiar	1	No		Assumulation	N/A	1.000/
First S Global	entier Bond	1	No	US \$10	Accumulation		1.00%
Fund	Бопа	(Distributing)	No	05 \$10	Distributing	Monthly	1.00%
i dila		(Distributing)	No	US \$10	Distributing	Quarterly	1.00%
		ı	NO	03 \$10	Distributing	Quarterly	1.00%
		(Distributing)					
		l (2.6g)	No	US \$10	Distributing	Semi-Annually	1.00%
		(Distributing)			3	,	
		I	No	AU \$10	Accumulation	N/A	1.00%
		(Australian					
		Dollar)					
		/	No	AU \$10	Distributing	Monthly	1.00%
		(Australian Dollar					
		Distributing)					
		I I	No	AU \$10	Distributing	Quarterly	1.00%
		(Australian		110 410			
		Dollar					
		Distributing)					
		<u> </u>	No	AU \$10	Distributing	Semi-Annually	1.00%
		(Australian					
		Dollar Distributing)					
		Distributing)	Yes	AU \$10	Accumulation	N/A	1.00%
		(Australian	103	/(Ο Φ10	7 Codmidation	14/71	1.0070
		Dollar					
		Hedged N)					
		1	Yes	AU \$10	Accumulation	N/A	1.00%
		(Australian					
		Dollar Hedged P)					
		l leagear	Yes	AU \$10	Distributing	Monthly	1.00%
		(Australian	100	/ (Ο Ψ (Ο	Diotributing	Monany	1.0070
		` Dollar					
		Hedged N					
		Distributing)					
		/	Yes	AU \$10	Distributing	Monthly	1.00%
		(Australian Dollar					
		Hedged P					
		Distributing)					
		l	Yes	AU \$10	Distributing	Semi-Annually	1.00%
		(Australian					
		Dollar					
		Hedged N					
		Distributing)	Yes	AU \$10	Distributing	Semi-Annually	1.00%
		(Australian	163	70 910	Distributing	Jenn-Annually	1.00/0
		Dollar					
		Hedged P					
		Distributing)				1	1.22
		I (CHF Hedged N)	Yes	CHF 10	Accumulation	N/A	1.00%
		I (CHF	Yes	CHF 10	Distributing	Semi-Annually	1.00%
		Hedged N	. 55			20 /	
		Distributing)					
		I (Euro	Yes	EUR 10	Accumulation	N/A	1.00%
		Hedged N)	.,	F	B	<u> </u>	1.000
		I (Euro	Yes	EUR 10	Distributing	Semi-Annually	1.00%
		Hedged N Distributing)					
<u> </u>		בייטווטעוווע <i>ן)</i>		<u> </u>		I	

Name of Funds	Class of Shares	Hedged Currency Class	Initial Offer Price	Distributing Policy	Distribution Frequency	Investment Management fee per annum
	I (Hong Kong Dollar)	No	HK \$100	Accumulation	N/A	1.00%
	(Hong Kong Dollar Distributing)	No	HK \$100	Distributing	Monthly	1.00%
	I (Hong Kong Dollar Distributing)	No	HK \$100	Distributing	Quarterly	1.00%
	I (Hong Kong Dollar Distributing)	No	HK \$100	Distributing	Semi-Annually	1.00%
	I (Renminbi)	No	RMB 100	Accumulation	N/A	1.00%
	I (Renminbi Distributing)	No	RMB 100	Distributing	Monthly	1.00%
	I (Renminbi Distributing)	No	RMB 100	Distributing	Quarterly	1.00%
	I (Renminbi Distributing)	No	RMB 100	Distributing	Semi-Annually	1.00%
	I (Renminbi Hedged N)	Yes	RMB 100	Accumulation	N/A	1.00%
	I (Renminbi Hedged P)	Yes	RMB 100	Accumulation	N/A	1.00%
	I (Renminbi Hedged N Distributing)	Yes	RMB 100	Distributing	Semi-Annually	1.00%
	I (Renminbi Hedged P Distributing)	Yes	RMB 100	Distributing	Semi-Annually	1.00%
	(Singapore Dollar)	No	SG \$10	Accumulation	N/A	1.00%
	I (Singapore Dollar Distributing)	No	SG \$10	Distributing	Monthly	1.00%
	I (Singapore Dollar Distributing)	No	SG \$10	Distributing	Quarterly	1.00%
	I (Singapore Dollar Distributing)	Yes	SG \$10	Distributing	Semi-Annually	1.00%
	I (Singapore Dollar Hedged N)	Yes	SG \$10	Accumulation	N/A	1.00%
	ĺ	Yes	SG \$10	Accumulation	N/A	1.00%

Name Funds	of	Class of Shares	Hedged Currency Class	Initial Offer Price	Distributing Policy	Distribution Frequency	Investment Management fee per annum
		(Singapore Dollar Hedged P)					
		l (Singapore Dollar Hedged N Distributing)	Yes	SG \$10	Distributing	Semi-Annually	1.00%
		(Singapore Dollar Hedged P Distributing)	Yes	SG \$10	Distributing	Semi-Annually	1.00%
		III	No		Accumulation	N/A	0.30%
		III (Distributing)	No	US \$10	Distributing	Monthly	0.30%
		III (Distributing)	No	US \$10	Distributing	Quarterly	0.30%
		III (Distributing)	No	US \$10	Distributing	Semi-Annually	0.30%
		III (Australian Dollar)	No	AU \$10	Accumulation	N/A	0.30%
		III (Australian Dollar Distributing)	No	AU \$10	Distributing	Monthly	0.30%
		III (Australian Dollar Distributing)	No	AU \$10	Distributing	Quarterly	0.30%
		III (Australian Dollar Distributing)	No	AU \$10	Distributing	Semi-Annually	0.30%
		III (Australian Dollar Hedged N)	Yes	AU \$10	Accumulation	N/A	0.30%
		III (Australian Dollar Hedged P)	Yes	AU \$10	Accumulation	N/A	0.30%
		III (Australian Dollar Hedged N Distributing)	Yes	AU \$10	Distributing	Monthly	0.30%
		III (Australian Dollar Hedged P Distributing)	Yes	AU \$10	Distributing	Monthly	0.30%
		III (Australian Dollar Hedged N Distributing)	Yes	AU \$10	Distributing	Semi-Annually	0.30%
		III (Australian Dollar Hedged P Distributing)	Yes	AU \$10	Distributing	Semi-Annually	0.30%

Name Funds	of	Class of Shares	Hedged Currency Class	Initial Offer Price	Distributing Policy	Distribution Frequency	Investment Management fee per annum
		III (Hong Kong Dollar)	No	HK \$100	Accumulation	N/A	0.30%
		III (Hong Kong Dollar Monthly Distributing)	No	HK \$100	Distributing	Monthly	0.30%
		III (Hong Kong Dollar Distributing)	No	HK \$100	Distributing	Quarterly	0.30%
		III (Hong Kong Dollar Distributing)	No	HK \$100	Distributing	Semi-Annually	0.30%
		III (Renminbi)	No	RMB 100	Accumulation	N/A	0.30%
		III (Renminbi Distributing)	No	RMB 100	Distributing	Monthly	0.30%
		III (Renminbi Distributing)	No	RMB 100	Distributing	Quarterly	0.30%
		III Renminbi Distributing)	No	RMB 100	Distributing	Semi-Annually	0.30%
		III (Renminbi Hedged N)	Yes	RMB 100	Accumulation	N/A	0.30%
		III (Renminbi Hedged P)	Yes	RMB 100	Accumulation	N/A	0.30%
		III (Renminbi Hedged N Distributing)	Yes	RMB 100	Distributing	Semi-Annually	0.30%
		III (Renminbi Hedged P Distributing)	Yes	RMB 100	Distributing	Semi-Annually	0.30%
		III (Singapore Dollar)	No	SG \$10	Accumulation	N/A	0.30%
		III (Singapore Dollar Distributing)	No	SG \$10	Distributing	Monthly	0.30%
		III (Singapore Dollar Distributing)	No	SG \$10	Distributing	Quarterly	0.30%
		III (Singapore Dollar Distributing)	Yes	SG \$10	Distributing	Semi-Annually	0.30%
		III (Singapore Dollar Hedged N)	Yes	SG \$10	Accumulation	N/A	0.30%
		III	Yes	SG \$10	Accumulation	N/A	0.30%

Name of Funds	Class of Shares	Hedged Currency Class	Initial Offer Price	Distributing Policy	Distribution Frequency	Investment Management fee per annum
	(Singapore Dollar Hedged P)	I				
	III (Singapore Dollar Hedged N Distributing)		SG \$10	Distributing	Semi-Annually	0.30%
	III (Singapore Dollar Hedged P Distributing)		SG \$10	Distributing	Semi-Annually	0.30%
	VI	No	US \$10	Accumulation	N/A	0.30%
	VI (Distributing)	No	US \$10	Distributing	Semi-Annually	0.30%
	VI (CHF Hedged N)	Yes	CHF 10	Accumulation	N/A	0.30%
	VI (CHF Hedged N Distributing)	Yes	CHF 10	Distributing	Semi-Annually	0.30%
	VI (Euro Hedged N)	Yes	EUR 10	Accumulation	N/A	0.30%
	VI (Euro Hedged N Distributing)	Yes	EUR 10	Distributing	Semi-Annually	0.30%
	VI (Sterling Hedged N)	Yes	GBP £10	Accumulation	N/A	0.30%
	VI (Sterling Hedged N Distributing)	Yes	GBP £10	Distributing	Semi-Annually	0.30%

Name of Funds	Class of Shares	Hedged Currency Class	Initial Offer Price	Distributing Policy	Distribution Frequency	Investment Management fee per annum
First Sentier	I	No	US \$10	Accumulation	N/A	1%
High Quality Bond Fund	(Distributing)	No	US \$10	Distributing	Monthly	1%
	l (Distributing	No	US \$10	Distributing	Quarterly	1%
	I (Distributing)	No		Distributing	Semi-Annually	1%
	l (Australian Dollar)	No	AU \$10	Accumulation	N/A	1%
	l (Australian Dollar Distributing)	No	AU \$10	Distributing	Monthly	1%
	l (Australian Dollar Distributing)	No	AU \$10	Distributing	Quarterly	1%
	l (Australian Dollar Distributing)	No	AU \$10	Distributing	Semi-Annually	1%
	I (Australian Dollar Hedged N)	Yes	AU \$10	Accumulation	N/A	1%
	I (Australian Dollar Hedged P)	Yes	AU \$10	Accumulation	N/A	1%
	I (Australian Dollar Hedged N Distributing)	Yes	AU \$10	Distributing	Monthly	1%
	I (Australian Dollar Hedged P Distributing)	Yes	AU \$10	Distributing	Monthly	1%
	I (Australian Dollar Hedged N Distributing)	Yes	AU \$10	Distributing	Semi-Annually	1%
	I (Australian Dollar Hedged P Distributing)	Yes	AU \$10	Distributing	Semi-Annually	1%
	I (Sterling)	No	GBP £10	Accumulation	N/A	1%
	I (Sterling Distributing)	No	GBP £10	Distributing	Semi-Annually	1%
	I (Hong Kong Dollar)	No	HK \$100	Accumulation	N/A	1%
	l (Hong Kong Dollar Distributing)	No	HK \$100	Distributing	Monthly	1%
	l (Hong Kong Dollar Distributing)	No	HK \$100	Distributing	Quarterly	1%

Name of Funds	Class of Shares	Hedged Currency Class	Initial Offer Price	Distributing Policy	Distribution Frequency	Investment Management fee per annum
	l (Hong Kong Dollar Distributing)	No	HK \$100	Distributing	Semi-Annually	1%
	l (Renminbi)	No	RMB 100	Accumulation	N/A	1%
	I (Renminbi Distributing)	No	RMB 100	Distributing	Monthly	1%
	I (Renminbi Distributing)	No	RMB 100	Distributing	Quarterly	1%
	I (Renminbi Distributing)	No	RMB 100	Distributing	Semi-Annually	1%
	I (Renminbi Hedged N)	Yes	RMB 100	Accumulation	N/A	1%
	(Renminbi Hedged P)	Yes	RMB 100	Accumulation	N/A	1%
	I (Renminbi Hedged N Distributing)	Yes	RMB 100	Distributing	Semi-Annually	1%
	I (Renminbi Hedged P Distributing)	Yes	RMB 100	Distributing	Semi-Annually	1%
	I (Singapore Dollar)	No	SG \$10	Accumulation	N/A	1%
	(Singapore Dollar Distributing)	No	SG \$10	Distributing	Monthly	1%
	(Singapore Dollar Distributing)	No	SG \$10	Distributing	Quarterly	1%
	I (Singapore Dollar Distributing)	No	SG \$10	Distributing	Semi-Annually	1%
	I (Singapore Dollar Hedged N)	Yes	SG \$10	Accumulation	N/A	1%
	I (Singapore Dollar Hedged P)	Yes	SG \$10	Accumulation	N/A	1%
	(Singapore Dollar Hedged N Distributing)	Yes	SG \$10	Distributing	Semi-Annually	1%
	I (Singapore Dollar Hedged P Distributing)	Yes	SG \$10	Distributing	Semi-Annually	1%
	I (CHF Hedged N)	Yes	CHF 10	Accumulation	N/A	1%

Name Funds	of	Class of Shares	Hedged Currency Class	Initial Offer Price	Distributing Policy	Distribution Frequency	Investment Management fee per annum
		I (CHF Hedged N Distributing)	Yes	CHF 10	Distributing	Semi-Annually	1%
		I (Euro Hedged N)	Yes	EUR 10	Accumulation	N/A	1%
		I (Euro Hedged N Distributing)	Yes	EUR 10	Distributing	Semi-Annually	1%
		III	No	A11 (*40	Accumulation	N/A	0.3%
		III (Distributing)	No	AU \$10	Distributing	Monthly	0.3%
		III (Distributing)	No	AU \$10	Distributing	Quarterly	0.3%
		III (Distributing)	No	AU \$10	Distributing	Semi-Annually	0.3%
		III (Australian Dollar)	No	AU \$10	Accumulation	N/A	0.3%
		III (Australian Dollar Distributing)	No	AU \$10	Distributing	Monthly	0.3%
		III (Australian Dollar Distributing)	No	AU \$10	Distributing	Quarterly	0.3%
		III (Australian Dollar Distributing)	No	AU \$10	Distributing	Semi-Annually	0.3%
		III (Australian Dollar Hedged N)	Yes	AU \$10	Accumulation	N/A	0.3%
		III (Australian Dollar Hedged P)	Yes	AU \$10	Accumulation	N/A	0.3%
		III (Australian Dollar Hedged N Distributing)	Yes	AU \$10	Distributing	Monthly	0.3%
		III (Australian Dollar Hedged P Distributing)	Yes	AU \$10	Distributing	Monthly	0.3%
		III (Australian Dollar Hedged N Distributing)	Yes	AU \$10	Distributing	Semi-Annually	0.3%
		III (Australian Dollar Hedged P Distributing)	Yes	AU \$10	Distributing	Semi-Annually	0.3%
		III (Hong Kong Dollar)	No	HK \$100	Accumulation	N/A	0.3%

Name or Funds	Class of f Shares	Hedged Currency Class	Initial Offer Price	Distributing Policy	Distribution Frequency	Investment Management fee per annum
	III (Hong Kong Dollar Monthly Distributing)	No	HK \$100	Distributing	Monthly	0.3%
	III (Hong Kong Dollar Distributing)	No	HK \$100	Distributing	Quarterly	0.3%
	III (Hong Kong Dollar Distributing)	No	HK \$100	Distributing	Semi-Annually	0.3%
	III (Renminbi)	No	RMB 100	Accumulation	N/A	0.3%
	III (Renminbi Distributing)	No	RMB 100	Distributing	Monthly	0.3%
	III (Renminbi Distributing)	No	RMB 100	Distributing	Quarterly	0.3%
	III Renminbi Distributing)	No	RMB 100	Distributing	Semi-Annually	0.3%
	III (Renminbi Hedged N)	Yes	RMB 100	Accumulation	N/A	0.3%
	III (Renminbi Hedged P)	Yes	RMB 100	Accumulation	N/A	0.3%
	III (Renminbi Hedged N Distributing)	Yes	RMB 100	Distributing	Semi-Annually	0.3%
	III (Renminbi Hedged P Distributing)	Yes	RMB 100	Distributing	Semi-Annually	0.3%
	III (Singapore Dollar)	No	SG \$10	Accumulation	N/A	0.3%
	III (Singapore Dollar Distributing)	No	SG \$10	Distributing	Monthly	0.3%
	III (Singapore Dollar Distributing)	No	SG \$10	Distributing	Quarterly	0.3%
	III (Singapore Dollar Distributing)	No	SG \$10	Distributing	Semi-Annually	0.3%
	III (Singapore Dollar Hedged N)	Yes	SG \$10	Accumulation	N/A	0.3%
	III (Singapore Dollar Hedged P)	Yes	SG \$10	Accumulation	N/A	0.3%
	IIÍ	Yes	SG \$10	Distributing	Semi-Annually	0.3%

Name Funds	of	Class of Shares	Hedged Currency Class	Initial Offer Price	Distributing Policy	Distribution Frequency	Investment Management fee per annum
		(Singapore Dollar Hedged N Distributing)					
		III (Singapore Dollar Hedged P Distributing)	Yes	SG \$10	Distributing	Semi-Annually	0.3%
		VI	No	US \$10	Accumulation	N/A	0.3%
		VI (Distributing)	No	US \$10	Distributing	Semi-Annually	0.3%
		VI (CHF Hedged N)	Yes	CHF 10	Accumulation	N/A	0.3%
		VI (CHF Hedged N Distributing)	Yes	CHF 10	Distributing	Semi-Annually	0.3%
		VI (Euro Hedged N)	Yes	EUR 10	Accumulation	N/A	0.3%
		VI (Euro Hedged N Distributing)	Yes	EUR 10	Distributing	Semi-Annually	0.3%
		VI (Sterling Hedged N)	Yes	GBP £10	Accumulation	N/A	0.3%
		VI (Sterling Hedged N Distributing)	Yes	GBP £10	Distributing	Semi-Annually	0.3%

Name of Funds	Class of Shares	Hedged Currency Class	Initial Offer Price	Distributing Policy	Distribution Frequency	Investment Management fee per annum
First Sentier	I	No	US \$10	Accumulation	N/A	1%
Long Term Bond Fund	l (Distributing)	No	US \$10	Distributing	Monthly	1%
	l (Distributing)	No	US \$10	Distributing	Quarterly	1%
	l (Distributing)	No	US \$10	Distributing	Semi-Annually	1%
	l (Australian Dollar)	No	AU \$10	Accumulation	N/A	1%
	l (Australian Dollar Distributing)	No	AU \$10	Distributing	Monthly	1%
	l (Australian Dollar Distributing)	No	AU \$10	Distributing	Quarterly	1%
	I (Australian Dollar Distributing)	No	AU \$10	Distributing	Semi-Annually	1%
	I (Australian Dollar Hedged N)	Yes	AU \$10	Accumulation	N/A	1%
	I (Australian Dollar Hedged P)	Yes	AU \$10	Accumulation	N/A	1%
	(Australian Dollar Hedged N Distributing)	Yes	AU \$10	Distributing	Monthly	1%
	I (Australian Dollar Hedged P Distributing)	Yes	AU \$10	Distributing	Monthly	1%
	I (Australian Dollar Hedged N Distributing)	Yes	AU \$10	Distributing	Semi-Annually	1%
	I (Australian Dollar Hedged P Distributing)	Yes	AU \$10	Distributing	Semi-Annually	1%
	I (Hong Kong Dollar)	No	HK \$100	Accumulation	N/A	1%
	l (Hong Kong Dollar Distributing)	No	HK \$100	Distributing	Monthly	1%
	I (Hong Kong Dollar Distributing)	No	HK \$100	Distributing	Quarterly	1%

Name o Funds	Class of f Shares	Hedged Currency Class	Initial Offer Price	Distributing Policy	Distribution Frequency	Investment Management fee per annum
	l (Hong Kong Dollar Distributing)	No	HK \$100	Distributing	Semi-Annually	1%
	(Renminbi)	No	RMB 100	Accumulation	N/A	1%
	I (Renminbi Distributing)	No	RMB 100	Distributing	Monthly	1%
	I (Renminbi Distributing)	No	RMB 100	Distributing	Quarterly	1%
	I (Renminbi Distributing)	No	RMB 100	Distributing	Semi-Annually	1%
	I (Renminbi Hedged N)	Yes	RMB 100	Accumulation	N/A	1%
	I (Renminbi Hedged P)	Yes	RMB 100	Accumulation	N/A	1%
	I (Renminbi Hedged N Distributing)	Yes	RMB 100	Distributing	Semi-Annually	1%
	I (Renminbi Hedged P Distributing)	Yes	RMB 100	Distributing	Semi-Annually	1%
	(Singapore Dollar)	No	SG \$10	Accumulation	N/A	1%
	I (Singapore Dollar Distributing)	No	SG \$10	Distributing	Monthly	1%
	(Singapore Dollar Distributing)	No	SG \$10	Distributing	Quarterly	1%
	(Singapore Dollar Distributing)	No	SG \$10	Distributing	Semi-Annually	1%
	I (Singapore Dollar Hedged N)	Yes	SG \$10	Accumulation	N/A	1%
	(Singapore Dollar Hedged P)	Yes	SG \$10	Accumulation	N/A	1%
	l (Singapore Dollar Hedged N Distributing)	Yes	SG \$10	Distributing	Semi-Annually	1%
	I (Singapore Dollar Hedged P Distributing)	Yes	SG \$10	Distributing	Semi-Annually	1%
	I (CHF Hedged N)	Yes	CHF 10	Accumulation	N/A	1%

Name Funds	of	Class of Shares	Hedged Currency Class	Initial Offer Price	Distributing Policy	Distribution Frequency	Investment Management fee per annum
		I (CHF Hedged N Distributing)	Yes	CHF 10	Distributing	Semi-Annually	1%
		I (Euro Hedged N)	Yes	EUR 10	Accumulation	N/A	1%
		I (Euro Hedged N Distributing)	Yes	EUR 10	Distributing	Semi-Annually	1%
		III	No		Accumulation	N/A	0.3%
		III (Distributing)	No	US \$10	Distributing	Monthly	0.3%
		III (Distributing)	No	US \$10	Distributing	Quarterly	0.3%
		III (Distributing)	No	US \$10	Distributing	Semi-Annually	0.3%
		III (Australian Dollar)	No	AU \$10	Accumulation	N/A	0.3%
		III (Australian Dollar Distributing)	No	AU \$10	Distributing	Monthly	0.3%
		III (Australian Dollar Distributing)	No	AU \$10	Distributing	Quarterly	0.3%
		III (Australian Dollar Distributing)	No	AU \$10	Distributing	Semi-Annually	0.3%
		III (Australian Dollar Hedged N)	Yes	AU \$10	Accumulation	N/A	0.3%
		III (Australian Dollar Hedged P)	Yes	AU \$10	Accumulation	N/A	0.3%
		III (Australian Dollar Hedged N Distributing)	Yes	AU \$10	Distributing	Monthly	0.3%
		III (Australian Dollar Hedged P Distributing)	Yes	AU \$10	Distributing	Monthly	0.3%
		III (Australian Dollar Hedged N Distributing)	Yes	AU \$10	Distributing	Semi-Annually	0.3%
		III (Australian Dollar Hedged P Distributing)	Yes	AU \$10	Distributing	Semi-Annually	0.3%
		III (Hong Kong Dollar)	No	HK \$100	Accumulation	N/A	0.3%

Name or Funds	Class of f Shares	Hedged Currency Class	Initial Offer Price	Distributing Policy	Distribution Frequency	Investment Management fee per annum
	III (Hong Kong Dollar Monthly Distributing)	No	HK \$100	Distributing	Monthly	0.3%
	III (Hong Kong Dollar Distributing)	No	HK \$100	Distributing	Quarterly	0.3%
	III (Hong Kong Dollar Distributing)	No	HK \$100	Distributing	Semi-Annually	0.3%
	III (Renminbi)	No	RMB 100	Accumulation	N/A	0.3%
	III (Renminbi Distributing)	No	RMB 100	Distributing	Monthly	0.3%
	III (Renminbi Distributing)	No	RMB 100	Distributing	Quarterly	0.3%
	III Renminbi Distributing)	No	RMB 100	Distributing	Semi-Annually	0.3%
	III (Renminbi Hedged N)	Yes	RMB 100	Accumulation	N/A	0.3%
	III (Renminbi Hedged P)	Yes	RMB 100	Accumulation	N/A	0.3%
	III (Renminbi Hedged N Distributing)	Yes	RMB 100	Distributing	Semi-Annually	0.3%
	III (Renminbi Hedged P Distributing)	Yes	RMB 100	Distributing	Semi-Annually	0.3%
	III (Singapore Dollar)	No	SG \$10	Accumulation	N/A	0.3%
	III (Singapore Dollar Distributing)	No	SG \$10	Distributing	Monthly	0.3%
	III (Singapore Dollar Distributing)	No	SG \$10	Distributing	Quarterly	0.3%
	III (Singapore Dollar Distributing)	No	SG \$10	Distributing	Semi-Annually	0.3%
	III (Singapore Dollar Hedged N)	Yes	SG \$10	Accumulation	N/A	0.3%
	III (Singapore Dollar Hedged P)	Yes	SG \$10	Accumulation	N/A	0.3%
	IIÍ	Yes	SG \$10	Distributing	Semi-Annually	0.3%

Name Funds	of	Class of Shares	Hedged Currency Class	Initial Offer Price	Distributing Policy	Distribution Frequency	Investment Management fee per annum
		(Singapore Dollar Hedged N Distributing)					
		III (Singapore Dollar Hedged P Distributing)	Yes	SG \$10	Distributing	Semi-Annually	0.3%
		VI	No	US \$10	Accumulation	N/A	0.3%
		VI (Distributing)	No	US \$10	Distributing	Semi-Annually	0.3%
		VI (CHF Hedged N)	Yes	CHF 10	Accumulation	N/A	0.3%
		VI (CHF Hedged N Distributing)	Yes	CHF 10	Distributing	Semi-Annually	0.3%
		VI (Euro Hedged N)	Yes	EUR 10	Accumulation	N/A	0.3%
		VI (Euro Hedged N Distributing)	Yes	EUR 10	Distributing	Semi-Annually	0.3%
		VI (Sterling Hedged N)	Yes	GBP £10	Accumulation	N/A	0.3%
		VI (Sterling Hedged N Distributing)	Yes	GBP £10	Distributing	Semi-Annually	0.3%

Name of Funds	Class of Shares	Hedged Currency Class	Initial Offer Price	Distributing Policy	Distribution Frequency	Investment Management fee per annum
First Sentier	I	No	US \$10	Accumulation	N/A	1.25%
Emerging Markets Bond Fund	l (Monthly Distributing)	No	US \$10	Distributing	Monthly	1.25%
	I (Distributing)	No	US \$10	Distributing	Quarterly	1.25%
	I (Distributing)	No	US \$10	Distributing	Semi-Annually	1.25%
	I (Australian Dollar)	No	AU \$10	Accumulation	N/A	1.25%
	I (Australian Dollar Distributing)	No	AU \$10	Distributing	Monthly	1.25%
	I (Australian Dollar Distributing)	No	AU \$10	Distributing	Quarterly	1.25%
	l (Australian Dollar Distributing)	No	AU \$10	Distributing	Semi-Annually	1.25%
	l (Australian Dollar Hedged N)	Yes	AU \$10	Accumulation	N/A	1.25%
	I (Australian Dollar Hedged P)	Yes	AU \$10	Accumulation	N/A	1.25%
	I (Australian Dollar Hedged N Distributing)	Yes	AU \$10	Distributing	Semi-Annually	1.25%
	I (Australian Dollar Hedged P Distributing)	Yes	AU \$10	Distributing	Semi-Annually	1.25%
	I (CHF Hedged N)	Yes	CHF 10	Accumulation	N/A	1.25%
	I (CHF Hedged N Distributing)	Yes	CHF 10	Distributing	Semi-Annually	1.25%
	I (Euro Hedged N)	Yes	EUR 10	Accumulation	N/A	1.25%
	I (Euro Hedged N Distributing)	Yes	EUR 10	Distributing	Semi-Annually	1.25%
	I (SEK Hedged N)	Yes	SEK 10	Accumulation	N/A	1.25%
	I (SEK Hedged N Distributing)	Yes	SEK 10	Distributing	Semi-Annually	1.25%
	l (Monthly Distributing)	No	US \$10	Distributing	Monthly	1.25%
	l	No	HK \$100	Accumulation	N/A	1.25%

Name of Funds	Class of Shares	Hedged Currency Class	Initial Offer Price	Distributing Policy	Distribution Frequency	Investment Management fee per annum
	(Hong Kong					
	Dollar) I (Hong Kong Dollar Monthly	No	HK \$100	Distributing	Monthly	1.25%
	Distributing) I (Yen)	No	JPY 1,000	Accumulation	N/A	1.25%
	I (Yen Distributing)	No	JPY 1,000	Distributing	Monthly	1.25%
	I (Yen Distributing)	No	JPY 1,000	Distributing	Quarterly	1.25%
	I (Yen Distributing)	No	JPY 1,000	Distributing	Semi-Annually	1.25%
	I (Yen Hedged N)	Yes	JPY 1,000	Accumulation	N/A	1.25%
	I (Yen Hedged P)	Yes	JPY 1,000	Accumulation	N/A	1.25%
	I (Yen Hedged N Distributing)	Yes	JPY 1,000	Distributing	Semi-Annually	1.25%
	l (Yen Hedged P Distributing)	Yes	JPY 1,000	Distributing	Semi-Annually	1.25%
	l (Renminbi)	No	RMB 100	Accumulation	N/A	1.25%
	I (Renminbi Distributing)	No	RMB 100	Distributing	Monthly	1.25%
	(Renminbi Distributing)	No	RMB 100	Distributing	Quarterly	1.25%
	I (Renminbi Distributing)	No	RMB 100	Distributing	Semi-Annually	1.25%
	I (Renminbi Hedged N)	Yes	RMB 100	Accumulation	N/A	1.25%
	I (Renminbi Hedged P)	Yes	RMB 100	Accumulation	N/A	1.25%
	I (Renminbi Hedged N Distributing)	Yes	RMB 100	Distributing	Semi-Annually	1.25%
	l (Renminbi Hedged P Distributing)	Yes	RMB 100	Distributing	Semi-Annually	1.25%
	I (Singapore Dollar)	No	SG \$10	Accumulation	N/A	1.25%
		No	SG \$10	Distributing	Monthly	1.25%

Name Funds	of	Class of Shares	Hedged Currency Class	Initial Offer Price	Distributing Policy	Distribution Frequency	Investment Management fee per annum
		(Singapore Dollar Distributing)					
		I (Singapore Dollar Distributing)	No	SG \$10	Distributing	Quarterly	1.25%
		I (Singapore Dollar Distributing)	Yes	SG \$10	Distributing	Semi-Annually	1.25%
		I (Singapore Dollar Hedged N)	Yes	SG \$10	Accumulation	N/A	1.25%
		I (Singapore Dollar Hedged P)	Yes	SG \$10	Accumulation	N/A	1.25%
		(Singapore Dollar Hedged N Distributing)	Yes	SG \$10	Distributing	Semi-Annually	1.25%
		(Singapore Dollar Hedged P Distributing)	Yes	SG \$10	Distributing	Semi-Annually	1.25%
		I (Sterling Hedged N)	Yes	GBP £10	Accumulation	N/A	1.25%
		I (Sterling Hedged N Distributing)	Yes	GBP £10	Distributing	Semi-Annually	1.25%
		III III (Distributing)	No No	US \$10 US \$10	Accumulation Distributing	N/A Monthly	0.60% 0.60%
		III (Distributing)	No	US \$10	Distributing	Quarterly	0.60%
		III (Distributing)	No	US \$10	Distributing	Semi-Annually	0.60%
		III (Australian Dollar)	No	AU \$10	Accumulation	N/A	0.60%
		III (Australian Dollar Distributing)	No	AU \$10	Distributing	Monthly	0.60%
		III (Australian Dollar Distributing)	No	AU \$10	Distributing	Quarterly	0.60%
		III (Australian Dollar Distributing)	No	AU \$10	Distributing	Semi-Annually	0.60%
		III (Australian Dollar Hedged N)	Yes	AU \$10	Accumulation	N/A	0.60%
		III	Yes	AU \$10	Accumulation	N/A	0.60%

Name Funds	of	Class of Shares	Hedged Currency Class	Initial Offer Price	Distributing Policy	Distribution Frequency	Investment Management fee per annum
		(Australian					
		Dollar					
		Hedged P)					
		 (Yes	AU \$10	Distributing	Semi-Annually	0.60%
		(Australian Dollar					
		Hedged N					
		Distributing)					
		III	Yes	AU \$10	Distributing	Semi-Annually	0.60%
		(Australian					
		Dollar					
		Hedged P					
		Distributing)		IB) (4 000			0.000/
		 (Yan)	No	JPY 1,000	Accumulation	N/A	0.60%
		(Yen) III	No	JPY 1,000	Distributing	Monthly	0.60%
		(Yen	INO	31 1 1,000	Distributing	Wioritrity	0.0078
		Distributing)					
		III	No	JPY 1,000	Distributing	Quarterly	0.60%
		(Yen					
		Distributing)					
		III	No	JPY 1,000	Distributing	Semi-Annually	0.60%
		(Yen					
		Distributing) III	Yes	JPY 1,000	Accumulation	N/A	0.60%
		(Yen	res	JP 1 1,000	Accumulation	IN/A	0.60%
		Hedged N)					
		III	Yes	JPY 1,000	Accumulation	N/A	0.60%
		(Yen		,,,,,,,			
		Hedged P)					
		III	Yes	JPY 1,000	Distributing	Semi-Annually	0.60%
		(Yen					
		Hedged N					
		Distributing) III	Yes	JPY 1,000	Distributing	Semi-Annually	0.60%
		(Yen	163	31 1 1,000	Distributing	Gerni-Arindany	0.0070
		Hedged P					
		Distributing)					
			No	RMB 100	Accumulation	N/A	0.60%
		(Renminbi)		DMD (CC	D : ("	NA (1.1	0.0007
		 (Ponminhi	No	RMB 100	Distributing	Monthly	0.60%
		(Renminbi Distributing)					
		III	No	RMB 100	Distributing	Quarterly	0.60%
		(Renminbi		5	2.0209	Sourcerry	3.5575
		Distributing)	<u> </u>		<u> </u>		
		III	No	RMB 100	Distributing	Semi-Annually	0.60%
		Renminbi					
		Distributing)	<u> </u>	D145 : 55			
		 (Donminhi	Yes	RMB 100	Accumulation	N/A	0.60%
		(Renminbi Hedged N)					
		Heagea N)	Yes	RMB 100	Accumulation	N/A	0.60%
		(Renminbi	163	TOO TOO	, toodination	14// \	3.0070
		Hedged P)					
		III	Yes	RMB 100	Distributing	Semi-Annually	0.60%
		(Renminbi					
		Hedged P					
		Distributing)	 			<u> </u>	L
		III	Yes	RMB 100	Distributing	Semi-Annually	0.60%

Name Funds	of	Class of Shares	Hedged Currency Class	Initial Offer Price	Distributing Policy	Distribution Frequency	Investment Management fee per annum
		(Renminbi Hedged P Distributing)					
		III (Singapore Dollar)	No	SG \$10	Accumulation	N/A	0.60%
		III (Singapore Dollar Distributing)	No	SG \$10	Distributing	Monthly	0.60%
		III (Singapore Dollar Distributing)	No	SG \$10	Distributing	Quarterly	0.60%
		III (Singapore Dollar Distributing)	No	SG \$10	Distributing	Semi-Annually	0.60%
		III (Singapore Dollar Hedged N)	Yes	SG \$10	Accumulation	N/A	0.60%
		III (Singapore Dollar Hedged P)	Yes	SG \$10	Accumulation	N/A	0.60%
		III (Singapore Dollar Hedged N Distributing)	Yes	SG \$10	Distributing	Semi-Annually	0.60%
		III (Singapore Dollar Hedged P Distributing)	Yes	SG \$10	Distributing	Semi-Annually	0.60%
		VI	No	US \$10	Accumulation	N/A	0.60%
		VI (Distributing)	No	US \$10	Distributing	Semi-Annually	0.60%
		VI (CHF Hedged N) VI (CHF	Yes Yes	CHF 10	Accumulation Distributing	N/A Semi-Annually	0.60%
		Hedged N Distributing)	103		Distributing		0.0070
		VI (Euro Hedged N)	Yes	EUR 10	Accumulation	N/A	0.60%
		VI (Euro Hedged N Distributing)	Yes	EUR 10	Distributing	Semi-Annually	0.60%
		VI (SEK Hedged N)	Yes	SEK 10	Accumulation	N/A	0.60%
		VI (SEK Hedged N Distributing)	Yes	SEK 10	Distributing	Semi-Annually	0.60%
		VI (Sterling Hedged N)	Yes	GBP £10	Accumulation	N/A	0.60%
		VI (Sterling Hedged N Distributing)	Yes	GBP £10	Distributing	Semi-Annually	0.60%
		E	No	US \$10	Accumulation	N/A	0.40%
		E	No	US \$10	Distributing	Semi-Annually	0.40%

E(Sterling Hedged N Distributing) E(Sterling Hedged N) E(Sterling Hedged N) E(Sterling Yes GBP £10 Accumulation N/A E(Euro) No EUR 10 Accumulation N/A E(Euro) No EUR 10 Distributing Ser Distributing) E(Euro No EUR 10 Distributing Ser Hedged N) E(Euro Yes EUR 10 Accumulation N/A E(Euro Hedged N) E(Euro Yes EUR 10 Distributing Ser Hedged N) E(SEK) No SEK 10 Distributing Ser Distributing) E(SEK) No SEK 10 Distributing Ser Hedged N) E(SEK) Yes SEK 10 Distributing Ser Hedged N) E(SEK) Yes SEK 10 Distributing Ser Hedged N) E(SEK) Yes SEK 10 Distributing Ser Hedged N) E(CHF) No CHF 10 Distributing Ser Distributing) E(CHF) Ves CHF 10 Distributing Ser Hedged N) E(CHF) Yes CHF 10 Distributing Ser Hedged N) E(CHF) Yes CHF 10 Distributing Ser Hedged N) E(CHF) Accumulation N/A E(CHF) Yes CHF 10 Distributing Ser CHF 10 DISTRIBUTION N/A CHF 10 DISTR	istribution requency	Investment Management fee per annum
E (Sterling Distributing) E (Sterling Hedged N Yes GBP £10 Distributing) E (Sterling Hedged N) E (Sterling Hedged N) E (Euro) E (Euro) Distributing) E (Euro) Distributing) E (Euro) Distributing) E (Euro) Pedged N) E (Euro) Hedged N Distributing E (SEN Yes EUR 10 Distributing Ser (SEK) Distributing) E (SEK Yes SEK 10 Distributing Ser Distributing) E (SEK Yes SEK 10 Distributing Ser Hedged N Distributing) E (SEK Yes SEK 10 Distributing Ser Hedged N Distributing) E (CHF) Distributing) E (CHF) Distributing) E (CHF Yes CHF 10 Distributing Ser Hedged N Distributing) E (CHF Yes CHF 10 Distributing Ser (Australian Dollar Hedged N) Distributing) E (Australian Dollar Hedged N) E (SEK Yes AU \$10 Accumulation N/A Accumulation N/A Hedged N) Distributing) E (CHF Yes CHF 10 Distributing Ser (Australian Dollar Hedged N) Distributing) E (Australian Dollar Hedged N) E (CHF Yes AU \$10 Accumulation N/A Accumulation N/A Hedged N) E (CHF Yes AU \$10 Accumulation N/A Accumulation Dollar Hedged N) E (Australian Dollar Hedged N) E (Australian Dollar Hedged N) Distributing) E Yes AU \$10 Distributing Ser (Australian Dollar Hedged N) Distributing) E Yes AU \$10 Distributing Ser (Australian Dollar Hedged N) Distributing) E Yes AU \$10 Distributing Ser (Australian Dollar Hedged N) Distributing) E Yes AU \$10 Distributing Ser (Australian Dollar Hedged N) Distributing) E Yes AU \$10 Distributing Ser (Australian Dollar Hedged N) Distributing) E Yes AU \$10 Distributing Ser (Australian Dollar Hedged N) Distributing) E Yes AU \$10 Distributing Ser (Australian Dollar Hedged N) Distributing) E Yes AU \$10 Distributing Ser (Australian Dollar Hedged N) Distributing) E Yes AU \$10 Distributing Ser (Australian Dollar Hedged N) Distributing)		
Distributing) E (Sterling Hedged N Pes GBP £10 Distributing) E (Sterling Hedged N) E (Sterling Hedged N) E (Buro) E (Euro) E (Euro) E (Euro) Hedged N) E (Euro) Hedged N) E (Euro Yes EUR 10 Distributing Ser Distributing) E (Euro Yes EUR 10 Distributing Ser Hedged N) E (Euro Yes EUR 10 Distributing Ser Distributing) E (Euro Yes EUR 10 Distributing Ser Distributing) E (SEK No SEK 10 Distributing Ser Distributing) E (SEK Yes SEK 10 Distributing Ser Hedged N) Distributing) E (SEK Yes SEK 10 Distributing Ser Distributing Ser Distributing) E (SEK Yes SEK 10 Distributing Ser Ser Distributing Ser Dist	/A	0.40%
Hedged N Distributing Distributing E (Sterfing Hedged N) E (Sterfing Yes GBP £10 Accumulation N/A (Euro) No EUR 10 Accumulation N/A (Euro) Distributing Distributing) E (Euro No EUR 10 Distributing Ser Distributing) E (Euro Yes EUR 10 Accumulation N/A (Euro) Per Germany Per Germa	emi-Annually	0.40%
Hedged N) E Ro EUR 10 Accumulation N/A	emi-Annually	0.40%
(Euro) No EUR 10 Accumulation N/A E (Euro Distributing) E (Euro Yes EUR 10 Accumulation N/A E (Euro Yes EUR 10 Accumulation N/A E (Euro Yes EUR 10 Distributing Ser Hedged N Distributing) E (SEW Yes SEK 10 Distributing Ser Distributing) E (SEK Yes SEK 10 Accumulation N/A E (SEK Yes SEK 10 Distributing Ser Hedged N) E (SEK Yes SEK 10 Distributing Ser Distributing) E (CHF No CHF 10 Distributing Ser Distributing) E (CHF No CHF 10 Distributing Ser Hedged N Distributing) E (CHF Yes CHF 10 Accumulation N/A Hedged N Distributing) E (CHF Yes CHF 10 Distributing Ser Hedged N Distributing) E (CHF Yes CHF 10 Distributing Ser Hedged N Distributing) E (Australian Dollar Dollar Dollar Hedged N) E (Australian Dollar Hedged N Distributing Ser (Australian Dollar Hedged N Distributing) E (Australian Dollar Hedged N Distributing Ser (Australian Dollar Hedged N Distributing) E (Australian Dollar Hedged N Distributing Ser (Australian Dollar Hedged N Distributing) E (Australian Dollar Hedged N Distributing Ser (Australian Dollar Hedged N Distributing) E (Australian Dollar Hedged N Distributing Ser (Australian Dollar Hedged N Distributing) E (Australian Dollar Hedged N Distributing Ser (Australian Dollar Hedged N Distributing) E (Australian Dollar Hedged N Distributing)	/A	0.40%
Distributing) E (Euro Hedged N) E (Euro Yes EUR 10 Distributing Ser Hedged N Distributing) E (SEK No SEK 10 Accumulation N/A Distributing) E (SEK Yes SEK 10 Accumulation N/A Hedged N) E (SEK Yes SEK 10 Distributing Ser Hedged N) E (SEK Yes SEK 10 Distributing Ser Distributing) E (SEK Yes SEK 10 Distributing Ser Distributing) E (CHF) No CHF 10 Accumulation N/A E (CHF) No CHF 10 Distributing Ser Distributing) E (CHF Yes CHF 10 Distributing Ser Hedged N) E (CHF Yes CHF 10 Distributing Ser Distributing) E (CHF Yes CHF 10 Distributing Ser Hedged N) E (CHF Yes CHF 10 Distributing Ser Distributing) E (Australian Dollar Distributing) E (Australian Dollar Hedged N) Distributing) E (Australian Dollar Hedged N) Distributing Ser Au \$10 Distributing Ser Australian Dollar Hedged N) Distributing Ser Australian Dist	/A	0.40%
Hedged N E (Euro Hedged N Distributing)	emi-Annually	0.40%
E (Euro Hedged N Distributing) E (SEK) No SEK 10 Accumulation N/A E (SEK) No SEK 10 Distributing Ser Distributing) E (SEK No SEK 10 Distributing Ser Distributing) E (SEK Yes SEK 10 Accumulation N/A Hedged N) E (SEK Yes SEK 10 Distributing Ser Distributing) E (CHF) No CHF 10 Accumulation N/A E (CHF) Distributing) E (CHF No CHF 10 Distributing Ser Distributing) E (CHF Yes CHF 10 Accumulation N/A Distributing) E (CHF Yes CHF 10 Distributing Ser CHF 10 DISTRIBUTION DISTRIBU	/A	0.40%
(SEK) No SEK 10 Distributing Ser Distributing) E (SEK Yes SEK 10 Accumulation N/A Hedged N) E (SEK Yes SEK 10 Distributing Ser Hedged N Distributing) E (CHF) No CHF 10 Accumulation N/A E (CHF) No CHF 10 Distributing Ser Distributing) E (CHF) Yes CHF 10 Distributing Ser Hedged N Distributing Ser CHF 10 Distributin	emi-Annually	0.40%
E (SEK Distributing) E (SEK Yes SEK 10 Accumulation N/A Hedged N) E (SEK Yes SEK 10 Distributing Ser Hedged N) E (SEK Yes SEK 10 Distributing Ser Hedged N Distributing) E (CHF) No CHF 10 Accumulation N/A E (CHF) Distributing) E (CHF No CHF 10 Distributing Ser Distributing) E (CHF Yes CHF 10 Accumulation N/A Hedged N) E (CHF Yes CHF 10 Distributing Ser Hedged N Distributing) E (Australian Dollar) E No AU \$10 Distributing Ser (Australian Dollar Distributing) E (Australian Dollar Hedged N) Distributing) E Yes AU \$10 Distributing Ser (Australian Dollar Hedged N) Distributing) E Yes AU \$10 Distributing Ser (Australian Dollar Hedged N) Distributing) E Yes AU \$10 Distributing Ser (Australian Dollar Hedged N) Distributing)	/A	0.40%
E (SEK Hedged N) E (SEK Yes SEK 10 Distributing Ser Hedged N Distributing) E (CHF) No CHF 10 Accumulation N/A E (CHF) No CHF 10 Distributing Ser Distributing) E (CHF No CHF 10 Distributing Ser Distributing) E (CHF Yes CHF 10 Distributing Ser Hedged N) E (CHF Yes CHF 10 Distributing Ser Hedged N Distributing) E (Australian Dollar) E (Australian Dollar Distributing) E (Australian Dollar Hedged N) E (Australian Dollar Hedged P) E (Australian Dollar Hedged N) Distributing) E (Australian Dollar Hedged N Distributing) E (Australian Dollar Hedged N Distributing)	emi-Annually	0.40%
E (SEK Hedged N Distributing) E (CHF) No CHF 10 Accumulation N/A E (CHF No CHF 10 Distributing) E (CHF No CHF 10 Distributing) E (CHF Yes CHF 10 Accumulation N/A Hedged N) E (CHF Yes CHF 10 Distributing Ser Hedged N Distributing) E No AU \$10 Accumulation N/A (Australian Dollar Distributing) E No AU \$10 Distributing Ser (Australian Dollar Dollar Hedged N) E Yes AU \$10 Accumulation N/A (Australian Dollar Hedged N) E Yes AU \$10 Accumulation N/A (Australian Dollar Hedged N) E (Australian Dollar Hedged N) E (Australian Dollar Hedged P) E (Australian Dollar Hedged N Distributing) E Yes AU \$10 Distributing Ser (Australian Dollar Hedged N Distributing) E (Australian Dollar Hedged N Distributing)	/A	0.40%
E (CHF) No CHF 10 Accumulation N/A E (CHF No CHF 10 Distributing Ser Distributing) E (CHF Yes CHF 10 Accumulation N/A Hedged N) E (CHF Yes CHF 10 Distributing Ser Hedged N Distributing) E (Australian Dollar) E No AU \$10 Accumulation N/A (Australian Dollar Distributing) E Yes AU \$10 Distributing Ser (Australian Dollar Hedged N) E Yes AU \$10 Accumulation N/A (Australian Dollar Hedged N) E Yes AU \$10 Accumulation N/A (Australian Dollar Hedged P) E Yes AU \$10 Distributing Ser (Australian Dollar Hedged N Distributing) E Yes AU \$10 Distributing Ser (Australian Dollar Hedged N Distributing) E Yes AU \$10 Distributing Ser	emi-Annually	0.40%
E (CHF Distributing) E (CHF Yes CHF 10 Accumulation N/A Hedged N) E (CHF Yes CHF 10 Distributing Ser CHF 10 Accumulation N/A Hedged N Distributing) E (CHF Yes CHF 10 Distributing Ser CHF 10 Distr	/A	0.40%
E (CHF Hedged N) E (CHF Hedged N) E (CHF Hedged N Distributing) E Yes AU \$10 Accumulation N/A Distributing Ser (Australian Dollar Distributing) E Yes AU \$10 Accumulation N/A Accumulation N/	emi-Annually	0.40%
E (CHF Hedged N Distributing) E Yes AU \$10 Accumulation N/A (Australian Dollar) E No AU \$10 Distributing Ser (Australian Dollar Distributing) E Yes AU \$10 Accumulation N/A (Australian Dollar Hedged N) E Yes AU \$10 Accumulation N/A (Australian Dollar Hedged N) E Yes AU \$10 Accumulation N/A (Australian Dollar Hedged P) E Yes AU \$10 Distributing Ser (Australian Dollar Hedged N) E (Australian Dollar Hedged N) E (Australian Dollar Hedged N Distributing) E Yes AU \$10 Distributing Ser (Australian Dollar Hedged N Distributing) E Yes AU \$10 Distributing Ser (Australian Dollar Hedged N Distributing)	/A	0.40%
E (Australian Dollar) E No AU \$10 Distributing Ser (Australian Dollar Distributing) E Yes AU \$10 Distributing Ser (Australian Dollar Hedged N) E Yes AU \$10 Accumulation N/A (Australian Dollar Hedged P) E Yes AU \$10 Accumulation N/A (Australian Dollar Hedged P) E Yes AU \$10 Distributing Ser (Australian Dollar Hedged N) E Yes AU \$10 Distributing Ser (Australian Dollar Hedged N) Distributing) E Yes AU \$10 Distributing Ser (Australian Dollar Hedged N) Distributing)	emi-Annually	0.40%
(Australian Dollar Distributing) E Yes AU \$10 Accumulation N/A (Australian Dollar Hedged N) E Yes AU \$10 Accumulation N/A (Australian Dollar Hedged P) E Yes AU \$10 Distributing Ser (Australian Dollar Hedged N Distributing) E Yes AU \$10 Distributing Ser (Australian Dollar Hedged N Distributing)	/A	0.40%
(Australian Dollar Hedged N) E Yes AU \$10 Accumulation N/A (Australian Dollar Hedged P) E Yes AU \$10 Distributing Ser (Australian Dollar Hedged N Distributing) E Yes AU \$10 Distributing Ser	emi-Annually	0.40%
(Australian Dollar Hedged P) E Yes AU \$10 Distributing Ser (Australian Dollar Hedged N Distributing) E Yes AU \$10 Distributing Ser (Australian	/A	0.40%
E Yes AU \$10 Distributing Ser (Australian Dollar Hedged N Distributing) E Yes AU \$10 Distributing Ser (Australian	/A	0.40%
E Yes AU \$10 Distributing Ser (Australian	emi-Annually	0.40%
Hedged P Distributing)	emi-Annually	0.40%
E No HK\$ 100 Accumulation N/A (Hong Kong	/A	0.40%

Name of Funds		Hedged Currency Class	Initial Offer Price	Distributing Policy	Distribution Frequency	Investment Management fee per annum
	Dollar)					
	E (Hong Kong Dollar	No	HK\$ 100	Distributing	Semi-Annually	0.40%
	Distributing) E	Yes	HK\$ 100	Accumulation	N/A	0.40%
	(Hong Kong Dollar Hedged N)					
	E (Hong Kong Dollar Hedged P)	Yes	HK\$ 100	Accumulation	N/A	0.40%
	E (Hong Kong Dollar Hedged P	Yes	HK\$ 100	Distributing	Semi-Annually	0.40%
	Distributing) E (Renminbi)	No	RMB 100	Accumulation	N/A	0.40%
	E (Renminbi Distributing)	No	RMB 100	Distributing	Semi-Annually	0.40%
	E (Renminbi Hedged N)	Yes	RMB 100	Accumulation	N/A	0.40%
	E (Renminbi Hedged P)	Yes	RMB 100	Accumulation	N/A	0.40%
	E (Renminbi Hedged N Distributing)	Yes	RMB 100	Distributing	Semi-Annually	0.40%
	E (Renminbi Hedged P Distributing)	Yes	RMB 100	Distributing	Semi-Annually	0.40%
	E (Singapore Dollar)	No	SG \$10	Accumulation	N/A	0.40%
	E (Singapore Dollar Distributing)	No	SG \$10	Distributing	Semi-Annually	0.40%
	E (Singapore Dollar Hedged N)	Yes	SG \$10	Accumulation	N/A	0.40%
	E (Singapore Dollar Hedged P)	Yes	SG \$10	Accumulation	N/A	0.40%
	E (Singapore Dollar Hedged N Distributing)	Yes	SG \$10	Distributing	Semi-Annually	0.40%
	E (Singapore Dollar Hedged P Distributing)	Yes	SG \$10	Distributing	Semi-Annually	0.40%

Name Funds	of	Class of Shares	Hedged Currency Class	Initial Offer Price	Distributing Policy	Distribution Frequency	Investment Management fee per annum
		Z	No	US \$10	Accumulation	N/A	0.00%
		Z(Distributing)	No	US \$10	Distributing	Semi-Annually	0.00%
		Z (Sterling)	No	+ -	Accumulation	N/A	0.00%
		Z (Sterling Distributing)	No	GBP £10	Distributing	Semi-Annually	0.00%
		Z (Sterling Hedged N Distributing)	Yes	GBP £10	Distributing	Semi-Annually	0.00%
		Z (Sterling Hedged N)	Yes	GBP £10	Accumulation	N/A	0.00%
		Z (Euro)	No		Accumulation	N/A	0.00%
		Z (Euro Distributing)	No	EUR 10	Distributing	Semi-Annually	0.00%
		Z (Euro Hedged N)	Yes	EUR 10	Accumulation	N/A	0.00%
		Z (Euro Hedged N Distributing)	Yes	EUR 10	Distributing	Semi-Annually	0.00%
		Z (SEK)	No	SEK 10	Accumulation	N/A	0.00%
		Z (SEK Distributing)	No	SEK 10	Distributing	Semi-Annually	0.00%
		Z (SEK Hedged N)	Yes	SEK 10	Accumulation	N/A	0.00%
		Z (SEK Hedged N Distributing)	Yes	SEK 10	Distributing	Semi-Annually	0.00%
		Z (CHF)	No	CHF 10	Accumulation	N/A	0.00%
		Z (CHF Distributing)	No	CHF 10	Distributing	Semi-Annually	0.00%
		Z (CHF Hedged N)	Yes	CHF 10	Accumulation	N/A	0.00%
		Z (CHF Hedged N Distributing)	Yes	CHF 10	Distributing	Semi-Annually	0.00%
		Z (Australian Dollar)	Yes	AU \$10	Accumulation	N/A	0.00%
		Z (Australian Dollar Distributing)	No	AU \$10	Distributing	Semi-Annually	0.00%
		Z (Australian Dollar Hedged N)	Yes	AU \$10	Accumulation	N/A	0.00%
		Z (Australian Dollar Hedged P)	Yes	AU \$10	Accumulation	N/A	0.00%
		Z (Australian Dollar Hedged N Distributing)	Yes	AU \$10	Distributing	Semi-Annually	0.00%
		Z (Australian Dollar Hedged P	Yes	AU \$10	Distributing	Semi-Annually	0.00%
		Distributing) Z	No	HK\$ 100	Accumulation	N/A	0.00%

Name Funds	of	Class of Shares	Hedged Currency Class	Initial Offer Price	Distributing Policy	Distribution Frequency	Investment Management fee per annum
		(Hong Kong Dollar)					
		Z (Hong Kong Dollar Distributing)	No	HK\$ 100	Distributing	Semi-Annually	0.00%
		Z (Hong Kong Dollar Hedged N)	Yes	HK\$ 100	Accumulation	N/A	0.00%
		Z (Hong Kong Dollar Hedged P)	Yes	HK\$ 100	Accumulation	N/A	0.00%
		Z (Hong Kong Dollar Hedged P Distributing)	Yes	HK\$ 100	Distributing	Semi-Annually	0.00%
		Z (Renminbi)	No	RMB 100	Accumulation	N/A	0.00%
		Z (Renminbi Distributing)	No	RMB 100	Distributing	Semi-Annually	0.00%
		Z (Renminbi Hedged N)	Yes	RMB 100	Accumulation	N/A	0.00%
		Z (Renminbi Hedged P)	Yes	RMB 100	Accumulation	N/A	0.00%
		Z (Renminbi Hedged N Distributing)	Yes	RMB 100	Distributing	Semi-Annually	0.00%
		Z (Renminbi Hedged P Distributing)	Yes	RMB 100	Distributing	Semi-Annually	0.00%
		Z (Singapore Dollar)	No	SG \$10	Accumulation	N/A	0.00%
		Z (Singapore Dollar Distributing)	No	SG \$10	Distributing	Semi-Annually	0.00%
		Z (Singapore Dollar Hedged N)	Yes	SG \$10	Accumulation	N/A	0.00%
		Z (Singapore Dollar Hedged P)	Yes	SG \$10	Accumulation	N/A	0.00%
		Z (Singapore Dollar Hedged N Distributing)	Yes	SG \$10	Distributing	Semi-Annually	0.00%
		Z (Singapore Dollar Hedged P	Yes	SG \$10	Distributing	Semi-Annually	0.00%

Name Funds	of	Class of Shares	Hedged Currency Class	Initial Offer Price	Distributing Policy	Distribution Frequency	Investment Management fee per annum
		Distributina)					

Name of Funds	Class of Shares	Hedged Currency Class	Initial Offer Price	Distributing Policy	Distribution Frequency	Investment Management fee per annum
First Sentier	I	No	US \$10	Accumulation	N/A	1%
Global Credit	I (Distributing)	No	US \$10	Distributing	Quarterly	1%
Income Fund	I (Monthly Distributing)	No	US \$10	Distributing	Monthly	1%
	I (Distributing)	No	US \$10	Distributing	Semi-Annually	1%
	I (Australian Dollar)	No	AU \$10	Accumulation	N/A	1%
	I (Australian Dollar Distributing)	No	AU \$10	Distributing	Monthly	1%
	I (Australian Dollar Distributing)	No	AU \$10	Distributing	Quarterly	1%
	I (Australian Dollar Distributing)	No	AU \$10	Distributing	Semi-Annually	1%
	I (Australian Dollar Hedged N)	Yes	AU \$10	Accumulation	N/A	1%
	I (Australian Dollar Hedged P)	Yes	AU \$10	Accumulation	N/A	1%
	I (Australian Dollar Hedged N Distributing)	Yes	AU \$10	Distributing	Semi-Annually	1%
	I (Australian Dollar Hedged P Distributing)	Yes	AU \$10	Distributing	Semi-Annually	1%
	I (Renminbi)	No	RMB 100	Accumulation	N/A	1%
	I (Renminbi Distributing)	No	RMB 100	Distributing	Monthly	1%
	I (Renminbi Distributing)	No	RMB 100	Distributing	Quarterly	1%
	I (Renminbi Distributing)	No	RMB 100	Distributing	Semi-Annually	1%
	I (Renminbi Hedged N)	Yes	RMB 100	Accumulation	N/A	1%
	I (Renminbi Hedged P)	Yes	RMB 100	Accumulation	N/A	1%
	I (Renminbi Hedged N Distributing)	Yes	RMB 100	Distributing	Semi-Annually	1%
	Ī	Yes	RMB	Distributing	Semi-Annually	1%

Name Funds	of	Class of Shares	Hedged Currency Class	Initial Offer Price	Distributing Policy	Distribution Frequency	Investment Management fee per annum
		(Renminbi Hedged P Distributing)					
		I (Singapore Dollar)	No	SG \$10	Accumulation	N/A	1%
		I (Singapore Dollar Distributing)	No	SG \$10	Distributing	Monthly	1%
		I (Singapore Dollar Distributing)	No	SG \$10	Distributing	Quarterly	1%
		I (Singapore Dollar Distributing)	Yes	SG \$10	Distributing	Semi-Annually	1%
		I (Singapore Dollar Hedged N)	Yes	SG \$10	Accumulation	N/A	1%
		I (Singapore Dollar Hedged P)	Yes	SG \$10	Accumulation	N/A	1%
		(Singapore Dollar Hedged N Distributing)	Yes	SG \$10	Distributing	Semi-Annually	1%
		I (Singapore Dollar Hedged P Distributing)	Yes	SG \$10	Distributing	Semi-Annually	1%
		I (CHF Hedged N)	Yes	CHF 10	Accumulation	N/A	1%
		I (CHF Hedged N Distributing)	Yes	CHF 10	Distributing	Semi-Annually	1%
		I (Euro Hedged N)	Yes	EUR 10	Accumulation	N/A	1%
		I (Euro Hedged N Distributing)	Yes	EUR 10	Distributing	Quarterly	1%
		I (Sterling Hedged N)	Yes	GBP £10	Accumulation	N/A	1%
		I (Sterling Hedged N Distributing)	Yes	GBP £10	Distributing	Quarterly	1%
		 (Manthh)	No	US \$10	Accumulation	N/A	0.5%
		III (Monthly Distributing)	No	US \$10	Distributing	Monthly	0.5%
		III (Distributing)	No	US \$10	Distributing	Quarterly	0.5%
		III (Distributing)	No		Distributing	Semi-Annually	0.5%
		III (Australian Dollar)	No	AU \$10	Accumulation	N/A	0.5%
		III	No	AU \$10	Distributing	Monthly	0.5%

Name of Funds	Class of Shares	Hedged Currency Class	Initial Offer Price	Distributing Policy	Distribution Frequency	Investment Management fee per annum
	(Australian Dollar					
	Distributing)					
	III	No	AU \$10	Distributing	Quarterly	0.5%
	(Australian Dollar Distributing)					
	III (Australian Dollar Distributing)	No	AU \$10	Distributing	Semi-Annually	0.5%
	III (Australian Dollar Hedged N)	Yes	AU \$10	Accumulation	N/A	0.5%
	III (Australian Dollar Hedged P)	Yes	AU \$10	Accumulation	N/A	0.5%
	(Australian Dollar Hedged N Distributing)	Yes	AU \$10	Distributing	Semi-Annually	0.5%
	III (Australian Dollar Hedged P Distributing)	Yes	AU \$10	Distributing	Semi-Annually	0.5%
	III (Renminbi)	No	RMB 100	Accumulation	N/A	0.5%
	III (Renminbi Distributing)	No	RMB 100	Distributing	Monthly	0.5%
	III (Renminbi Distributing)	No	RMB 100	Distributing	Quarterly	0.5%
	III Renminbi Distributing)	No	RMB 100	Distributing	Semi-Annually	0.5%
	III (Renminbi Hedged N)	Yes	RMB 100	Accumulation	N/A	0.5%
	III (Renminbi Hedged P)	Yes	RMB 100	Accumulation	N/A	0.5%
	III (Renminbi Hedged N Distributing)	Yes	RMB 100	Distributing	Semi-Annually	0.5%
	III (Renminbi Hedged P Distributing)	Yes	RMB 100	Distributing	Semi-Annually	0.5%
	III (Singapore Dollar)	No	SG \$10	Accumulation	N/A	0.5%
	III (Singapore Dollar Distributing)	No	SG \$10	Distributing	Monthly	0.5%
	III	No	SG \$10	Distributing	Quarterly	0.5%

Name o Funds	Class of f Shares	Hedged Currency Class	Initial Offer Price	Distributing Policy	Distribution Frequency	Investment Management fee per annum
	(Singapore Dollar Distributing)					
	III (Singapore Dollar Distributing)	Yes	SG \$10	Distributing	Semi-Annually	0.5%
	III (Singapore Dollar Hedged N)	Yes	SG \$10	Accumulation	N/A	0.5%
	III (Singapore Dollar Hedged P)	Yes	SG \$10	Accumulation	N/A	0.5%
	III (Singapore Dollar Hedged N Distributing)	Yes	SG \$10	Distributing	Semi-Annually	0.5%
	III (Singapore Dollar Hedged P Distributing)	Yes	SG \$10	Distributing	Semi-Annually	0.5%
	III (Euro Hedged N)	Yes	EUR 10	Accumulation	N/A	0.5%
	III (Euro Hedged N Distributing)	Yes	EUR 10	Distributing	Quarterly	0.5%
	III (Sterling Hedged N)	Yes	GBP £10	Accumulation	N/A	0.5%
	III (Sterling Hedged N Distributing)	Yes	GBP £10	Distributing	Quarterly	0.5%
	V (Distributing).	No		Distributing	Quarterly	0%
	VI	No	US \$10	Accumulation	N/A	0.50%
	VI (Distributing)	No	US \$10	Distributing	Semi-Annually	0.50%
	VI (CHF Hedged N)	Yes	CHF 10	Accumulation	N/A	0.50%
	VI (CHF Hedged N Distributing)	Yes	CHF 10	Distributing	Semi-Annually	0.50%
	VI (Euro Hedged N)	Yes	EUR 10	Accumulation	N/A	0.50%
	VI (Euro Hedged N Distributing)	Yes	EUR 10	Distributing	Semi-Annually	0.50%
	VI (Sterling Hedged N)	Yes	GBP £10	Accumulation	N/A	0.50%
	VI (Sterling Hedged N Distributing)	Yes	GBP £10	Distributing	Semi-Annually	0.50%

Name of Funds	Class of Shares	Hedged Currency Class	Initial Offer Price	Distributing Policy	Distribution Frequency	Investment Management fee per annum
First Sentier	I	No	US \$10	Accumulation	N/A	1%
US High Yield Bond Fund	l (Distributing)	No	US \$10	Distributing	Monthly	1%
	l (Distributing)	No	US \$10	Distributing	Quarterly	1%
	l (Distributing)	No	US \$10	Distributing	Semi-Annually	1%
	l (Australian Dollar)	No	AU \$10	Accumulation	N/A	1%
	l (Australian Dollar Distributing)	No	AU \$10	Distributing	Monthly	1%
	l (Australian Dollar Distributing)	No	AU \$10	Distributing	Quarterly	1%
	I (Australian Dollar Distributing)	No	AU \$10	Distributing	Semi-Annually	1%
	I (Australian Dollar Hedged N)	Yes	AU \$10	Accumulation	N/A	1%
	I (Australian Dollar Hedged P)	Yes	AU \$10	Accumulation	N/A	1%
	(Australian Dollar Hedged N Distributing)	Yes	AU \$10	Distributing	Monthly	1%
	I (Australian Dollar Hedged P Distributing)	Yes	AU \$10	Distributing	Monthly	1%
	I (Australian Dollar Hedged N Distributing)	Yes	AU \$10	Distributing	Semi-Annually	1%
	I (Australian Dollar Hedged P Distributing)	Yes	AU \$10	Distributing	Semi-Annually	1%
	I (Hong Kong Dollar)	No	HK \$100	Accumulation	N/A	1%
	l (Hong Kong Dollar Distributing)	No	HK \$100	Distributing	Monthly	1%
	I (Hong Kong Dollar Distributing)	No	HK \$100	Distributing	Quarterly	1%

Name Funds	of	Class of Shares	Hedged Currency Class	Initial Offer Price	Distributing Policy	Distribution Frequency	Investment Management fee per annum
		I (Hong Kong Dollar Distributing)	No	HK \$100	Distributing	Semi-Annually	1%
		I (Yen)	No	JPY 1,000	Accumulation	N/A	1%
		I (Yen Distributing)	No	JPY 1,000	Distributing	Monthly	1%
		I (Yen Distributing)	No	JPY 1,000	Distributing	Quarterly	1%
		I (Yen Distributing)	No	JPY 1,000	Distributing	Semi-Annually	1%
		I (Yen Hedged N)	Yes	JPY 1,000	Accumulation	N/A	1%
		I (Yen Hedged P)	Yes	JPY 1,000	Accumulation	N/A	1%
		I (Yen Hedged N Distributing)	Yes	JPY 1,000	Distributing	Semi-Annually	1%
		I (Yen Hedged P Distributing)	Yes	JPY 1,000	Distributing	Semi-Annually	1%
		(Renminbi)	No	RMB 100	Accumulation	N/A	1%
		I (Renminbi Distributing)	No	RMB 100	Distributing	Monthly	1%
		I (Renminbi Distributing)	No	RMB 100	Distributing	Quarterly	1%
		I (Renminbi Distributing)	No	RMB 100	Distributing	Semi-Annually	1%
		I (Renminbi Hedged N)	Yes	RMB 100	Accumulation	N/A	1%
		I (Renminbi Hedged P)	Yes	RMB 100	Accumulation	N/A	1%
		I (Renminbi Hedged N Distributing)	Yes	RMB 100	Distributing	Semi-Annually	1%
		I (Renminbi Hedged P Distributing)	Yes	RMB 100	Distributing	Semi-Annually	1%
		I (Singapore Dollar)	No	SG \$10	Accumulation	N/A	1%
		I (Singapore Dollar Distributing)	No	SG \$10	Distributing	Monthly	1%
		I	No	SG \$10	Distributing	Quarterly	1%

Name of Funds	Class of Shares	Hedged Currency Class	Initial Offer Price	Distributing Policy	Distribution Frequency	Investment Management fee per annum
	(Singapore Dollar Distributing)					
	I (Singapore Dollar Distributing)	No	SG \$10	Distributing	Semi-Annually	1%
	I (Singapore Dollar Hedged N)	Yes	SG \$10	Accumulation	N/A	1%
	I (Singapore Dollar Hedged P)	Yes	SG \$10	Accumulation	N/A	1%
	(Singapore Dollar Hedged N Distributing)	Yes	SG \$10	Distributing	Semi-Annually	1%
	I (Singapore Dollar Hedged P Distributing)	Yes	SG \$10	Distributing	Semi-Annually	1%
	I (CHF Hedged N)	Yes	CHF 10	Accumulation	N/A	1%
	I (CHF Hedged N Distributing)	Yes	CHF 10	Distributing	Semi-Annually	1%
	I (Euro Hedged N)	Yes	EUR 10	Accumulation	N/A	1%
	I (Euro Hedged N Distributing)	Yes	EUR 10	Distributing	Semi-Annually	1%
	I (SEK Hedged N)	Yes	SEK 10	Accumulation	N/A	1%
	I (SEK Hedged N Distributing)	Yes	SEK 10	Distributing	Semi-Annually	1%
	III	No	US \$10	Accumulation	N/A	0.5%
	III (Distributing)	No	US \$10	Distributing	Monthly	0.5%
	III (Distributing)	No	US \$10	Distributing	Quarterly	0.5%
	III (Distributing)	No	US \$10	Distributing	Semi-Annually	0.5%
	III (Australian Dollar)	No	AU \$10	Accumulation	N/A	0.5%
	III (Australian Dollar Distributing)	No	AU \$10	Distributing	Monthly	0.5%
	III (Australian Dollar Distributing)	No	AU \$10	Distributing	Quarterly	0.5%
	III (Australian Dollar Distributing)	No	AU \$10	Distributing	Semi-Annually	0.5%
	III (Australian	Yes	AU \$10	Accumulation	N/A	0.5%

Name Funds	of	Class of Shares	Hedged Currency Class	Initial Offer Price	Distributing Policy	Distribution Frequency	Investment Management fee per annum
		Dollar Hedged N)					
		III (Australian Dollar Hedged P)	Yes	AU \$10	Accumulation	N/A	0.5%
		III (Australian Dollar Hedged N Distributing)	Yes	AU \$10	Distributing	Monthly	0.5%
		III (Australian Dollar Hedged P Distributing)	Yes	AU \$10	Distributing	Monthly	0.5%
		III (Australian Dollar Hedged N Distributing)	Yes	AU \$10	Distributing	Semi-Annually	0.5%
		III (Australian Dollar Hedged P Distributing)	Yes	AU \$10	Distributing	Semi-Annually	0.5%
		III (Hong Kong Dollar)	No	HK \$100	Accumulation	N/A	0.5%
		III (Hong Kong Dollar Monthly Distributing)	No	HK \$100	Distributing	Monthly	0.5%
		III (Hong Kong Dollar Distributing)	No	HK \$100	Distributing	Quarterly	0.5%
		III (Hong Kong Dollar Distributing)	No	HK \$100	Distributing	Semi-Annually	0.5%
		III (Yen)	No	JPY 1,000	Accumulation	N/A	0.5%
		III (Yen Distributing)	No	JPY 1,000	Distributing	Monthly	0.5%
		III (Yen Distributing)	No	JPY 1,000	Distributing	Quarterly	0.5%
		III (Yen Distributing)	No	JPY 1,000	Distributing	Semi-Annually	0.5%
		III (Yen Hedged N)	Yes	JPY 1,000	Accumulation	N/A	0.5%
		III (Yen Hedged P)	Yes	JPY 1,000	Accumulation	N/A	0.5%
		III (Yen Hedged N Distributing)	Yes	JPY 1,000	Distributing	Semi-Annually	0.5%

Name of Funds	Class of Shares	Hedged Currency Class	Initial Offer Price	Distributing Policy	Distribution Frequency	Investment Management fee per annum
	III (Yen Hedged P Distributing)	Yes	JPY 1,000	Distributing	Semi-Annually	0.5%
	III (Renminbi)	No	RMB 100	Accumulation	N/A	0.5%
	III (Renminbi Distributing)	No	RMB 100	Distributing	Monthly	0.5%
	III (Renminbi Distributing)	No	RMB 100	Distributing	Quarterly	0.5%
	III Renminbi Distributing)	No	RMB 100	Distributing	Semi-Annually	0.5%
	III (Renminbi Hedged N)	Yes	RMB 100	Accumulation	N/A	0.5%
	III (Renminbi Hedged P)	Yes	RMB 100	Accumulation	N/A	0.5%
	III (Renminbi Hedged N Distributing)	Yes	RMB 100	Distributing	Semi-Annually	0.5%
	III (Renminbi Hedged P Distributing)	Yes	RMB 100	Distributing	Semi-Annually	0.5%
	III (Singapore Dollar)	No	SG \$10	Accumulation	N/A	0.5%
	III (Singapore Dollar Distributing)	No	SG \$10	Distributing	Monthly	0.5%
	III (Singapore Dollar Distributing)	No	SG \$10	Distributing	Quarterly	0.5%
	III (Singapore Dollar Distributing)	No	SG \$10	Distributing	Semi-Annually	0.5%
	III (Singapore Dollar Hedged N)	Yes	SG \$10	Accumulation	N/A	0.5%
	III (Singapore Dollar Hedged P)	Yes	SG \$10	Accumulation	N/A	0.5%
	III (Singapore Dollar Hedged N Distributing)	Yes	SG \$10	Distributing	Semi-Annually	0.5%
	III (Singapore Dollar Hedged P Distributing)	Yes	SG \$10	Distributing	Semi-Annually	0.5%
	VI	No	US \$10	Accumulation	N/A	0.5%

Name of Funds	of	Class of Shares	Hedged Currency Class	Initial Offer Price	Distributing Policy	Distribution Frequency	Investment Management fee per annum
		VI (Distributing)	No	US \$10	Distributing	Semi-Annually	0.5%
	•	VI (CHF Hedged N)	Yes	CHF 10	Accumulation	N/A	0.5%
	•	VI (CHF Hedged N Distributing)	Yes	CHF 10	Distributing	Semi-Annually	0.5%
		VI (Euro Hedged N)	Yes	EUR 10	Accumulation	N/A	0.5%
	•	VI (Euro Hedged N Distributing)	Yes	EUR 10	Distributing	Semi-Annually	0.5%
		VI (SEK Hedged N)	Yes	SEK 10	Accumulation	N/A	0.5%
	•	VI (SEK Hedged N Distributing)	Yes	SEK 10	Distributing	Semi-Annually	0.5%
		VI (Sterling Hedged N)	Yes	GBP £10	Accumulation	N/A	0.5%
	•	VI (Sterling Hedged N Distributing)	Yes	GBP £10	Distributing	Semi-Annually	0.5%
		E	No		Accumulation	N/A	0.30%
	•	E (Distributing)	No	US \$10	Distributing	Semi-Annually	0.30%
	•	E (Sterling)	No	GBP £10	Accumulation	N/A	0.30%
	•	E (Sterling Distributing)	No	GBP £10	Distributing	Semi-Annually	0.30%
	-	E (Sterling Hedged N Distributing)	Yes	GBP £10	Distributing	Semi-Annually	0.30%
	•	E (Sterling Hedged N)	Yes	GBP £10	Accumulation	N/A	0.30%
	•	E (Euro)	No	EUR 10	Accumulation	N/A	0.30%
	ŀ	E (Euro Distributing)	No	EUR 10	Distributing	Semi-Annually	0.30%
	ŀ	E (Euro Hedged N)	Yes	EUR 10	Accumulation	N/A	0.30%
	•	E (Euro Hedged N Distributing)	Yes	EUR 10	Distributing	Semi-Annually	0.30%
	-	E (SEK)	No	SEK 10	Accumulation	N/A	0.30%
	ŀ	E (SEK Distributing)	No	SEK 10	Distributing	Semi-Annually	0.30%
	}	E (SEK Hedged N)	Yes	SEK 10	Accumulation	N/A	0.30%
	-	E (SEK Hedged N Distributing)	Yes	SEK 10	Distributing	Semi-Annually	0.30%
	j	E (CHF)	No	CHF 10	Accumulation	N/A	0.30%
		E (CHF Distributing)	No	CHF 10	Distributing	Semi-Annually	0.30%

Name Funds	of	Class of Shares	Hedged Currency Class	Initial Offer Price	Distributing Policy	Distribution Frequency	Investment Management fee per annum
		E (CHF Hedged N)	Yes	CHF 10	Accumulation	N/A	0.30%
		E (CHF Hedged N Distributing)	Yes	CHF 10	Distributing	Semi-Annually	0.30%
		E (Australian Dollar)	Yes	AU \$10	Accumulation	N/A	0.30%
		E (Australian Dollar Distributing)	No	AU \$10	Distributing	Semi-Annually	0.30%
		E (Australian Dollar Hedged N)	Yes	AU \$10	Accumulation	N/A	0.30%
		E (Australian Dollar Hedged P)	Yes	AU \$10	Accumulation	N/A	0.30%
		E (Australian Dollar Hedged N Distributing)	Yes	AU \$10	Distributing	Semi-Annually	0.30%
		E (Australian Dollar Hedged P Distributing)	Yes	AU \$10	Distributing	Semi-Annually	0.30%
		E (Hong Kong Dollar)	No	HK\$ 100	Accumulation	N/A	0.30%
		E (Hong Kong Dollar Distributing)	No	HK\$ 100	Distributing	Semi-Annually	0.30%
		E (Hong Kong Dollar Hedged N)	Yes	HK\$ 100	Accumulation	N/A	0.30%
		E (Hong Kong Dollar Hedged	Yes	HK\$ 100	Accumulation	N/A	0.30%
		P) E (Hong Kong Dollar Hedged P Distributing)	Yes	HK\$ 100	Distributing	Semi-Annually	0.30%
		E (Renminbi)	No	RMB 100	Accumulation	N/A	0.30%
		E (Renminbi Distributing)	No	RMB 100	Distributing	Semi-Annually	0.30%
		E (Renminbi Hedged N)	Yes	RMB 100	Accumulation	N/A	0.30%
		E (Renminbi Hedged P)	Yes	RMB 100	Accumulation	N/A	0.30%

Name o Funds	Class of Shares	Hedged Currency Class	Initial Offer Price	Distributing Policy	Distribution Frequency	Investment Management fee per annum
	E (Renminb Hedged N Distributing	g)	RMB 100	Distributing	Semi-Annually	0.30%
	E (Renminb Hedged F Distributing)	RMB 100	Distributing	Semi-Annually	0.30%
	E (Singapor Dollar)	No	SG \$10	Accumulation	N/A	0.30%
	E (Singapor Dollar Distributing		SG \$10	Distributing	Semi-Annually	0.30%
	E (Singapor Dollar Hedg N)	Yes e	SG \$10	Accumulation	N/A	0.30%
	E (Singapor Dollar Hedg P)		SG \$10	Accumulation	N/A	0.30%
	É (Singapor Dollar Hedg N Distributii	jed	SG \$10	Distributing	Semi-Annually	0.30%
	E (Singapor Dollar Hedg P Distributir	Yes e led	SG \$10	Distributing	Semi-Annually	0.30%
	Z	No	US \$10	Accumulation	N/A	0.00%
	Z(Distributin	ng) No	US \$10	Distributing	Semi-Annually	0.00%
	Z (Sterling	j) No	EUR 10	Accumulation	N/A	0.00%
	Z (Sterling Distributing		GBP £10	Distributing	Semi-Annually	0.00%
	Z (Sterling Hedged N Distributing	Ĭ	GBP £10	Distributing	Semi-Annually	0.00%
	Z (Sterling Hedged N		GBP £10	Accumulation	N/A	0.00%
	Z (Euro)	No	EUR 10	Accumulation	N/A	0.00%
	Z (Euro Distributing	No	EUR 10	Distributing	Semi-Annually	0.00%
	Z (Euro Hedged N	Yes	EUR 10	Accumulation	N/A	0.00%
	Z (Euro Hedged N	Yes	EUR 10	Distributing	Semi-Annually	0.00%
	Z (SEK)	No	SEK 10	Accumulation	N/A	0.00%
	Z (SEK Distributing	No g)	SEK 10	Distributing	Semi-Annually	0.00%
	Z (SEK Hedged N	Yes	SEK 10	Accumulation	N/A	0.00%

Name Funds	of	Class of Shares	Hedged Currency Class	Initial Offer Price	Distributing Policy	Distribution Frequency	Investment Management fee per annum
		Z (SEK Hedged N Distributing)	Yes	SEK 10	Distributing	Semi-Annually	0.00%
		Z (CHF)	No	CHF 10	Accumulation	N/A	0.00%
		Z (CHF Distributing)	No	CHF 10	Distributing	Semi-Annually	0.00%
		Z (CHF Hedged N)	Yes	CHF 10	Accumulation	N/A	0.00%
		Z (CHF Hedged N Distributing)	Yes	CHF 10	Distributing	Semi-Annually	0.00%
		Z (Australian Dollar)	Yes	AU \$10	Accumulation	N/A	0.00%
		Z (Australian Dollar Distributing)	No	AU \$10	Distributing	Semi-Annually	0.00%
		Z (Australian Dollar Hedged N)	Yes	AU \$10	Accumulation	N/A	0.00%
		Z (Australian Dollar Hedged P)	Yes	AU \$10	Accumulation	N/A	0.00%
		Z (Australian Dollar Hedged N Distributing)	Yes	AU \$10	Distributing	Semi-Annually	0.00%
		Z (Australian Dollar Hedged P Distributing)	Yes	AU \$10	Distributing	Semi-Annually	0.00%
		Z (Hong Kong Dollar)	No	HK\$ 100	Accumulation	N/A	0.00%
		Z (Hong Kong Dollar Distributing)	No	HK\$ 100	Distributing	Semi-Annually	0.00%
		Z (Hong Kong Dollar Hedged	Yes	HK\$ 100	Accumulation	N/A	0.00%
		N) Z (Hong Kong Dollar Hedged P)	Yes	HK\$ 100	Accumulation	N/A	0.00%
		Z (Hong Kong Dollar Hedged P Distributing)	Yes	HK\$ 100	Distributing	Semi-Annually	0.00%
		Z (Renminbi)	No	RMB 100	Accumulation	N/A	0.00%
		Z	No	RMB 100	Distributing	Semi-Annually	0.00%

Name of Funds	Class of Shares	Hedged Currency Class	Initial Offer Price	Distributing Policy	Distribution Frequency	Investment Management fee per annum
	(Renminbi Distributing)					
	Z (Renminbi Hedged N)	Yes	RMB 100	Accumulation	N/A	0.00%
	Z (Renminbi Hedged P)	Yes	RMB 100	Accumulation	N/A	0.00%
	Z (Renminbi Hedged N Distributing)	Yes	RMB 100	Distributing	Semi-Annually	0.00%
	Z (Renminbi Hedged P Distributing)	Yes	RMB 100	Distributing	Semi-Annually	0.00%
	Z (Singapore Dollar)	No	SG \$10	Accumulation	N/A	0.00%
	Z (Singapore Dollar Distributing)	No	SG \$10	Distributing	Semi-Annually	0.00%
	Z (Singapore Dollar Hedged	Yes	SG \$10	Accumulation	N/A	0.00%
	N) Z (Singapore Dollar Hedged P)	Yes	SG \$10	Accumulation	N/A	0.00%
	Z (Singapore Dollar Hedged N Distributing)	Yes	SG \$10	Distributing	Semi-Annually	0.00%
	Z (Singapore Dollar Hedged P Distributing)	Yes	SG \$10	Distributing	Semi-Annually	0.00%

Name of Funds	Class of Shares	Hedged Currency Class	Initial Offer Price	Distributing Policy	Distribution Frequency	Investment Management fee per annum
First Sentier	I	No	US \$10	Accumulation	N/A	1%
US High Yield Quality Bond	l (Distributing)	No	US \$10	Distributing	Monthly	1%
Fund	l (Distributing)	No	US \$10	Distributing	Quarterly	1%
	I (Distributing)	No	US \$10	Distributing	Semi-Annually	1%
	l (Australian Dollar)	No	AU \$10	Accumulation	N/A	1%
	l (Australian Dollar Distributing)	No	AU \$10	Distributing	Monthly	1%
	l (Australian Dollar Distributing)	No	AU \$10	Distributing	Quarterly	1%
	l (Australian Dollar Distributing)	No	AU \$10	Distributing	Semi-Annually	1%
	I (Australian Dollar Hedged N)	Yes	AU \$10	Accumulation	N/A	1%
	I (Australian Dollar Hedged P)	Yes	AU \$10	Accumulation	N/A	1%
	I (Australian Dollar Hedged N Distributing)	Yes	AU \$10	Distributing	Monthly	1%
	I (Australian Dollar Hedged P Distributing)	Yes	AU \$10	Distributing	Monthly	1%
	I (Australian Dollar Hedged N Distributing)	Yes	AU \$10	Distributing	Semi-Annually	1%
	I (Australian Dollar Hedged P Distributing)	Yes	AU \$10	Distributing	Semi-Annually	1%
	I (Hong Kong Dollar)	No	HK \$100	Accumulation	N/A	1%
	I (Hong Kong Dollar Distributing)	No	HK \$100	Distributing	Monthly	1%
	I (Hong Kong Dollar Distributing)	No	HK \$100	Distributing	Quarterly	1%

Name of Funds	Class of Shares	Hedged Currency Class	Initial Offer Price	Distributing Policy	Distribution Frequency	Investment Management fee per annum
	I (Hong Kong Dollar Distributing)	No	HK \$100	Distributing	Semi-Annually	1%
	I (Yen)	No	JPY 1,000	Accumulation	N/A	1%
	I (Yen Distributing)	No	JPY 1,000	Distributing	Monthly	1%
	I (Yen Distributing)	No	JPY 1,000	Distributing	Quarterly	1%
	I (Yen Distributing)	No	JPY 1,000	Distributing	Semi-Annually	1%
	I (Yen Hedged N)	Yes	JPY 1,000	Accumulation	N/A	1%
	I (Yen Hedged P)	Yes	JPY 1,000	Accumulation	N/A	1%
	I (Yen Hedged N Distributing)	Yes	JPY 1,000	Distributing	Semi-Annually	1%
	I (Yen Hedged P Distributing)	Yes	JPY 1,000	Distributing	Semi-Annually	1%
	I (Renminbi)	No	RMB 100	Accumulation	N/A	1%
	I (Renminbi Distributing)	No	RMB 100	Distributing	Monthly	1%
	I (Renminbi Distributing)	No	RMB 100	Distributing	Quarterly	1%
	I (Renminbi Distributing)	No	RMB 100	Distributing	Semi-Annually	1%
	I (Renminbi Hedged N)	Yes	RMB 100	Accumulation	N/A	1%
	(Renminbi Hedged P)	Yes	RMB 100	Accumulation	N/A	1%
	I (Renminbi Hedged N Distributing)	Yes	RMB 100	Distributing	Semi-Annually	1%
	I (Renminbi Hedged P Distributing)	Yes	RMB 100	Distributing	Semi-Annually	1%
	I (Singapore Dollar)	No	SG \$10	Accumulation	N/A	1%
	(Singapore Dollar Distributing)	No	SG \$10	Distributing	Monthly	1%
	I	No	SG \$10	Distributing	Quarterly	1%

(Singapore Dollar Distributing) I (Singapore Dollar Distributing) I (Singapore	No	SG \$10	Distributing		
I (Singapore Dollar Distributing) I (Singapore		SG \$10	Dietributies	i .	
I (Singapore			Distributing	Semi-Annually	1%
Dollar Hedged N)	Yes	SG \$10	Accumulation	N/A	1%
l (Singapore Dollar Hedged P)	Yes	SG \$10	Accumulation	N/A	1%
(Singapore Dollar Hedged N Distributing)	Yes	SG \$10	Distributing	Semi-Annually	1%
I (Singapore Dollar Hedged P Distributing)	Yes	SG \$10	Distributing	Semi-Annually	1%
I (CHF Hedged N)	Yes	CHF 10	Accumulation	N/A	1%
I (CHF Hedged N Distributing)	Yes	CHF 10	Distributing	Semi-Annually	1%
I (Euro Hedged N)	Yes	EUR 10	Accumulation	N/A	1%
I (Euro Hedged N Distributing)	Yes	EUR 10	Distributing	Semi-Annually	1%
I (SEK Hedged N)	Yes	SEK 10	Accumulation	N/A	1%
I (SEK Hedged N Distributing)	Yes	SEK 10	Distributing	Semi-Annually	1%
III	No		Accumulation	N/A	0.5%
III (Distributing)	No	US \$10	Distributing	Monthly	0.5%
III (Distributing)	No	US \$10	Distributing	Quarterly	0.5%
III (Distributing)	No	US \$10	Distributing	Semi-Annually	0.5%
III (Australian Dollar)	No	AU \$10	Accumulation	N/A	0.5%
III (Australian Dollar Distributing)	No	AU \$10	Distributing	Monthly	0.5%
III (Australian Dollar Distributing)	No	AU \$10	Distributing	Quarterly	0.5%
III (Australian Dollar Distributing)	No	AU \$10	Distributing	Semi-Annually	0.5%
III (Australian	Yes	AU \$10	Accumulation	N/A	0.5%

Name Funds	of	Class of Shares	Hedged Currency Class	Initial Offer Price	Distributing Policy	Distribution Frequency	Investment Management fee per annum
		Dollar Hedged N)					
		III (Australian Dollar Hedged P)	Yes	AU \$10	Accumulation	N/A	0.5%
		III (Australian Dollar Hedged N Distributing)	Yes	AU \$10	Distributing	Monthly	0.5%
		III (Australian Dollar Hedged P Distributing)	Yes	AU \$10	Distributing	Monthly	0.5%
		III (Australian Dollar Hedged N Distributing)	Yes	AU \$10	Distributing	Semi-Annually	0.5%
		III (Australian Dollar Hedged P Distributing)	Yes	AU \$10	Distributing	Semi-Annually	0.5%
		III (Hong Kong Dollar)	No	HK \$100	Accumulation	N/A	0.5%
		III (Hong Kong Dollar Monthly Distributing)	No	HK \$100	Distributing	Monthly	0.5%
		III (Hong Kong Dollar Distributing)	No	HK \$100	Distributing	Quarterly	0.5%
		III (Hong Kong Dollar Distributing)	No	HK \$100	Distributing	Semi-Annually	0.5%
		III (Yen)	No	JPY 1,000	Accumulation	N/A	0.5%
		III (Yen Distributing)	No	JPY 1,000	Distributing	Monthly	0.5%
		III (Yen Distributing)	No	JPY 1,000	Distributing	Quarterly	0.5%
		III (Yen Distributing)	No	JPY 1,000	Distributing	Semi-Annually	0.5%
		III (Yen Hedged N)	Yes	JPY 1,000	Accumulation	N/A	0.5%
		III (Yen Hedged P)	Yes	JPY 1,000	Accumulation	N/A	0.5%
		III (Yen Hedged N Distributing)	Yes	JPY 1,000	Distributing	Semi-Annually	0.5%

Name of Funds	Class of Shares	Hedged Currency Class	Initial Offer Price	Distributing Policy	Distribution Frequency	Investment Management fee per annum
	III (Yen Hedged P Distributing)	Yes	JPY 1,000	Distributing	Semi-Annually	0.5%
	III (Renminbi)	No	RMB 100	Accumulation	N/A	0.5%
	III (Renminbi Distributing)	No	RMB 100	Distributing	Monthly	0.5%
	III (Renminbi Distributing)	No	RMB 100	Distributing	Quarterly	0.5%
	III Renminbi Distributing)	No	RMB 100	Distributing	Semi-Annually	0.5%
	III (Renminbi Hedged N)	Yes	RMB 100	Accumulation	N/A	0.5%
	III (Renminbi Hedged P)	Yes	RMB 100	Accumulation	N/A	0.5%
	III (Renminbi Hedged N Distributing)	Yes	RMB 100	Distributing	Semi-Annually	0.5%
	III (Renminbi Hedged P Distributing)	Yes	RMB 100	Distributing	Semi-Annually	0.5%
	III (Singapore Dollar)	No	SG \$10	Accumulation	N/A	0.5%
	III (Singapore Dollar Distributing)	No	SG \$10	Distributing	Monthly	0.5%
	III (Singapore Dollar Distributing)	No	SG \$10	Distributing	Quarterly	0.5%
	III (Singapore Dollar Distributing)	No	SG \$10	Distributing	Semi-Annually	0.5%
	III (Singapore Dollar Hedged N)	Yes	SG \$10	Accumulation	N/A	0.5%
	III (Singapore Dollar Hedged P)	Yes	SG \$10	Accumulation	N/A	0.5%
	III (Singapore Dollar Hedged N Distributing)	Yes	SG \$10	Distributing	Semi-Annually	0.5%
	III (Singapore Dollar Hedged P Distributing)	Yes	SG \$10	Distributing	Semi-Annually	0.5%
	VI	No	US \$10	Accumulation	N/A	0.5%

Name of Funds	of	Class of Shares	Hedged Currency Class	Initial Offer Price	Distributing Policy	Distribution Frequency	Investment Management fee per annum
		VI (Distributing)	No	US \$10	Distributing	Semi-Annually	0.5%
		VI (CHF Hedged N)	Yes	CHF 10	Accumulation	N/A	0.5%
	-	VI (CHF Hedged N Distributing)	Yes	CHF 10	Distributing	Semi-Annually	0.5%
		VI (Euro Hedged N)	Yes	EUR 10	Accumulation	N/A	0.5%
	-	VI (Euro Hedged N Distributing)	Yes	EUR 10	Distributing	Semi-Annually	0.5%
	•	VI (SEK Hedged N)	Yes	SEK 10	Accumulation	N/A	0.5%
	•	VI (SEK Hedged N Distributing)	Yes	SEK 10	Distributing	Semi-Annually	0.5%
	•	VI (Sterling Hedged N)	Yes	GBP £10	Accumulation	N/A	0.5%
	-	VI (Sterling Hedged N Distributing)	Yes	GBP £10	Distributing	Semi-Annually	0.5%
	•	E	No	US \$10	Accumulation	N/A	0.30%
	•	E (Distributing)	No	US \$10	Distributing	Semi-Annually	0.30%
	•	E (Sterling)	No	GBP £10	Accumulation	N/A	0.30%
	-	E (Sterling Distributing)	No	GBP £10	Distributing	Semi-Annually	0.30%
	-	E (Sterling Hedged N Distributing)	Yes	GBP £10	Distributing	Semi-Annually	0.30%
	•	E (Sterling Hedged N)	Yes	GBP £10	Accumulation	N/A	0.30%
	•	E (Euro)	No	EUR 10	Accumulation	N/A	0.30%
	•	E (Euro Distributing)	No	EUR 10	Distributing	Semi-Annually	0.30%
	•	E (Euro Hedged N)	Yes	EUR 10	Accumulation	N/A	0.30%
	•	E (Euro Hedged N Distributing)	Yes	EUR 10	Distributing	Semi-Annually	0.30%
	•	E (SEK)	No	SEK 10	Accumulation	N/A	0.30%
	-	E (SEK Distributing)	No	SEK 10	Distributing	Semi-Annually	0.30%
	ļ	E (SEK Hedged N)	Yes	SEK 10	Accumulation	N/A	0.30%
	•	E (SEK Hedged N Distributing)	Yes	SEK 10	Distributing	Semi-Annually	0.30%
		E (CHF)	No	CHF 10	Accumulation	N/A	0.30%
	•	E (CHF Distributing)	No	CHF 10	Distributing	Semi-Annually	0.30%

Name o Funds	Class of f Shares	Hedged Currency Class	Initial Offer Price	Distributing Policy	Distribution Frequency	Investment Management fee per annum
	E (CHF Hedged N)	Yes	CHF 10	Accumulation	N/A	0.30%
	E (CHF Hedged N Distributing)	Yes	CHF 10	Distributing	Semi-Annually	0.30%
	E (Australian Dollar)	Yes	AU \$10	Accumulation	N/A	0.30%
	E (Australian Dollar Distributing)	No	AU \$10	Distributing	Semi-Annually	0.30%
	E (Australian Dollar Hedged N)	Yes	AU \$10	Accumulation	N/A	0.30%
	E (Australian Dollar Hedged P)	Yes	AU \$10	Accumulation	N/A	0.30%
	E (Australian Dollar Hedged N Distributing)	Yes	AU \$10	Distributing	Semi-Annually	0.30%
	E (Australian Dollar Hedged P Distributing)	Yes	AU \$10	Distributing	Semi-Annually	0.30%
	E (Hong Kong Dollar)	No	HK\$ 100	Accumulation	N/A	0.30%
	E (Hong Kong Dollar Distributing)	No	HK\$ 100	Distributing	Semi-Annually	0.30%
	E (Hong Kong Dollar Hedged N)	Yes	HK\$ 100	Accumulation	N/A	0.30%
	E (Hong Kong Dollar Hedged	Yes	HK\$ 100	Accumulation	N/A	0.30%
	P) E (Hong Kong Dollar Hedged P Distributing)	Yes	HK\$ 100	Distributing	Semi-Annually	0.30%
	E (Renminbi)	No	RMB 100	Accumulation	N/A	0.30%
	E (Renminbi Distributing)	No	RMB 100	Distributing	Semi-Annually	0.30%
	E (Renminbi Hedged N)	Yes	RMB 100	Accumulation	N/A	0.30%
	E (Renminbi Hedged P)	Yes	RMB 100	Accumulation	N/A	0.30%

Name Funds	of	Class of Shares	Hedged Currency Class	Initial Offer Price	Distributing Policy	Distribution Frequency	Investment Management fee per annum
		E (Renminbi Hedged N Distributing)	Yes	RMB 100	Distributing	Semi-Annually	0.30%
		E (Renminbi Hedged P Distributing)	Yes	RMB 100	Distributing	Semi-Annually	0.30%
		E (Singapore Dollar)	No	SG \$10	Accumulation	N/A	0.30%
		E (Singapore Dollar Distributing)	No	SG \$10	Distributing	Semi-Annually	0.30%
		E (Singapore Dollar Hedged N)	Yes	SG \$10	Accumulation	N/A	0.30%
		E (Singapore Dollar Hedged P)	Yes	SG \$10	Accumulation	N/A	0.30%
		E (Singapore Dollar Hedged N Distributing)	Yes	SG \$10	Distributing	Semi-Annually	0.30%
		E (Singapore Dollar Hedged P Distributing)	Yes	SG \$10	Distributing	Semi-Annually	0.30%
		Z	No	US \$10	Accumulation	N/A	0.00%
		Z(Distributing)	No	US \$10	Distributing	Semi-Annually	0.00%
		Z (Sterling)	No	GBP £10	Accumulation	N/A	0.00%
		Z (Sterling Distributing)	No	GBP £10	Distributing	Semi-Annually	0.00%
		Z (Sterling Hedged N Distributing)	Yes	GBP £10	Distributing	Semi-Annually	0.00%
		Z (Sterling Hedged N)	Yes	GBP £10	Accumulation	N/A	0.00%
		Z (Euro)	No	EUR 10	Accumulation	N/A	0.00%
		Z (Euro Distributing)	No	EUR 10	Distributing	Semi-Annually	0.00%
		Z (Euro Hedged N)	Yes	EUR 10	Accumulation	N/A	0.00%
		Z (Euro Hedged N Distributing)	Yes	EUR 10	Distributing	Semi-Annually	0.00%
		Z (SEK)	No	SEK 10	Accumulation	N/A	0.00%
		Z (SEK Distributing)	No	SEK 10	Distributing	Semi-Annually	0.00%
		Z (SEK Hedged N)	Yes	SEK 10	Accumulation	N/A	0.00%

Name Funds	of	Class of Shares	Hedged Currency Class	Initial Offer Price	Distributing Policy	Distribution Frequency	Investment Management fee per annum
		Z (SEK Hedged N Distributing)	Yes	SEK 10	Distributing	Semi-Annually	0.00%
		Z (CHF)	No	CHF 10	Accumulation	N/A	0.00%
		Z (CHF Distributing)	No	CHF 10	Distributing	Semi-Annually	0.00%
		Z (CHF Hedged N)	Yes	CHF 10	Accumulation	N/A	0.00%
		Z (CHF Hedged N Distributing)	Yes	CHF 10	Distributing	Semi-Annually	0.00%
		Z (Australian Dollar)	Yes	AU \$10	Accumulation	N/A	0.00%
		Z (Australian Dollar Distributing)	No	AU \$10	Distributing	Semi-Annually	0.00%
		Z (Australian Dollar Hedged N)	Yes	AU \$10	Accumulation	N/A	0.00%
		Z (Australian Dollar Hedged P)	Yes	AU \$10	Accumulation	N/A	0.00%
		Z (Australian Dollar Hedged N Distributing)	Yes	AU \$10	Distributing	Semi-Annually	0.00%
		Z (Australian Dollar Hedged P Distributing)	Yes	AU \$10	Distributing	Semi-Annually	0.00%
		Z (Hong Kong Dollar)	No	HK\$ 100	Accumulation	N/A	0.00%
		Z (Hong Kong Dollar Distributing)	No	HK\$ 100	Distributing	Semi-Annually	0.00%
		Z (Hong Kong Dollar Hedged	Yes	HK\$ 100	Accumulation	N/A	0.00%
		N) Z (Hong Kong Dollar Hedged P)	Yes	HK\$ 100	Accumulation	N/A	0.00%
		Z (Hong Kong Dollar Hedged P Distributing)	Yes	HK\$ 100	Distributing	Semi-Annually	0.00%
		Z (Renminbi)	No	RMB 100	Accumulation	N/A	0.00%
		Z	No	RMB 100	Distributing	Semi-Annually	0.00%

Name of Funds	Class of Shares	Hedged Currency Class	Initial Offer Price	Distributing Policy	Distribution Frequency	Investment Management fee per annum
	(Renminbi Distributing)					
	Z (Renminbi Hedged N)	Yes	RMB 100	Accumulation	N/A	0.00%
	Z (Renminbi Hedged P)	Yes	RMB 100	Accumulation	N/A	0.00%
	Z (Renminbi Hedged N Distributing)	Yes	RMB 100	Distributing	Semi-Annually	0.00%
	Z (Renminbi Hedged P Distributing)	Yes	RMB 100	Distributing	Semi-Annually	0.00%
	Z (Singapore Dollar)	No	SG \$10	Accumulation	N/A	0.00%
	Z (Singapore Dollar Distributing)	No	SG \$10	Distributing	Semi-Annually	0.00%
	Z (Singapore Dollar Hedged	Yes	SG \$10	Accumulation	N/A	0.00%
	N) Z (Singapore Dollar Hedged P)	Yes	SG \$10	Accumulation	N/A	0.00%
	Z (Singapore Dollar Hedged N Distributing)	Yes	SG \$10	Distributing	Semi-Annually	0.00%
	Z (Singapore Dollar Hedged P Distributing)	Yes	SG \$10	Distributing	Semi-Annually	0.00%

Name of Funds	Class of Shares	Hedged Currency Class	Initial Offer Price	Distributing Policy	Distribution Frequency	Investment Management fee per annum
First Sentier	1	No	US \$10	Accumulation	N/A	1.25%
Multi-Asset Growth and	I (Distributing)	No	US \$10	Distributing	Monthly	1.25%
Income Fund	l (Distributing)	No	US \$10	Distributing	Quarterly	1.25%
	I (Distributing)	No	US \$10	Distributing	Semi-Annually	1.25%
	l (Australian Dollar)	No	AU \$10	Accumulation	N/A	1.25%
	I (Australian Dollar Distributing)	No	AU \$10	Distributing	Monthly	1.25%
	I (Australian Dollar Distributing)	No	AU \$10	Distributing	Quarterly	1.25%
	l (Australian Dollar Distributing)	No	AU \$10	Distributing	Semi-Annually	1.25%
	I (Australian Dollar Hedged N)	Yes	AU \$10	Accumulation	N/A	1.25%
	I (Australian Dollar Hedged P)	Yes	AU \$10	Accumulation	N/A	1.25%
	I (Australian Dollar Hedged N Distributing)	Yes	AU \$10	Distributing	Monthly	1.25%
	I (Australian Dollar Hedged P Distributing)	Yes	AU \$10	Distributing	Monthly	1.25%
	(Australian Dollar Hedged N Distributing)	Yes	AU \$10	Distributing	Semi-Annually	1.25%
	I (Australian Dollar Hedged P Distributing)	Yes	AU \$10	Distributing	Semi-Annually	1.25%
	I (Hong Kong Dollar)	No	HK \$100	Accumulation	N/A	1.25%
	I (Hong Kong Dollar Distributing)	No	HK \$100	Distributing	Monthly	1.25%
	l (Hong Kong Dollar Distributing)	No	HK \$100	Distributing	Quarterly	1.25%

Name Funds	of	Class of Shares	Hedged Currency Class	Initial Offer Price	Distributing Policy	Distribution Frequency	Investment Management fee per annum
		I (Hong Kong Dollar Distributing)	No	HK \$100	Distributing	Semi-Annually	1.25%
	•	I (Yen)	No	JPY 1,000	Accumulation	N/A	1.25%
	-	I (Yen Distributing)	No	JPY 1,000	Distributing	Monthly	1.25%
	-	I (Yen Distributing)	No	JPY 1,000	Distributing	Quarterly	1.25%
	•	I (Yen Distributing)	No	JPY 1,000	Distributing	Semi-Annually	1.25%
	-	I (Yen Hedged N)	Yes	JPY 1,000	Accumulation	N/A	1.25%
	=	I (Yen Hedged P)	Yes	JPY 1,000	Accumulation	N/A	1.25%
	•	(Renminbi)	No	RMB 100	Accumulation	N/A	1.25%
	-	(Renminbi Distributing)	No	RMB 100	Distributing	Monthly	1.25%
	-	I (Renminbi Distributing)	No	RMB 100	Distributing	Quarterly	1.25%
	-	I (Renminbi Distributing)	No	RMB 100	Distributing	Semi-Annually	1.25%
	-	I (Renminbi Hedged N)	Yes	RMB 100	Accumulation	N/A	1.25%
		I (Renminbi Hedged P)	Yes	RMB 100	Accumulation	N/A	1.25%
		I (Renminbi Hedged N Distributing)	Yes	RMB 100	Distributing	Semi-Annually	1.25%
		I (Renminbi Hedged P Distributing)	Yes	RMB 100	Distributing	Semi-Annually	1.25%
	-	I (Singapore Dollar)	No	SG \$10	Accumulation	N/A	1.25%
	•	I (Singapore Dollar Distributing)	No	SG \$10	Distributing	Monthly	1.25%
	-	(Singapore Dollar Distributing)	No	SG \$10	Distributing	Quarterly	1.25%
	-	(Singapore Dollar Distributing)	No	SG \$10	Distributing	Semi-Annually	1.25%
		Pistributiriy)	Yes	SG \$10	Accumulation	N/A	1.25%

Name of Funds	Class of Shares	Hedged Currency Class	Initial Offer Price	Distributing Policy	Distribution Frequency	Investment Management fee per annum
	(Singapore Dollar Hedged N)					
	(Singapore Dollar Hedged P)	Yes	SG \$10	Accumulation	N/A	1.25%
	(Singapore Dollar Hedged N Distributing)	Yes	SG \$10	Distributing	Monthly	1.25%
	(Singapore Dollar Hedged P Distributing)	Yes	SG \$10	Distributing	Monthly	1.25%
	I (Singapore Dollar Hedged N Distributing)	Yes	SG \$10	Distributing	Semi-Annually	1.25%
	I (Singapore Dollar Hedged P Distributing)	Yes	SG \$10	Distributing	Semi-Annually	1.25%
	I (CHF Hedged N)	Yes	CHF 10	Accumulation	N/A	1.25%
	I (CHF Hedged N Distributing)	Yes	CHF 10	Distributing	Semi-Annually	1.25%
	I (Euro Hedged N)	Yes	EUR 10	Accumulation	N/A	1.25%
	I (Euro Hedged N Distributing)	Yes	EUR 10	Distributing	Semi-Annually	1.25%
	III	No	US \$10	Accumulation	N/A	0.65%
	III (Distributing)	No	US \$10	Distributing	Monthly	0.65%
	III (Distributing)	No	US \$10	Distributing	Quarterly	0.65%
	III (Distributing)	No	US \$10	Distributing	Semi-Annually	0.65%
	III (Australian Dollar)	No	AU \$10	Accumulation	N/A	0.65%
	III (Australian Dollar Distributing)	No	AU \$10	Distributing	Monthly	0.65%
	III (Australian Dollar Distributing)	No	AU \$10	Distributing	Quarterly	0.65%
	III (Australian Dollar Distributing)	No	AU \$10	Distributing	Semi-Annually	0.65%
	III (Australian Dollar Hedged N)	Yes	AU \$10	Accumulation	N/A	0.65%
	III (Australian Dollar	Yes	AU \$10	Accumulation	N/A	0.65%

Name Funds	of	Class of Shares	Hedged Currency Class	Initial Offer Price	Distributing Policy	Distribution Frequency	Investment Management fee per annum
		Hedged P)					
		III (Australian Dollar Hedged N Distributing)	Yes	AU \$10	Distributing	Monthly	0.65%
		III (Australian Dollar Hedged P Distributing)	Yes	AU \$10	Distributing	Monthly	0.65%
		III (Australian Dollar Hedged N Distributing)	Yes	AU \$10	Distributing	Semi-Annually	0.65%
		III (Australian Dollar Hedged P Distributing)	Yes	AU \$10	Distributing	Semi-Annually	0.65%
		III (Hong Kong Dollar)	No	HK \$100	Accumulation	N/A	0.65%
		III (Hong Kong Dollar Monthly Distributing)	No	HK \$100	Distributing	Monthly	0.65%
		III (Hong Kong Dollar Distributing)	No	HK \$100	Distributing	Quarterly	0.65%
		III (Hong Kong Dollar Distributing)	No	HK \$100	Distributing	Semi-Annually	0.65%
		III (Yen)	No	JPY 1,000	Accumulation	N/A	0.65%
		III (Yen Distributing)	No	JPY 1,000	Distributing	Monthly	0.65%
		III (Yen Distributing)	No	JPY 1,000	Distributing	Quarterly	0.65%
		III (Yen Distributing)	No	JPY 1,000	Distributing	Semi-Annually	0.65%
		III (Yen Hedged N)	Yes	JPY 1,000	Accumulation	N/A	0.65%
		III (Yen Hedged P)	Yes	JPY 1,000	Accumulation	N/A	0.65%
		III (Renminbi)	No	RMB 100	Accumulation	N/A	0.65%
		III (Renminbi Distributing)	No	RMB 100	Distributing	Monthly	0.65%
		III (Renminbi Distributing)	No	RMB 100	Distributing	Quarterly	0.65%

Name o Funds	Class of Shares	Hedged Currency Class	Initial Offer Price	Distributing Policy	Distribution Frequency	Investment Management fee per annum
	III Renminbi Distributing)	No	RMB 100	Distributing	Semi-Annually	0.65%
	III (Renminbi Hedged N)	Yes	RMB 100	Accumulation	N/A	0.65%
	III (Renminbi Hedged P)	Yes	RMB 100	Accumulation	N/A	0.65%
	III (Renminbi Hedged N Distributing)	Yes	RMB 100	Distributing	Semi-Annually	0.65%
	III (Renminbi Hedged P Distributing)	Yes	RMB 100	Distributing	Semi-Annually	0.65%
	III (Singapore Dollar)	No	SG \$10	Accumulation	N/A	0.65%
	III (Singapore Dollar Distributing)	No	SG \$10	Distributing	Monthly	0.65%
	III (Singapore Dollar Distributing)	No	SG \$10	Distributing	Quarterly	0.65%
	III (Singapore Dollar Distributing)	No	SG \$10	Distributing	Semi-Annually	0.65%
	III (Singapore Dollar Hedged N)	Yes	SG \$10	Accumulation	N/A	0.65%
	III (Singapore Dollar Hedged P)	Yes	SG \$10	Accumulation	N/A	0.65%
	III (Singapore Dollar Hedged N Distributing)	Yes	SG \$10	Distributing	Monthly	0.65%
	III (Singapore Dollar Hedged P Distributing)	Yes	SG \$10	Distributing	Monthly	0.65%
	III (Singapore Dollar Hedged N Distributing)	Yes	SG \$10	Distributing	Semi-Annually	0.65%
	III (Singapore Dollar Hedged P Distributing)	Yes	SG \$10	Distributing	Semi-Annually	0.65%
	VI	No	US \$10	Accumulation	N/A	0.65%
	VI (Distributing) VI (CHF	No Yes	US \$10 CHF 10	Distributing Accumulation	Semi-Annually N/A	0.65% 0.65%
	Hedged N)	163	0111 10	Accumulation	19/73	0.00/0

Name Funds	of	Class of Shares	Hedged Currency Class	Initial Offer Price	Distributing Policy	Distribution Frequency	Investment Management fee per annum
		VI (CHF Hedged N Distributing)	Yes	CHF 10	Distributing	Semi-Annually	0.65%
		VI (Euro Hedged N)	Yes	EUR 10	Accumulation	N/A	0.65%
		VI (Euro Hedged N Distributing)	Yes	EUR 10	Distributing	Semi-Annually	0.65%
		VI (Sterling Hedged N)	Yes	GBP £10	Accumulation	N/A	0.65%
		VI (Sterling Hedged N Distributing)	Yes	GBP £10	Distributing	Semi-Annually	0.65%
		Z	No	US \$10	Accumulation	N/A	0.0%
		Z (Distributing)	No	US \$10	Distributing	Monthly	0.0%
		Z (Euro)	No	GBP £10	Accumulation	N/A	0.0%
		Z (Euro Distributing)	No	GBP £10	Distributing	Semi-Annually	0.0%
		Z (Euro Hedged N)	Yes	GBP £10	Accumulation	N/A	0.0%
		Z Euro Hedged P)	Yes	GBP £10	Accumulation	N/A	0.0%
		Z (Euro Hedged N Distributing)	Yes	GBP £10	Distributing	Semi-Annually	0.0%
		Z (Euro Hedged P Distributing)	Yes	GBP £10	Distributing	Semi-Annually	0.0%
		Z (Yen)	No	JPY 1,000	Accumulation	N/A	0.0%
		Z (Yen Distributing)	No	JPY 1,000	Distributing	Monthly	0.0%
		Z (Yen Distributing)	No	JPY 1,000	Distributing	Quarterly	0.0%
		Z (Yen Distributing)	No	JPY 1,000	Distributing	Semi-Annually	0.0%
		Z (Yen Hedged N)	Yes	JPY 1,000	Accumulation	N/A	0.0%
		Z (Yen Hedged P)	Yes	JPY 1,000	Accumulation	N/A	0.0%
		Z (Sterling)	No	GBP £10	Accumulation	N/A	0.0%
		Z (Sterling Distributing)	No	GBP £10	Distributing	Semi-Annually	0.0%
		Z (Sterling Hedged N)	Yes	GBP £10	Accumulation	N/A	0.0%
		Z Sterling Hedged P)	Yes	GBP £10	Accumulation	N/A	0.0%

Name Funds	of	Class of Shares	Hedged Currency Class	Initial Offer Price	Distributing Policy	Distribution Frequency	Investment Management fee per annum
		Z (Sterling Hedged N Distributing)	Yes	GBP £10	Distributing	Semi-Annually	0.0%
		Z (Sterling Hedged P Distributing)	Yes	GBP £10	Distributing	Semi-Annually	0.0%

Name of	Class of Shares	Hedged Currency	Initial Offer	Distributing Policy	Distribution Frequency	Investment Management
Funds	Silares	Class	Price	Folicy	Frequency	fee per
Stewart	I	No	US \$10	Accumulation	N/A	1.50%
Investors	I (Distributing)	No	US \$10	Distributing	Semi-Annually	1. 50%
Asia Pacific	I	No	AU \$10	Accumulation	N/A	1. 50%
and Japan Sustainability	(Australian Dollar)					
Fund	ı	No	AU \$10	Distributing	Semi-Annually	1. 50%
	(Australian Dollar					
	Distributing)	NI-	OUE 40	A - 4:	N1/A	4 500/
	I (CHF)	No No	CHF 10	Accumulation Distributing	N/A Semi-Annually	1. 50% 1. 50%
	Distributing)				_	
	(Euro)	No	EUR 10	Accumulation	N/A	1. 50%
	l (Euro Distributing)	No	EUR 10	Distributing	Semi-Annually	1. 50%
	I	No	JPY	Accumulation	N/A	1. 50%
	(Yen)	No	1,000 JPY	Distributing	Semi-Annually	1. 50%
	(Yen Distributing)	NO	1,000	Distributing	Jenn-Annually	1. 50 %
	Distributing)	No	SG \$10	Accumulation	N/A	1. 50%
	(Singapore Dollar)	140	σσ ψισ	Accumulation	14/74	1. 5070
	I	No	SG \$10	Distributing	Semi-Annually	1. 50%
	(Singapore Dollar			_		
	Distributing) I (Sterling)	No	GBP £10	Accumulation	N/A	1. 50%
	I	No	GBP	Distributing	Semi-Annually	1. 50%
	(Sterling Distributing)		£10	-		
	III	No	US \$10	Accumulation	N/A	0.85%
	III	No	US \$10	Distributing	Semi-Annually	0.85%
	(Distributing)	No	AU \$10	Accumulation	N/A	0.85%
	(Australian Dollar)	140	7.6 416	7 todamatation		0.0070
	III	No	AU \$10	Distributing	Semi-Annually	0.85%
	(Australian					
	Dollar Distributing)					
	III (Yen)	No	JPY 1,000	Accumulation	N/A	0.85%
	III	No	JPY	Distributing	Semi-Annually	0.85%
	(Yen Distributing)		1,000		,	
	III (Singapore Dollar)	No	SG \$10	Accumulation	N/A	0.85%
	III (Singapore Dollar	No	SG \$10	Distributing	Semi-Annually	0.85%
	Distributing)		110 0		11/0	0.050/
	VI	No	US \$10	Accumulation	N/A	0.85%
	VI (Distributing)	No	US \$10	Distributing	Semi-Annually	0.85%
	VI (CHF)	No	CHF 10	Accumulation	N/A	0.85%
	VI (CHF	No	CHF 10	Distributing	Semi-Annually	0.85%
	Distributing)					

Name Funds	of	Class of Shares	Hedged Currency Class	Initial Offer Price	Distributing Policy	Distribution Frequency	Investment Management fee per annum
		VI (Euro)	No	EUR 10	Accumulation	N/A	0.85%
		VI (Euro Distributing)	No	EUR 10	Distributing	Semi-Annually	0.85%
		VI (Sterling)	No	GBP £10	Accumulation	N/A	0.85%
		VI (Sterling Distributing)	No	GBP £10	Distributing	Semi-Annually	0.85%

Name of Funds	Class of Shares	Hedged Currency Class	Initial Offer Price	Distributing Policy	Distribution Frequency	Investment Management fee per annum
Stewart	1	No	US \$10	Accumulation	N/A	1.45%
Investors	I (Distributing)	No	US \$10	Distributing	Semi-Annually	1.45%
Asia Pacific	I	No	AU \$10	Accumulation	N/A	1.45%
Leaders	(Australian					
Sustainability	Dollar)					
Fund	I (Australian Dollar Distributing)	No	AU \$10	Distributing	Semi-Annually	1.45%
	I (CHF)	No	CHF 10	Accumulation	N/A	1.45%
	I (CHF	No	CHF 10	Distributing	Semi-Annually	1.45%
	Distributing)					
	I (Euro)	No		Accumulation	N/A	1.45%
	I (Euro Distributing)	No		Distributing	Semi-Annually	1.45%
	I (SEK)	No	SEK 10	Accumulation	N/A	1.45%
	I (SEK Distributing)	No	SEK 10	Distributing	Semi-Annually	1.45%
	I (Yen)	No	JPY 1,000	Accumulation	N/A	1.45%
	I (Yen Distributing)	No	JPY 1,000	Distributing	Semi-Annually	1.45%
	I (Singapore Dollar)	No	SG \$10	Accumulation	N/A	1.45%
	I (Singapore Dollar Distributing)	No	SG \$10	Distributing	Semi-Annually	1.45%
	I (Sterling)	No	GBP £10	Accumulation	N/A	1.45%
	I (Sterling Distributing)	No	GBP £10	Distributing	Semi-Annually	1.45%
	III	No	US \$10	Accumulation	N/A	0.80%
	III (Distributing)	No	US \$10	Distributing	Semi-Annually	0.80%
	III (Australian Dollar)	No	AU \$10	Accumulation	N/A	0.80%
	III (Australian Dollar Distributing)	No	AU \$10	Distributing	Semi-Annually	0.80%
	III (Yen)	No	JPY 1,000	Accumulation	N/A	0.80%
	III (Yen Distributing)	No	JPY 1,000	Distributing	Semi-Annually	0.80%
	III (Singapore Dollar)	No	SG \$10	Accumulation	N/A	0.80%
	III (Singapore Dollar Distributing)	No	SG \$10	Distributing	Semi-Annually	0.80%
	VI	No		Accumulation	N/A	0.80%

Name Funds	of	Class of Shares	Hedged Currency Class	Initial Offer Price	Distributing Policy	Distribution Frequency	Investment Management fee per annum
		VI (Distributing)	No		Distributing	Semi-Annually	0.80%
		VI (CHF)	No	CHF 10	Accumulation	N/A	0.80%
		VI (CHF Distributing)	No	CHF 10	Distributing	Semi-Annually	0.80%
		VI (Euro)	No		Accumulation	N/A	0.80%
		VI (Euro Distributing)	No		Distributing	Semi-Annually	0.80%
		VI (SEK)	No	SEK 10	Accumulation	N/A	0.80%
		VI (SEK Distributing)	No	SEK 10	Distributing	Semi-Annually	0.80%
		VI (Sterling)	No		Accumulation	N/A	0.80%
		VI (Sterling Distributing)	No	GBP £10	Distributing	Semi-Annually	0.80%

Name of Funds	Class of Shares	Hedged Currency Class	Initial Offer Price	Distributing Policy	Distribution Frequency	Investment Management fee per annum
Stewart	I	No	US \$10	Accumulation	N/A	1.50%
Investors	I (Distributing)	No	US \$10	Distributing	Semi-Annually	1.50%
Asia Pacific Sustainability Fund	I (Australian Dollar)	No	AU \$10	Accumulation	N/A	1.50%
	I (Australian Dollar Distributing)	No	AU \$10	Distributing	Semi-Annually	1.50%
	I (CHF)	No	CHF 10	Accumulation	N/A	1.50%
	I (CHF Distributing)	No	CHF 10	Distributing	Semi-Annually	1.50%
	l (Euro)	No	EUR 10	Accumulation	N/A	1.50%
	I (Euro Distributing)	No	EUR 10	Distributing	Semi-Annually	1.50%
	l (SEK)	No	SEK 10	Accumulation	N/A	1.50%
	I (SEK Distributing)	No	SEK 10	Distributing	Semi-Annually	1.50%
	I (Yen)	No	JPY 1,000	Accumulation	N/A	1.50%
	l (Yen Distributing)	No	JPY 1,000	Distributing	Semi-Annually	1.50%
	l (Singapore Dollar)	No	SG \$10	Accumulation	N/A	1.50%
	l (Singapore Dollar Distributing)	No	SG \$10	Distributing	Semi-Annually	1.50%
	I (Sterling)	No	GBP £10	Accumulation	N/A	1.50%
	l (Sterling Distributing)	No	GBP £10	Distributing	Semi-Annually	1.50%
	III	No	US \$10	Accumulation	N/A	0.85%
	III (Distributing)	No	US \$10	Distributing	Semi-Annually	0.85%
	III (Australian Dollar)	No	AU \$10	Accumulation	N/A	0.85%
	III (Australian Dollar Distributing)	No	AU \$10	Distributing	Semi-Annually	0.85%
	III (Yen)	No	JPY 1,000	Accumulation	N/A	0.85%
	III (Yen Distributing)	No	JPY 1,000	Distributing	Semi-Annually	0.85%
	III (Singapore Dollar)	No	SG \$10	Accumulation	N/A	0.85%
	III (Singapore Dollar Distributing)	No	SG \$10	Distributing	Semi-Annually	0.85%
	VI	No		Accumulation	N/A	0.85%

Name Funds	of	Class of Shares	Hedged Currency Class	Initial Offer Price	Distributing Policy	Distribution Frequency	Investment Management fee per annum
		VI (Distributing)	No	US \$10	Distributing	Semi-Annually	0.85%
		VI (CHF)	No	CHF 10	Accumulation	N/A	0.85%
		VI (CHF Distributing)	No	CHF 10	Distributing	Semi-Annually	0.85%
		VI (Euro)	No		Accumulation	N/A	0.85%
		VI (Euro Distributing)	No	EUR 10	Distributing	Semi-Annually	0.85%
		VI (SEK)	No	SEK 10	Accumulation	N/A	0.85%
		VI (SEK Distributing)	No	SEK 10	Distributing	Semi-Annually	0.85%
		VI (Sterling)	No	GBP £10	Accumulation	N/A	0.85%
		VI (Sterling Distributing)	No	GBP £10	Distributing	Semi-Annually	0.85%

Name of Funds	Class of Shares	Hedged Currency Class	Initial Offer Price	Distributing Policy	Distribution Frequency	Investment Management fee per annum
Stewart	I	No		Accumulation	N/A	1.45%
Investors Global	l (Distributing)	No	US \$10	Distributing	Semi-Annually	1.45%
Emerging Markets Leaders Fund	I (Australian Dollar)	No	AU \$10	Accumulation	N/A	1.45%
	I (Australian Dollar Distributing)	No	AU \$10	Distributing	Semi-Annually	1.45%
	I (CHF)	No	CHF 10	Accumulation	N/A	1.45%
	I (CHF Distributing)	No	CHF 10	Distributing	Semi-Annually	1.45%
	I (Euro)	No		Accumulation	N/A	1.45%
	l (Euro Distributing)	No	EUR 10	Distributing	Semi-Annually	1.45%
	I (SEK)	No	SEK 10	Accumulation	N/A	1.45%
	I (SEK Distributing)	No	SEK 10	Distributing	Semi-Annually	1.45%
	I (Hong Kong Dollar)	No	HK \$100	Accumulation	N/A	1.45%
	I (Hong Kong Distributing Dollar)	No	HK \$100	Distributing	Semi-Annually	1.45%
	l (Yen)	No	JPY 1,000	Accumulation	N/A	1.45%
	I (Yen Distributing)	No	JPY 1,000	Distributing	Semi-Annually	1.45%
	l (Renminbi)	No	RMB 100	Accumulation	N/A	1.45%
	I (Renminbi Distributing)	No	RMB 100	Distributing	Semi-Annually	1.45%
	l (Singapore Dollar)	No	SG \$10	Accumulation	N/A	1.45%
	I (Singapore Dollar Distributing)	No	SG \$10	Distributing	Semi-Annually	1.45%
	I (Sterling)	No	GBP £10	Accumulation	N/A	1.45%
	l (Sterling Distributing)	No	GBP £10	Distributing	Semi-Annually	1.45%
	III	No		Accumulation	N/A	0.80%
	III (Distributing)	No	US \$10	Distributing	Semi-Annually	0.80%
	III (Australian Dollar)	No	AU \$10	Accumulation	N/A	0.80%
	III (Australian Dollar Distributing)	No	AU \$10	Distributing	Semi-Annually	0.80%

Name Funds	of	Class of Shares	Hedged Currency Class	Initial Offer Price	Distributing Policy	Distribution Frequency	Investment Management fee per annum
		III (Canadian Dollar)	No	CAD \$10	Accumulation	N/A	0.80%
		III (Canadian Dollar Distributing)	No	CAD \$10	Distributing	Semi-Annually	0.80%
		III (Hong Kong Dollar)	No	HK \$100	Accumulation	N/A	0.80%
		III (Hong Kong Dollar Distributing)	No	HK \$100	Distributing	Semi-Annually	0.80%
		III (Renminbi)	No	RMB 100	Accumulation	N/A	0.80%
		III (Renminbi Distributing)	No	RMB 100	Distributing	Semi-Annually	0.80%
		III (Yen)	No	JPY 1,000	Accumulation	N/A	0.80%
		III (Yen Distributing)	No	JPY 1,000	Distributing	Semi-Annually	0.80%
		III (Singapore Dollar)	No	SG \$10	Accumulation	N/A	0.80%
		III (Singapore Dollar Distributing)	No	SG \$10	Distributing	Semi-Annually	0.80%
		IV	No		Accumulation	N/A	1.45%
		VI	No	US \$10	Accumulation	N/A	0.80%
		VI (Distributing)	No	US \$10	Distributing	Semi-Annually	0.80%
		VI (CHF)	No	CHF 10	Accumulation	N/A	0.80%
		VI (CHF Distributing)	No	CHF 10	Distributing	Semi-Annually	0.80%
		VI (Euro)	No		Accumulation	N/A	0.80%
		VI (Euro Distributing)	No		Distributing	Semi-Annually	0.80%
		VI (SEK)	No	SEK 10	Accumulation	N/A	0.80%
		VI (SEK Distributing)	No	SEK 10	Distributing	Semi-Annually	0.80%
		VI (Sterling)	No	GBP £10	Accumulation	N/A	0.80%
		VI (Sterling Distributing)	No	GBP £10	Distributing	Semi-Annually	0.80%

Name of Funds	Class of Shares	Hedged Currency Class	Initial Offer Price	Distributing Policy	Distribution Frequency	Investment Management fee per annum
Stewart		No	US \$10	Accumulation	N/A	1.5%
Investors	I (Distributing)	No	US \$10	Distributing	Semi-Annually	1.5%
Global Emerging Markets	I (Australian Dollar)	No	AU \$10	Accumulation	N/A	1.5%
Sustainability Fund	I (Australian Dollar Distributing)	No	AU \$10	Distributing	Semi-Annually	1.5%
	I (CHF)	No	CHF 10	Accumulation	N/A	1.5%
	I (CHF Distributing)	No	CHF 10	Distributing	Semi-Annually	1.5%
	l (Euro)	No	EUR 10	Accumulation	N/A	1.5%
	l (Euro Distributing)	No	EUR 10	Distributing	Semi-Annually	1.5%
	(SEK)	No	SEK 10	Accumulation	N/A	1.5%
	I (SEK Distributing)	No	SEK 10	Distributing	Semi-Annually	1.5%
	I (Yen)	No	JPY 1,000	Accumulation	N/A	1.5%
	l (Yen Distributing)	No	JPY 1,000	Distributing	Semi-Annually	1.5%
	l (Singapore Dollar)	No	SG \$10	Accumulation	N/A	1.5%
	l (Singapore Dollar Distributing)	No	SG \$10	Distributing	Semi-Annually	1.5%
	I (Sterling)	No	GBP £10	Accumulation	N/A	1.5%
	l (Sterling Distributing)	No	GBP £10	Distributing	Semi-Annually	1.5%
	III	No	US \$10	Accumulation	N/A	0.85%
	III (Distributing)	No	US \$10	Distributing	Semi-Annually	0.85%
	III (Australian Dollar)	No	AU \$10	Accumulation	N/A	0.85%
	III (Australian Dollar Distributing)	No	AU \$10	Distributing	Semi-Annually	0.85%
	III (Canadian Dollar)	No	\$10	Accumulation	N/A	0.85%
	III (Canadian Dollar Distributing)	No	CAD \$10	Distributing	Semi-Annually	0.85%
	III (Yen)	No	JPY 1,000	Accumulation	N/A	0.85%
	III (Yen Distributing)	No	JPY 1,000	Distributing	Semi-Annually	0.85%
	III	No	SG \$10	Accumulation	N/A	0.85%

Name of Funds	Class of Shares	Hedged Currency Class	Initial Offer Price	Distributing Policy	Distribution Frequency	Investment Management fee per annum
	(Singapore Dollar)					
	III (Singapore Dollar Distributing)	No	SG \$10	Distributing	Semi-Annually	0.85%
İ	VI	No		Accumulation	N/A	0.85%
	VI (Distributing)	No	US \$10	Distributing	Semi-Annually	0.85%
	VI (CHF)	No	CHF 10	Accumulation	N/A	0.85%
	VI (CHF Distributing)	No	CHF 10	Distributing	Semi-Annually	0.85%
	VI (Euro)	No		Accumulation	N/A	0.85%
	VI (Euro Distributing)	No		Distributing	Semi-Annually	0.85%
	VI (SEK)	No	SEK 10	Accumulation	N/A	0.85%
	VI (SEK Distributing)	No	SEK 10	Distributing	Semi-Annually	0.85%
	VI (Sterling)	No	GBP £10	Accumulation	N/A	0.85%
	VI (Sterling Distributing)	No	GBP £10	Distributing	Semi-Annually	0.85%

Name of Funds	Class of Shares	Hedged Currency Class	Initial Offer Price	Distributing Policy	Distribution Frequency	Investment Management fee per annum
Stewart	1	No	US \$10	Accumulation	N/A	1.70%
Investors	I (Distributing)	No	US \$10	Distributing	Semi-Annually	1.70%
Indian	I	No	AU \$10	Accumulation	N/A	1.70%
Subcontinent Sustainability	(Australian Dollar)		·			
Fund	l (Australian Dollar	No	AU \$10	Distributing	Semi-Annually	1.70%
	Distributing)					
	I (CHF)	No	CHF 10	Accumulation	N/A	1.70%
	I (CHF Distributing)	No	CHF 10	Distributing	Semi-Annually	1.70%
	l (Euro)	No	EUR 10	Accumulation	N/A	1.70%
	l (Euro Distributing)	No	EUR 10	Distributing	Semi-Annually	1.70%
	l (SEK)	No	SEK 10	Accumulation	N/A	1.70%
	I (SEK Distributing)	No	SEK 10	Distributing	Semi-Annually	1.70%
	I (Yen)	No	JPY 1,000	Accumulation	N/A	1.70%
	I (Yen Distributing)	No	JPY 1,000	Distributing	Semi-Annually	1.70%
	I (Singapore Dollar)	No	SG \$10	Accumulation	N/A	1.70%
	l (Singapore Dollar Distributing)	No	SG \$10	Distributing	Semi-Annually	1.70%
	I (Sterling)	No	GBP £10	Accumulation	N/A	1.70%
	l (Sterling Distributing)	No	GBP £10	Distributing	Semi-Annually	1.70%
	III	No	US \$10	Accumulation	N/A	0.95%
	III (Distributing)	No	US \$10	Distributing	Semi-Annually	0.95%
	III (Australian Dollar)	No	AU \$10	Accumulation	N/A	0.95%
	III (Australian Dollar Distributing)	No	AU \$10	Distributing	Semi-Annually	0.95%
	III (Canadian Dollar)	No	CAD \$10	Accumulation	N/A	0.95%
	III (Canadian Dollar Distributing)	No	CAD \$10	Distributing	Semi-Annually	0.95%
	III (Yen)	No	JPY 1,000	Accumulation	N/A	0.95%
	III (Yen Distributing)	No	JPY 1,000	Distributing	Semi-Annually	0.95%
	III	No	SG \$10	Accumulation	N/A	0.95%

Name Funds	of	Class of Shares	Hedged Currency Class	Initial Offer Price	Distributing Policy	Distribution Frequency	Investment Management fee per annum
		(Singapore Dollar)					
		III (Singapore Dollar Distributing)	No	SG \$10	Distributing	Semi-Annually	0.95%
		VI	No	US \$10	Accumulation	N/A	0.95%
		VI (Distributing)	No	US \$10	Distributing	Semi-Annually	0.95%
		VI (CHF)	No	CHF 10	Accumulation	N/A	0.95%
		VI (CHF Distributing)	No	CHF 10	Distributing	Semi-Annually	0.95%
		VI (Euro)	No	EUR 10	Accumulation	N/A	0.95%
		VI (Euro Distributing)	No	EUR 10	Distributing	Semi-Annually	0.95%
		VI (SEK)	No	SEK 10	Accumulation	N/A	0.95%
		VI (SEK Distributing)	No	SEK 10	Distributing	Semi-Annually	0.95%
		VI (Sterling)	No	GBP £10	Accumulation	N/A	0.95%
		VI (Sterling Distributing)	No	GBP £10	Distributing	Semi-Annually	0.95%

Name of Funds	Class of Shares	Hedged Currency Class	Initial Offer Price	Distributing Policy	Distribution Frequency	Investment Management fee per annum
Stewart	I	No	US \$10	Accumulation	N/A	1.65%
Investors Latin America	l (Distributing)	No	US \$10	Distributing	Semi-Annually	1.65%
Fund	l (Australian Dollar)	No	AU \$10	Accumulation	N/A	1.65%
	I (Australian Dollar Distributing)	No	AU \$10	Distributing	Semi-Annually	1.65%
	I (CHF)	No	CHF 10	Accumulation	N/A	1.65%
	I (CHF Distributing)	No	CHF 10	Distributing	Semi-Annually	1.65%
	l (Euro)	No	EUR 10	Accumulation	N/A	1.65%
	l (Euro Distributing)	No	EUR 10	Distributing	Semi-Annually	1.65%
	I (Yen)	No	JPY 1,000	Accumulation	N/A	1.65%
	I (Yen Distributing)	No	JPY 1,000	Distributing	Semi-Annually	1.65%
	l (Singapore Dollar)	No	SG \$10	Accumulation	N/A	1.65%
	l (Singapore Dollar Distributing)	No	SG \$10	Distributing	Semi-Annually	1.65%
	I (Sterling)	No	GBP £10	Accumulation	N/A	1.65%
	I (Sterling Distributing)	No	GBP £10	Distributing	Semi-Annually	1.65%
	III	No	US \$10	Accumulation	N/A	0.90%
	III (Distributing)	No	US \$10	Distributing	Semi-Annually	0.90%
	III (Australian Dollar)	No	AU \$10	Accumulation	N/A	0.90%
	III (Australian Dollar Distributing)	No	AU \$10	Distributing	Semi-Annually	0.90%
	III (Canadian Dollar)	No	\$10	Accumulation	N/A	0.90%
	III (Canadian Dollar Distributing)	No	\$10	Distributing	Semi-Annually	0.90%
	III (Yen)	No	JPY 1,000	Accumulation	N/A	0.90%
	III (Yen Distributing)	No	JPY 1,000	Distributing	Semi-Annually	0.90%
	III (Singapore Dollar)	No	SG \$10	Accumulation	N/A	0.90%
	III (Singapore Dollar	No	SG \$10	Distributing	Semi-Annually	0.90%

Name of Funds	Class of Shares	Hedged Currency Class	Initial Offer Price	Distributing Policy	Distribution Frequency	Investment Management fee per annum
	Distributing)					
	VI	No	US \$10	Accumulation	N/A	0.90%
	VI	No	US \$10	Distributing	Semi-Annually	0.90%
	(Distributing)					
	VI (CHF)	No	CHF 10	Accumulation	N/A	0.90%
	VI (CHF	No	CHF 10	Distributing	Semi-Annually	0.90%
	Distributing)					
	VI	No	EUR 10	Accumulation	N/A	0.90%
	(Euro)					
	VI	No	EUR 10	Distributing	Semi-Annually	0.90%
	(Euro					
	Distributing)					
	VI	No	GBP	Accumulation	N/A	0.90%
	(Sterling)		£10			
	VI	No	GBP	Distributing	Semi-Annually	0.90%
	(Sterling		£10			
	Distributing)					

Name of Funds	Class of Shares	Hedged Currency Class	Initial Offer Price	Distributing Policy	Distribution Frequency	Investment Management fee per annum
Stewart	I	No	US \$10	Accumulation	N/A	1.75%
Investors	I (Distributing)	No	US \$10	Distributing	Semi-Annually	1.75%
Worldwide Equity Fund	I (Australian Dollar)	No	AU \$10	Accumulation	N/A	1.75%
	(Australian Dollar Distributing)	No	AU \$10	Distributing	Semi-Annually	1.75%
	I (Euro)	No	EUR 10	Accumulation	N/A	1.75%
	l (Euro Distributing)	No	EUR 10	Distributing	Semi-Annually	1.75%
	I (CHF)	No	CHF 10	Accumulation	N/A	1.75%
	I (CHF Distributing)	No	CHF 10	Distributing	Semi-Annually	1.75%
	I (Hong Kong Dollar)	No	HK \$100	Accumulation	N/A	1.75%
	l (Hong Kong Dollar Distributing)	No	HK \$100	Distributing	Semi-Annually	1.75%
	(Yen)	No	JPY 1,000	Accumulation	N/A	1.75%
	(Yen Distributing)	No	JPY 1,000	Distributing	Semi-Annually	1.75%
	I (Renminbi)	No	RMB 100	Accumulation	N/A	1.75%
	I (Renminbi Distributing)	No	RMB 100	Distributing	Semi-Annually	1.75%
	l (Singapore Dollar)	No	SG \$10	Accumulation	N/A	1.75%
	(Singapore Dollar Distributing)	No	SG \$10	Distributing	Semi-Annually	1.75%
	I (Sterling)	No	GBP £10	Accumulation	N/A	1.75%
	l (Sterling Distributing)	No	GBP £10	Distributing	Semi-Annually	1.75%
	III	No		Accumulation	N/A	1.0%
	III (Distributing)	No	US \$10	Distributing	Semi-Annually	1.0%
	III (Australian Dollar)	No	AU \$10	Accumulation	N/A	1.0%
	III (Australian Dollar Distributing)	No	AU \$10	Distributing	Semi-Annually	1.0%
	III (Canadian Dollar)	No	CAD \$10	Accumulation	N/A	1.0%

Name Funds	of	Class of Shares	Hedged Currency Class	Initial Offer Price	Distributing Policy	Distribution Frequency	Investment Management fee per annum
		III (Canadian Dollar Distributing)	No	CAD \$10	Distributing	Semi-Annually	1.0%
		III (Hong Kong Dollar)	No	HK \$100	Accumulation	N/A	1.0%
		III (Renminbi)	No	RMB 100	Accumulation	N/A	1.0%
		III (Renminbi Distributing)	No	RMB 100	Distributing	Semi-Annually	1.0%
		III (Yen)	No	JPY 1,000	Accumulation	N/A	1.0%
		III (Yen Distributing)	No	JPY 1,000	Distributing	Semi-Annually	1.0%
		III (Singapore Dollar)	No	SG \$10	Accumulation	N/A	1.0%
		III (Singapore Dollar Distributing)	No	SG \$10	Distributing	Semi-Annually	1.0%
		VI	No	US \$10	Accumulation	N/A	1.0%
		VI (Distributing)	No	US \$10	Distributing	Semi-Annually	1.0%
		VI (CHF)	No	CHF 10	Accumulation	N/A	1.0%
		VI (CHF Distributing)	No	CHF 10	Distributing	Semi-Annually	1.0%
		VI (Euro)	No	EUR 10	Accumulation	N/A	1.0%
		VI (Euro Distributing)	No	EUR 10	Distributing	Semi-Annually	1.0%
		VI (Yen)	No	JPY 1,000	Accumulation	N/A	1.0%
		VI (Yen Distributing)	No	JPY 1,000	Distributing	Semi-Annually	1.0%
		VI (Sterling)	No	GBP £10	Accumulation	N/A	1.0%
		VI (Sterling Distributing)	No	GBP £10	Distributing	Semi-Annually	1.0%

Name of Funds	Class of Shares	Hedged Currency Class	Initial Offer Price	Distributing Policy	Distribution Frequency	Investment Management fee per annum
Stewart	1	No	11100	Accumulation	N/A	1.20%
Investors	I (Distributing)	No	US \$10	Distributing	Semi-Annually	1.20%
Worldwide	i (Distributing)					
Leaders Sustainability	(Australian Dollar)	No	AU \$10	Accumulation	N/A	1.20%
Fund	I (Australian Dollar Distributing)	No	AU \$10	Distributing	Semi-Annually	1.20%
	l (Euro)	No	EUR 10	Accumulation	N/A	1.20%
	I (Euro Distributing)	No	EUR 10	Distributing	Semi-Annually	1.20%
	I (SEK)	No	SEK 10	Accumulation	N/A	1.20%
	I (SEK Distributing)	No	SEK 10	Distributing	Semi-Annually	1.20%
	I (CHF)	No	CHF 10	Accumulation	N/A	1.20%
	I (CHF Distributing)	No	CHF 10	Distributing	Semi-Annually	1.20%
	I (Sterling)	No	GBP £10	Accumulation	N/A	1.20%
	I (Sterling Distributing)	No	GBP £10	Distributing	Semi-Annually	1.20%
	I (Hong Kong Dollar)	No	HK \$100	Accumulation	N/A	1.20%
	I (Hong Kong Dollar Distributing)	No	HK \$100	Distributing	Semi-Annually	1.20%
	I (Yen)	No	JPY 1,000	Accumulation	N/A	1.20%
	I (Yen Distributing)	No	JPY 1,000	Distributing	Semi-Annually	1.20%
	l (Renminbi)	No	RMB 100	Accumulation	N/A	1.20%
	I (Renminbi Distributing)	No	RMB 100	Distributing	Semi-Annually	1.20%
	I (Singapore Dollar)	No	SG \$10	Accumulation	N/A	1.20%
	I (Singapore Dollar Distributing)	No	SG \$10	Distributing	Semi-Annually	1.20%
	III	No		Accumulation	N/A	0.45%
	III (Distributing)	No	US \$10	Distributing	Semi-Annually	0.45%
	III (G)	No		Accumulation	N/A	0.3%
	III (Australian Dollar)	No	AU \$10	Accumulation	N/A	0.45%
	III	No	AU \$10	Distributing	Semi-Annually	0.45%
			+		,	

Name Funds	of	Class of Shares	Hedged Currency Class	Initial Offer Price	Distributing Policy	Distribution Frequency	Investment Management fee per annum
		(Australian Dollar Distributing)					
		III (Hong Kong Dollar)	No	HK \$100	Accumulation	N/A	0.45%
		III (Hong Kong Dollar Distributing)	No	HK \$100	Distributing	Semi-Annually	0.45%
		III (Renminbi)	No	RMB 100	Accumulation	N/A	0.45%
		III (Renminbi Distributing)	No	RMB 100	Distributing	Semi-Annually	0.45%
		III (Yen)	No	JPY 1,000	Accumulation	N/A	0.45%
		III (Yen Distributing)	No	JPY 1,000	Distributing	Semi-Annually	0.45%
		III (Singapore Dollar)	No	SG \$10	Accumulation	N/A	0.45%
		III (Singapore Dollar Distributing)	No	SG \$10	Distributing	Semi-Annually	0.45%
		VI	No	US \$10	Accumulation	N/A	0.45%
		VI (Distributing)	No	US \$10	Distributing	Semi-Annually	0.45%
		VI (CHF)	No	CHF 10	Accumulation	N/A	0.45%
		VI (CHF Distributing)	No	CHF 10	Distributing	Semi-Annually	0.45%
		VI (Euro)	No	EUR 10	Accumulation	N/A	0.45%
		VI (Euro Distributing)	No	EUR 10	Distributing	Semi-Annually	0.45%
		VI (SEK)	No	SEK 10	Accumulation	N/A	0.45%
		VI (SEK Distributing)	No	SEK 10	Distributing	Semi-Annually	0.45%
		VI (Yen)	No	JPY 1,000	Accumulation	N/A	0.45%
		VI (Yen Distributing)	No	JPY 1,000	Distributing	Semi-Annually	0.45%
		VI (Sterling)	No	GBP £10	Accumulation	N/A	0.45%
		VI (Sterling Distributing)	No	GBP £10	Distributing	Semi-Annually	0.45%

Name of Funds	Class of Shares	Hedged Currency Class	Initial Offer Price	Distributing Policy	Distribution Frequency	Investment Management fee per annum
Stewart	ı	No	US \$10	Accumulation	N/A	1.25%
Investors	I (Distributing)	No	US \$10	Distributing	Semi-Annually	1.25%
Worldwide	I (Distributing)	No	AU \$10	Accumulation	N/A	1.25%
Sustainability Fund	(Australian Dollar)					
	l (Australian Dollar Distributing)	No	AU \$10	Distributing	Semi-Annually	1.25%
	I (CHF)	No	CHF 10	Accumulation	N/A	1.25%
	I (CHF Distributing)	No	CHF 10	Distributing	Semi-Annually	1.25%
	l (Euro)	No	EUR 10	Accumulation	N/A	1.25%
	l (Euro Distributing)	No	EUR 10	Distributing	Semi-Annually	1.25%
	(SEK)	No	SEK 10	Accumulation	N/A	1.25%
	I (SEK Distributing)	No	SEK 10	Distributing	Semi-Annually	1.25%
	l (Yen)	No	JPY 1,000	Accumulation	N/A	1.25%
	l (Yen Distributing)	No	JPY 1,000	Distributing	Semi-Annually	1.25%
	I (Singapore Dollar)	No	SG \$10	Accumulation	N/A	1.25%
	l (Singapore Dollar Distributing)	No	SG \$10	Distributing	Semi-Annually	1.25%
	I (Sterling)	No	GBP £10	Accumulation	N/A	1.25%
	l (Sterling Distributing)	No	GBP £10	Distributing	Semi-Annually	1.25%
	III	No	US \$10	Accumulation	N/A	0.60%
	III (Distributing)	No	US \$10	Distributing	Semi-Annually	0.60%
	III (Australian Dollar)	No	AU \$10	Accumulation	N/A	0.60%
	III (Australian Dollar Distributing)	No	AU \$10	Distributing	Semi-Annually	0.60%
	III (Canadian Dollar)	No	CAD \$10	Accumulation	N/A	0.60%
	III (Canadian Dollar Distributing)	No	\$10	Distributing	Semi-Annually	0.60%
	III (Yen)	No	JPY 1,000	Accumulation	N/A	0.60%
	III (Yen	No	JPY 1,000	Distributing	Semi-Annually	0.60%

Name o		Hedged Currency Class	Initial Offer Price	Distributing Policy	Distribution Frequency	Investment Management fee per annum
	Distributing)					
	III (Singapore Dollar)	No	SG \$10	Accumulation	N/A	0.60%
	III (Singapore Dollar Distributing)	No	SG \$10	Distributing	Semi-Annually	0.60%
	VI	No	US \$10	Accumulation	N/A	0.60%
	VI (Distributing)	No	US \$10	Distributing	Semi-Annually	0.60%
	VI (CHF)	No	CHF 10	Accumulation	N/A	0.60%
	VI (CHF Distributing)	No	CHF 10	Distributing	Semi-Annually	0.60%
	VI (Euro)	No	EUR 10	Accumulation	N/A	0.60%
	VI (Euro Distributing)	No		Distributing	Semi-Annually	0.60%
	VI (SEK)	No	SEK 10	Accumulation	N/A	0.60%
	VI (SEK Distributing)	No	SEK 10	Distributing	Semi-Annually	0.60%
	VI (Sterling)	No		Accumulation	N/A	0.60%
	VI (Sterling Distributing)	No	GBP £10	Distributing	Semi-Annually	0.60%

Stewart	III	No	CAD	Accumulation	N/A	0.80%
Investors	(Canadian		\$10			
Global	Dollar)					
Emerging	III	No	CAD	Distributing	Semi-Annually	0.80%
Markets	(Canadian		\$10			
Leaders	` Dollar					
Sustainability	Distributing)					
Fund	VI	No	US \$10	Accumulation	N/A	0.80%
	VI	No	US \$10	Distributing	Semi-Annually	0.80%
	(Distributing)	140	00 410	Distributing	Ocini / tinidany	0.0070
	VI	No	CHF 10	Accumulation	N/A	0.80%
	(CHF)	NO	Ci ii io	Accumulation	IN/A	0.0076
	VI	No	CHF 10	Diatribution	Semi-Annually	0.80%
	(CHF	INO	CHF 10	Distributing	Semi-Amually	0.00%
	Distributing)	NI-	FUD	A	NI/A	0.000/
	VI VI	No	EUR	Accumulation	N/A	0.80%
	(Euro)		10	D: () ()	0 . 4	0.000/
	VI	No	EUR	Distributing	Semi-Annually	0.80%
	(Euro		10			
	Distributing)					
	VI	No	GBP	Accumulation	N/A	0.80%
	(Sterling)		£10			
	VI	No	GBP	Distributing	Semi-Annually	0.80%
	(Sterling		£10			
	Distributing)					
	VI	No	SEK 10	Accumulation	N/A	0.80%
	(SEK)					
	VI	No	SEK 10	Distributing	Semi-Annually	0.80%
	(SEK					
	Distributing)					
	E	No	US \$10	Accumulation	N/A	0.64%
	E	No	US \$10	Distributing	Semi-Annually	0.64%
	(Distributing)					
	E	No	CHF 10	Accumulation	N/A	0.64%
	(CHF)					
	E	No	CHF 10	Distributing	Semi-Annually	0.64%
	(CHF					
	Distributing)					
	E	No	EUR	Accumulation	N/A	0.64%
	(Euro)		10			
	E	No	EUR	Distributing	Semi-Annually	0.64%
	(Euro		10			
	Distributing)					
	E	No	GBP	Accumulation	N/A	0.64%
	(Sterling)		£10			
	E	No	GBP	Distributing	Semi-Annually	0.64%
	(Sterling		£10			
	Distributing)		1			1
	Ε	No	SEK 10	Accumulation	N/A	0.64%
	(SEK)		1			1
	E	No	SEK 10	Distributing	Semi-Annually	0.64%
	(SEK					
	Distributing)				1 1/4	0.046
	E	No	CAD	Accumulation	N/A	0.64%
	(Canadian		\$10			
	Dollar)			Distant di	0	0.0401
	E	No	CAD	Distributing	Semi-Annually	0.64%
	(Canadian		\$10			
	Dollar					
	Distributing)	N	110 040	A = =	NI/A	00/
	Z Z	No No	US \$10	Accumulation	N/A	0%
	_	No	US \$10	Distributing	Semi-Annually	0%
	(Distributing)	NI-	OUE 10	A = = 1 /	NI/A	00/
	Z	No	CHF 10	Accumulation	N/A	0%

(CHF)					
Z (CHF Distributing)	No	CHF 10	Distributing	Semi-Annually	0%
Z (Euro)	No	EUR 10	Accumulation	N/A	0%
Z (Euro Distributing)	No	EUR 10	Distributing	Semi-Annually	0%
Z (Sterling)	No	GBP £10	Accumulation	N/A	0%
Z (Sterling Distributing)	No	GBP £10	Distributing	Semi-Annually	0%
Z (SEK)	No	SEK 10	Accumulation	N/A	0%
Z (SEK Distributing)	No	SEK 10	Distributing	Semi-Annually	0%
Z (Canadian Dollar)	No	\$10	Accumulation	N/A	0%
Z (Canadian Dollar Distributing)	No	\$10	Distributing	Semi-Annually	0%

Stewart	VI	No	LIC ¢40	Accumulation	N/A	0.55%
Investors	VI VI	No	US \$10 US \$10		Semi-Annually	
European	(Distributing)	No	05 \$10	Distributing	Semi-Annually	0.55%
Sustainability	VI (CHF)	No	CHF 10	Accumulation	N/A	0.55%
Fund	VI (CHF	No	CHF 10	Distributing	Semi-Annually	0.55%
	Distributing)	NO	CI II 10	Distributing	Seriii-Ariirualiy	0.5576
	VI	No	EUR	Accumulation	N/A	0.55%
	(Euro)	110	10	7 toodination	14/71	0.0070
	VI	No	EUR	Distributing	Semi-Annually	0.55%
	(Euro		10	3	,	
	Distributing)					
	VI	No	SEK 10	Accumulation	N/A	0.55%
	(SEK)					
	VI	No	SEK 10	Distributing	Semi-Annually	0.55%
	(SEK					
	Distributing)					
	VI	No	GBP	Accumulation	N/A	0.55%
	(Sterling)	NI-	£10	Distallandia a	O : A II	0.550/
	VI (Sterling	No	GBP £10	Distributing	Semi-Annually	0.55%
	Distributing)		210			
	E E	No	US \$10	Accumulation	N/A	0.30%
	E	No	US \$10	Distributing	Semi-Annually	0.30%
	(Distributing)			2.0		0.0070
	E	No	CHF 10	Accumulation	N/A	0.30%
	(CHF)					
	E	No	CHF 10	Distributing	Semi-Annually	0.30%
	(CHF					
	Distributing)					
	E	No	EUR	Accumulation	N/A	0.30%
	(Euro) F	NI-	10	Distallandia a	O : A II	0.000/
	E (Euro	No	EUR 10	Distributing	Semi-Annually	0.30%
	Distributing)		10			
	E E	No	SEK 10	Accumulation	N/A	0.30%
	(SEK)	140	OLIV 10	7 Codmidation	14/71	0.5070
	E	No	SEK 10	Distributing	Semi-Annually	0.30%
	(SEK					
	Distributing)					
	E	No	GBP	Accumulation	N/A	0.30%
	(Sterling)		£10			
	Ε	No	GBP	Distributing	Semi-Annually	0.30%
	(Sterling		£10			
	Distributing) Z	No	US \$10	Accumulation	N/A	0%
	Z	No	US \$10	Distributing	Semi-Annually	0%
	(Distributing)	140	00 \$10	Distributing	Jenn-Annually	070
	Z	No	CHF 10	Accumulation	N/A	0%
	(CHF)		0	, 1000		
	Z	No	CHF 10	Distributing	Semi-Annually	0%
	(CHF				_	
	Distributing)					
	Z	No	EUR	Accumulation	N/A	0%
	(Euro)		10	5		20/
	Z	No	EUR	Distributing	Semi-Annually	0%
	(Euro		10			
	Distributing) Z	No	SEK 10	Accumulation	N/A	0%
	(SEK)	INU	JER IU	Accumuldiiom	IN/A	U /0
	(SER) 7	No	SEK 10	Distributing	Semi-Annually	0%
	(SEK	. 10			John Amindany	
	Distributing)					
	Z	No	GBP	Accumulation	N/A	0%
	(Sterling)		£10			

Z	No	GBP	Distributing	Semi-Annually	0%
(Sterling		£10			
Distributing)					

APPENDIX 3 - INVESTMENT RESTRICTIONS APPLICABLE TO THE FUNDS UNDER THE REGULATION

Investments of a UCITS are confined to: 1.1 Transferable securities and money market instruments which are either admitted to office	
stock exchange in a Member State or non-Member State or which are dealt on a megulated, operates regularly, is recognised and open to the public in a Member State of State.	narket which is
Recently issued transferable securities which will be admitted to official listing on a stocother market (as described above) within a year.	ck exchange or
1.3 Money market instruments other than those dealt on a regulated market.	
1.4 Units of UCITS.	
1.5 Units of AIFs	
1.6 Deposits with credit institutions	
1.7 Financial derivative instruments	
2 Investment Restrictions	
2.1 A UCITS may invest no more than 10% of net assets in transferable securities and instruments other than those referred to in paragraph 1.	money market
Recently Issued Transferable Securities Subject to paragraph (2) a responsible person shall not invest any more than 10% of ass in securities of the type to which Regulation 68(1)(d) of the UCITS Regulations 2011 appearagraph (1) does not apply to an investment by a responsible person in US Securities Rule 144 A securities" provided that; (a) the relevant securities have been issued with an undertaking to register the securities within 1 year of issue; and (b) the securities are not illiquid securities i.e. they may be realised by the UCITS within price, or approximately at the price, which they are valued by the UCITS.	oply. ies known as " es with the SEC
A UCITS may invest no more than 10% of net assets in transferable securities or instruments issued by the same body provided that the total value of transferable securit market instruments held in the issuing bodies in each of which it invests more than 5 40%.	ties and money
The limit of 10% (in 2.3) is raised to 25% in the case of bonds that are issued by a converse which has its registered office in a Member State and is subject by law to special public designed to protect bond-holders. If a UCITS invests more than 5% of its net assets i issued by one issuer, the total value of these investments may not exceed 80% of the roof the UCITS.	olic supervision in these bonds
2.5 The limit of 10% (in 2.3) is raised to 35% if the transferable securities or money market in issued or guaranteed by a Member State or its local authorities or by a non-Member state international body of which one or more Member States are members.	
2.6 The transferable securities and money market instruments referred to in 2.4. and 2.5 sha into account for the purpose of applying the limit of 40% referred to in 2.3.	all not be taken
2.7 Cash booked in accounts and held as ancillary liquidity shall not exceed 20% of the ne UCITS.	et assets of the

2.8 The risk exposure of a UCITS to a counterparty to an OTC derivative may not exceed 5% of net assets.

This limit is raised to 10% in the case of a credit institution authorised in the EEA; a credit institution authorised within a signatory state (other than an EEA Member State) to the Basle Capital Convergence Agreement of July 1988; or a credit institution authorised in Jersey, Guernsey, the Isle of Man, Australia or New Zealand

- 2.9 Notwithstanding paragraphs 2.3, 2.7 and 2.8 above, a combination of two or more of the following issued by, or made or undertaken with, the same body may not exceed 20% of net assets:
 - investments in transferable securities or money market instruments;
 - deposits, and/or
 - counterparty risk exposures arising from OTC derivatives transactions.
- **2.10** The limits referred to in 2.3, 2.4, 2.5, 2.7, 2.8 and 2.9 above may not be combined, so that exposure to a single body shall not exceed 35% of net assets.
- 2.11 Group companies are regarded as a single issuer for the purposes of 2.3, 2.4, 2.5, 2.7, 2.8 and 2.9. However, a limit of 20% of net assets may be applied to investment in transferable securities and money market instruments within the same group.
- 2.12 A UCITS may invest up to 100% of net assets in different transferable securities and money market instruments issued or guaranteed by any Member State, its local authorities, non-Member States or public international body of which one or more Member States are members.

The individual issuers must be listed in the prospectus and may be drawn from the following list: OECD Governments (provided the relevant issues are investment grade), European Investment Bank, European Bank for Reconstruction and Development, International Finance Corporation, International Monetary Fund, Euratom, The Asian Development Bank, European Central Bank, Council of Europe, Eurofima, African Development Bank, International Bank for Reconstruction and Development (The World Bank), The Inter American Development Bank, European Union, Federal National Mortgage Association (Fannie Mae), Federal Home Loan Mortgage Corporation (Freddie Mac), Government National Mortgage Association (Ginnie Mae), Student Loan Marketing Association (Sallie Mae), Federal Home Loan Bank, Federal Farm Credit Bank, Tennessee Valley Authority, Export-Import Bank.

The UCITS must hold securities from at least 6 different issues, with securities from any one issue not exceeding 30% of net assets.

- 3 Investment in Collective Investment Schemes ("CIS")
- **3.1** A UCITS may not invest more than 20% of net assets in any one CIS.
- **3.2** Investment in AIFs may not, in aggregate, exceed 30% of net assets.
- 3.3 The CIS are prohibited from investing more than 10% of net assets in other open-ended CIS.
- When a UCITS invests in the units of other CIS that are managed, directly or by delegation, by the UCITS management company or by any other company with which the UCITS management company is linked by common management or control, or by a substantial direct or indirect holding, that management company or other company may not charge subscription, conversion or redemption fees on account of the UCITS investment in the units of such other CIS.
- 3.5 Where by virtue of investment in the units of another investment fund, a responsible person, an investment manager or an investment advisor receives a commission on behalf of the UCITS (including a rebated commission), the responsible person shall ensure that the relevant commission is paid into the property of the UCITS.

- 4 Index Tracking UCITS
- 4.1 A UCITS may invest up to 20% of net assets in shares and/or debt securities issued by the same body where the investment policy of the UCITS is to replicate an index which satisfies the criteria set out in the Central Bank UCITS Regulations and is recognised by the Central Bank
- 4.2 The limit in 4.1 may be raised to 35%, and applied to a single issuer, where this is justified by exceptional market conditions.
- 5 General Provisions
- An investment company, ICAV or management company acting in connection with all of the CIS it manages, may not acquire any shares carrying voting rights which would enable it to exercise significant influence over the management of an issuing body.
- **5.2** A UCITS may acquire no more than:
 - (i) 10% of the non-voting shares of any single issuing body:
 - (ii) 10% of the debt securities of any single issuing body;
 - (iii) 25% of the units of any single CIS;
 - (iv) 10% of the money market instruments of any single issuing body.

NOTE: The limits laid down in (ii), (iii) and (iv) above may be disregarded at the time of acquisition if at that time the gross amount of the debt securities or of the money market instruments, or the net amount of the securities in issue cannot be calculated.

- **5.3** 5.1 and 5.2 shall not be applicable to:
 - (i) transferable securities and money market instruments issued or guaranteed by a Member State or its local authorities;
 - (ii) transferable securities and money market instruments issued or guaranteed by a non-Member State:
 - (iii) transferable securities and money market instruments issued by public international bodies of which one or more Member States are members;
 - (iv) shares held by a UCITS in the capital of a company incorporated in a non-member State which invests its assets mainly in the securities of issuing bodies having their registered offices in that State, where under the legislation of that State such a holding represents the only way in which the UCITS can invest in the securities of issuing bodies of that State. This waiver is applicable only if in its investment policies the company from the non-Member State complies with the limits laid down in 2.3 to 2.11, 3.1, 3.2, 5.1, 5.2, 5.4, 5.5 and 5.6, and provided that where these limits are exceeded, paragraphs 5.5 and 5.6 below are observed.
 - (v) Shares held by an investment company or investment companies or ICAV or ICAVs in the capital of subsidiary companies carrying on only the business of management, advice or marketing in the country where the subsidiary is located, in regard to the repurchase of units at unit-holders' request exclusively on their behalf.
- **5.4** UCITS need not comply with the investment restrictions herein when exercising subscription rights attaching to transferable securities or money market instruments which form part of their assets.
- The Central Bank may allow recently authorised UCITS to derogate from the provisions of 2.3 to 2.12, 3.1, 3.2, 4.1 and 4.2 for six months following the date of their authorisation, provided they observe the principle of risk spreading.
- 5.6 If the limits laid down herein are exceeded for reasons beyond the control of a UCITS, or as a result of the exercise of subscription rights, the UCITS must adopt as a priority objective for its sales transactions the remedying of that situation, taking due account of the interests of its unitholders.
- 5.7 Neither an investment company, ICAV nor a management company or a trustee acting on behalf of a unit trust or a management company of a common contractual fund, may carry out uncovered sales of:
 - transferable securities;

- money market instruments*;
- units of investment funds; or
- financial derivative instruments.
- **5.8** A UCITS may hold ancillary liquid assets.
- **6** Financial Derivative Instruments ('FDIs')
- **6.1** The UCITS global exposure relating to FDI must not exceed its total net asset value.
- Position exposure to the underlying assets of FDI, including embedded FDI in transferable securities or money market instruments, when combined where relevant with positions resulting from direct investments, may not exceed the investment limits set out in the Central Bank UCITS Regulations/Guidance. (This provision does not apply in the case of index based FDI provided the underlying index is one which meets with the criteria set out in Central Bank UCITS Regulations.)
- **6.3** UCITS may invest in FDIs dealt in over-the-counter (OTC) provided that
 - The counterparties to over-the-counter transactions (OTCs) are institutions subject to prudential supervision and belonging to categories approved by the Central Bank.
- **6.4** Investment in FDIs are subject to the conditions and limits laid down by the Central Bank

In addition, the Investment Manager or any person acting on behalf of the Company or the Investment Manager may not obtain a rebate on any fees or charges levied by an underlying scheme or its management company, or any quantifiable monetary benefits in connection with investments in any underlying scheme.

^{*} Any short selling of money market instruments by UCITS is prohibited

APPENDIX 4 - INVESTMENT TECHNIQUES AND INSTRUMENTS Permitted Financial Derivative Instruments ("FDI")

A Fund may use derivative instruments traded on an organised exchange and on over-the-counter markets, whether such instruments are used for investment purposes or for the purposes of the efficient portfolio management of the Fund. A Fund's ability to use these strategies may be limited by market conditions, regulatory limits and tax considerations and these strategies may be used only in accordance with the investment objectives of the Fund.

Financial Derivative Instruments

Permitted financial derivative instruments

- 1. The Company shall only invest assets of a Fund in an FDI if:
 - 1.1 the relevant reference items or indices consist of one or more of the following: instruments referred to in Regulation 68(1)(a) (f) and (h) of the UCITS Regulations, including financial instruments having one or several characteristics of those assets, financial indices, interest rates, foreign exchange rates or currencies;
 - 1.2 the FDI does not expose the Fund to risks which the Fund could not otherwise assume;
 - 1.3 the FDI does not cause the Fund to diverge from its investment objectives;
 - 1.4 the FDI is dealt in on a Regulated Market or alternatively the conditions in paragraph 6 are satisfied.
- The reference in 1.1 above to financial indices shall be understood as a reference to indices which fulfil the following criteria:
 - 2.1 they are sufficiently diversified, in that the following criteria are fulfilled:
 - (a) the index is composed in such a way that price movements or trading activities regarding one component do not unduly influence the performance of the whole index;
 - (b) where the index is composed of assets referred to in Regulation 68(1) of the UCITS Regulations, its composition is at least diversified in accordance with Regulation 71 of the UCITS Regulations;
 - (c) where the index is composed of assets other than those referred to in Regulation 68(1) of the UCITS Regulations, it is diversified in a way which is equivalent to that provided for in Regulation 71(1) of the UCITS Regulations;
 - they represent an adequate benchmark for the market to which they refer, in that the following criteria are fulfilled:
 - (a) the index measures the performance of a representative group of underlyings in a relevant and appropriate way;
 - (b) the index is revised or rebalanced periodically to ensure that it continues to reflect the markets to which it refers following criteria which are publicly available;

- (c) the underlyings are sufficiently liquid, which allows users to replicate the index, if necessary;
- 2.3 they are published in an appropriate manner, in that the following criteria are fulfilled:
 - (a) their publication process relies on sound procedures to collect prices and to calculate and to subsequently publish the index value, including pricing procedures for components where a market price is not available;
 - (b) material information on matters such as index calculation, rebalancing methodologies, index changes or any operational difficulties in providing timely or accurate information is provided on a wide and timely basis.

Where the composition of assets which are used as underlyings by FDI does not fulfil the criteria set out in 2.1, 2.2 or 2.3 above, those FDI shall, where they comply with the criteria set out in Regulation 68(1)(g) of the UCITS Regulations, be regarded as FDI on a combination of the assets referred to in Regulation 68(1)(g)(i) of the UCITS Regulations, excluding financial indices.

- 3. A transferable security or money market instrument embedding an FDI shall be understood as a reference to financial instruments which fulfil the criteria for transferable securities or money market instruments set out in the UCITS Regulations and which contain a component which fulfils the following criteria:
 - 3.1 by virtue of that component some or all of the cash flows that otherwise would be required by the transferable security or money market instrument which functions as host contract can be modified according to a specified interest rate, financial instrument price, foreign exchange rate, index of prices or rates, credit rating or credit index, or other variable, and therefore vary in a way similar to a stand-alone FDI;
 - 3.2 its economic characteristics and risks are not closely related to the economic characteristics and risks of the host contract;
 - 3.3 it has a significant impact on the risk profile and pricing of the transferable security or money market instrument.
- 4. A transferable security or a money market instrument shall not be regarded as embedding a FDI where it contains a component which is contractually transferable independently of the transferable security or the money market instrument. Such a component shall be deemed to be a separate financial instrument.
- 5. Where the Company enters, on behalf of a Fund, into a total return swap or invests in other FDI with similar characteristics, the assets held by the Fund must comply with Regulations 70, 71, 72, 73 and 74 of the UCITS Regulations.

OTC FDI

- 6. The Company shall only invest assets of a Fund in an OTC FDI if the FDI counterparty is within at least one of the following categories:
 - 6.1 a credit institution that is within any of the categories set out in Regulation 7 of the Central Bank Regulations;
 - 6.2 an investment firm authorised in accordance with MiFID: or

- a group company of an entity issued with a bank holding company licence from the Federal Reserve of the United States of America where that group company is subject to bank holding company consolidated supervision by that Federal Reserve.
- 7. Where a counterparty within paragraphs 6.2 or 6.3:
 - 7.1 was subject to a credit rating by an agency registered and supervised by ESMA that rating shall be taken into account by the Company in the credit assessment process; and
 - 7.2 where a counterparty is downgraded to A-2 or below (or comparable rating) by the credit rating agency referred to in paragraph 7.1 this shall result in a new credit assessment being conducted of the counterparty by the Company without delay.
- 8. Where an OTC FDI referred to in paragraph 6 is subject to a novation, the counterparty after the novation must be:
 - 8.1 an entity that is within any of the categories set out in paragraph 6; or
 - 8.2 a central counterparty that is:
 - (a) authorised or recognised under EMIR; or
 - (b) pending recognition by ESMA under Article 25 of EMIR, an entity classified:
 - (A) by the SEC as a clearing agency; or
 - (B) by the Commodity Futures Trading Commission as a derivatives clearing organisation.
- 9. Risk exposure to the counterparty shall not exceed the limits set out in Regulation 70(1)(c) of the UCITS Regulations, assessed in accordance with paragraph 9.2.
 - 9.2 In assessing risk exposure to the counterparty to an OTC FDI for the purpose of Regulation 70(1)(c) of the UCITS Regulations:
 - (a) the Company shall calculate the exposure to the counterparty using the positive mark-to-market value of the OTC FDI with that counterparty;
 - (b) the Company may net FDI positions with the same counterparty, provided that the Fund is able to legally enforce netting arrangements with the counterparty. For this purpose netting is permissible only in respect of OTC FDI with the same counterparty and not in relation to any other exposures the Fund has with the same counterparty;
 - (c) the Company may take account of collateral received by the FDI in order to reduce the exposure to the counterparty, provided that the collateral meets with the requirements specified in paragraphs (3), (4), (5), (6), (7), (8), (9) and (10) of Regulation 24 of the Central Bank Regulations.
- 10. OTC FDI must be subject to reliable and verifiable valuation on a daily basis and sold, liquidated or closed by an offsetting transaction at any time at their fair value at the Fund's initiative.

Issuer concentration limits

- 11. For the purpose of Regulation 70 of the UCITS Regulations and the calculation of issuer concentration limits of a Fund, the Company shall:
 - 11.1 include any net exposure to a counterparty generated through a securities lending or repurchase agreement, where net exposure means the amount receivable by the Fund less any collateral provided by the Fund;
 - 11.2 include exposures created through the reinvestment of collateral; and
 - 11.3 establish whether the exposure of the Fund is to an OTC counterparty, a broker, a central counterparty or a clearing house.
- 12. The position exposure of the Fund, if any, to the underlying assets of an FDI, including an FDI that is embedded in transferable securities, money market instruments or investment funds, when combined with positions resulting from direct investments:
 - 12.1 shall be calculated in accordance with paragraph 13; and
 - 12.2 shall not exceed the investment limits set out in Regulations 70 and 73 of the UCITS Regulations.
- 13. For the purposes of paragraph 12:
 - when calculating issuer-concentration risk, the FDI (including embedded FDI) must be looked through in determining the resultant position exposure and this position exposure shall be taken into account in the issuer concentration calculations;
 - 13.2 the Company shall calculate the position exposure of the Fund using the commitment approach or the maximum potential loss as a result of default by the issuer (i.e. value-at-risk) approach, whichever is greater; and
 - 13.3 the Company shall calculate the position exposure, regardless of whether the Fund uses VaR for global exposure purposes.
- 14. Paragraph 12 does not apply in the case of an index-based FDI provided the underlying index meets the criteria set out in Regulation 71(1) of the UCITS Regulations.
- 15. Collateral received must at all times meet with the requirements set out in paragraphs 30 to 38 below.
- 16. Collateral passed to an OTC FDI counterparty by or on behalf of a Fund must be taken into account in calculating exposure of the Fund to counterparty risk as referred to in Regulation 70(1)(c) of the UCITS Regulations. Collateral passed may be taken into account on a net basis only if the Fund is able to legally enforce netting arrangements with this counterparty.
- 17. The risk exposures to a counterparty arising from OTC FDI transactions and efficient portfolio management techniques must be combined when calculating the OTC counterparty limit as referred to in Regulation 70(1)(c) of the UCITS Regulations.

Cover requirements

18. Where the initial margin posted to and variation margin receivable from a broker relating to an exchange-traded FDI or an OTC FDI is not protected by client money rules or other similar arrangements to protect the Fund in the event of the insolvency of the broker, the Company shall calculate exposure of the Fund within the OTC counterparty limit as referred

to in Regulation 70(1)(c) of the UCITS Regulations.

- 19. The Company shall ensure that, at all times:
 - 19.1 the Fund is capable of meeting all its payment and delivery obligations incurred by transactions involving FDI;
 - 19.2 the risk management process of the Company includes the monitoring of FDI transactions to ensure that every such transaction is covered adequately;
 - 19.3 a transaction in FDI which gives rise to, or could potentially give rise to, a future commitment on behalf of a Fund is covered in accordance with the conditions specified in paragraph 20.
- 20. The conditions to which paragraph 19.3 refers are:
 - 20.1 in the case of an FDI that is, automatically or at the discretion of the Fund, cashsettled, the Fund must, at all times, hold liquid assets that are sufficient to cover the exposure;
 - 20.2 in the case of an FDI that requires physical delivery of the underlying asset, either:
 - (a) the asset must at all times be held by a Fund; or
 - (b) where either or both of the conditions in paragraphs 21.1 and 21.2 applies, the Fund must cover the exposure with sufficient liquid assets.
- 21. The conditions to which paragraph 20.2(b) refers are:
 - 21.1 the underlying asset consists, or the underlying assets consist, of highly liquid fixed income securities;
 - 21.2 (a) the exposure can be covered without the need to hold the underlying assets;
 - (b) the specific FDI is addressed in the risk management process; and
 - (c) details of the exposure are provided in the prospectus.

In this regard, please note that in the case of the instruments referred to in the section entitled "Investment Techniques and Instruments", the Company considers that from time to time the exposure may be covered with sufficient liquid assets.

Risk management process and reporting

- 22. A Fund must provide the Central Bank with details of its proposed risk management process vis-à-vis its FDI activity pursuant to Chapter 3 of the Central Bank Regulations. The initial filing is required to include information in relation to:
 - 22.1 permitted types of FDI, including embedded FDI in transferable securities and money market instruments;
 - 22.2 details of the underlying risks;
 - 22.3 relevant quantitative limits and how these will be monitored and enforced; and
 - 22.4 methods for estimating risks.

- 23. 23.1 The Company shall in writing notify the Central Bank of material amendments to the initial filing of the risk management process of a Fund, in advance of the amendment being made.
 - 23.2 The Central Bank may object to the making of any proposed amendment that is notified to it under paragraph 23.1.
 - 23.3 (a) No proposed amendment to which the Bank has objected under paragraph 23.2 shall be made to the risk management process of a Fund.
 - (b) Where the Central Bank has objected under paragraph 23.2 to the making of a proposed amendment to the risk management process of a Fund.

The relevant Fund shall not engage in any activity that is associated with or which would derive from the proposed amendment to which the objection has been made.

24. The Company must submit a report to the Central Bank on the Funds' FDI positions on an annual basis. The report, which must include information which reflects a true and fair view of the types of FDI used by the Funds, the underlying risks, the quantitative limits and the methods used to estimate those risks, must be submitted with the annual report of the Company. The Company must, at the request of the Central Bank, provide this report at any time.

Calculation of global exposure

- 25. The Company shall ensure that in the case of each Fund, at all times:
 - 25.1 the Fund complies with the limits on global exposure;
 - 25.2 the Fund establishes and implements appropriate internal risk management measures and limits, irrespective of whether the Fund uses a commitment approach or the VaR approach or any other methodology to calculate global exposure. For the purpose of subparagraph (1), paragraph 12 of Schedule 9 of the UCITS Regulations, a UCITS shall only select a methodology where ESMA has published guidelines on the selected methodology; and
 - 25.3 it calculates the global exposure in accordance with Schedule 2 to the Central Bank Regulations.

Efficient Portfolio Management

Portfolio Management Techniques

- 26. The Company shall only use efficient portfolio management techniques and instruments for the purposes of Regulation 69(2) of the UCITS Regulations where same are in the best interests of the relevant Fund.
- 27. The Company shall ensure that all the revenues arising from efficient portfolio management techniques and instruments, net of direct and indirect operational costs, are returned to the relevant Fund. Direct and indirect operational costs may be paid to counterparties and agents in connection with efficient portfolio management techniques and instruments, which may be related to the Investment Manager or Depositary.
- 28. Techniques and instruments which relate to transferable securities or money market instruments and which are used for the purpose of efficient portfolio management shall be understood as a reference to techniques and instruments which fulfil the following criteria:

- 28.1 they are economically appropriate in that they are realised in a cost-effective way;
- 28.2 they are entered into for one or more of the following specific aims:
 - (a) reduction of risk;
 - (b) reduction of cost:
 - (c) generation of additional capital or income for the Fund with a level of risk which is consistent with the risk profile of the Fund and the risk diversification rules set out in Regulations 70 and 71 of the UCITS Regulations; and
- 28.3 their risks are adequately captured by the risk management process of the Fund.
- 29. Repurchase/reverse repurchase agreements and securities lending (i.e., efficient portfolio management techniques) may only be effected in accordance with normal market practice.

Collateral

- 30. The Company shall ensure, in engaging in efficient portfolio management techniques and instruments, that:
 - 30.1 every asset that is received by a Fund as a result of engaging in efficient portfolio management techniques and instruments is treated as collateral;
 - 30.2 such techniques comply with the criteria set down in paragraph 24(2) of the Central Bank Regulations;
 - 30.3 at all times, collateral that is received by a Fund meets the criteria specified in paragraph 31.
- 31. The conditions for the receipt of collateral by a Fund, to which paragraph 30 refers, are:
 - 31.1 **Liquidity:** Collateral received, other than cash, should be highly liquid and traded on a Regulated Market or multilateral trading facility with transparent pricing in order that it can be sold quickly at a price that is close to its pre-sale valuation. Collateral received should also comply with the provisions of Regulation 74 of the UCITS Regulations.
 - 31.2 **Valuation:** Collateral that is received should be valued on at least a daily basis and assets that exhibit high price volatility should not be accepted as collateral unless suitably conservative haircuts are in place.
 - 31.3 **Issuer credit quality:** Collateral received should be of high quality. The Company shall ensure that:
 - (a) where the issuer was subject to a credit rating by an agency registered and supervised by ESMA that rating shall be taken into account by the Company in the credit assessment process; and
 - (b) where an issuer is downgraded to A-2 or below (or comparable ratings) by the credit rating agency referred to in sub-paragraph (a) this shall result in a new credit assessment being conducted of the issuer by the Company without delay.
 - 31.4 **Correlation:** Collateral received should be issued by an entity that is independent

from the counterparty. There should be a reasonable ground for the Company to expect that it would not display a high correlation with the performance of the counterparty.

31.5 **Diversification (asset concentration):**

- (a) Subject to sub-paragraph (b) below, collateral received should be sufficiently diversified in terms of country, markets and issuers with a maximum exposure to a given issuer of 20% of the Net Asset Value of the Fund. When a Fund is exposed to different counterparties, the different baskets of collateral should be aggregated to calculate the 20% limit of exposure to a single issuer.
- (b) It is intended that a Fund may be fully collateralised in different transferable securities and money market instruments issued or guaranteed by a Member State, one or more of its local authorities, a third country, or a public international body to which one or more Member States belong. The Fund should receive securities from at least six different issues, but securities from any single issue should not account for more than 30% of the Fund's Net Asset Value. The Member States, local authorities, third countries, or public international bodies or issuing or guaranteeing securities which a Fund is able to accept as collateral for more than 20% of its Net Asset Value shall be drawn from the following list:

OECD Governments (provided the relevant issues are investment grade), European Investment Bank, European Bank for Reconstruction and Development, International Finance Corporation, IMF, Euratom, The Asian Development Bank, ECB, Council of Europe, Eurofima, African Development Bank, International Bank for Reconstruction and Development (The World Bank), The Inter American Development Bank, EU, Federal National Mortgage Association (Fannie Mae), Federal Home Loan Mortgage Corporation (Freddie Mac), Government National Mortgage Association (Ginnie Mae), Student Loan Marketing Association (Sallie Mae), Federal Home Loan Bank, Federal Farm Credit Bank and Tennessee Valley Authority.

- 31.6 **Immediately available:** Collateral received should be capable of being fully enforced by the Fund at any time without reference to or approval from the counterparty.
- 32. The Company shall ensure that the Fund's risk management process identifies, manages and mitigates risks linked to the management of collateral, including operational risks and legal risks.
- 33. Where a Fund receives collateral on a title transfer basis, the Company shall ensure that the collateral is to be held by the Depositary. Where a Fund receives collateral on any basis other than a title transfer basis, that collateral may be held by a third party depositary, provided that that depositary is subject to prudential supervision and is unrelated and unconnected to the provider of the collateral.
- 34. The Company shall not sell, pledge or re-invest the non-cash collateral received by a Fund.
- 35. Where the Company invests cash collateral received by a Fund, such investments shall only be made in one or more of the following:
 - 35.1 a deposit with a credit institution referred to in Regulation 7 of the Central Bank Regulations;

- 35.2 a high-quality government bond;
- 35.3 a reverse repurchase agreement provided the transaction is with a credit institution referred to in Regulation 7 of the Central Bank Regulations and the Fund is able to recall at any time the full amount of cash on an accrued basis; or
- 35.4 short-term money market funds as defined in the ESMA Guidelines on a Common Definition of European Money Market Funds (Ref: CESR/10-049).
- 36. Where the Company invests cash collateral received by a Fund: (a) that investment shall comply with the diversification requirements applicable to non-cash collateral; and (b) invested cash collateral shall not be placed on deposit with the counterparty or with any entity that is related or connected to the counterparty.
- 37. The Company shall ensure that, where a Fund receives collateral for at least 30% of its assets, there is in place an appropriate stress testing policy and stress tests are carried out regularly under normal and exceptional liquidity conditions to enable the Company to assess the liquidity risk attached to the collateral. The stress testing policy should at least prescribe the following components:
 - 37.1 the design of stress test scenario analysis including calibration, certification and sensitivity analysis;
 - 37.2 the empirical approach to impact assessment, including back-testing of liquidity risk estimates;
 - 37.3 the reporting frequency and the threshold(s) for limits and losses; and
 - 37.4 the mitigation actions to reduce loss including haircut policy and gap risk protection.
- 38. The Company shall establish and ensure adherence to a haircut policy for a Fund, adapted for each class of assets received as collateral. When devising the haircut policy, the Company shall take into account the characteristics of the assets, such as the credit standing or the price volatility, as well as the outcome of the stress tests performed in accordance with Regulation 21 of the Central Bank Regulations. The Company shall document the haircut policy and the Company shall justify and document each decision to apply a specific haircut or to refrain from applying any haircut, to any specific class of assets.
- 39. Where a counterparty to a repurchase or a securities lending agreement which has been entered into by the Company on behalf of a Fund:
 - 39.1 was subject to a credit rating by an agency registered and supervised by ESMA that rating shall be taken into account by the Company in the credit assessment process; and
 - 39.2 where a counterparty is downgraded to A-2 or below (or comparable rating) by the credit rating agency referred to in sub-paragraph (a) this shall result in a new credit assessment being conducted of the counterparty by the Company without delay.
- 40. The Company shall ensure that it is at all times able to recall any security that has been lent out or to terminate any securities lending agreement to which it is party.

Repurchase and reverse repurchase agreements

41. Where the Company enters into a reverse repurchase agreement on behalf of a Fund it shall ensure that is the Fund is at all times able to recall the full amount of cash or to

terminate the relevant agreement on either an accrued basis or a mark-to-market basis.

- 42. In circumstances in which cash is, by virtue of the obligation under paragraph 41 recallable at any time on a mark-to-market basis, the Company shall use the mark-to-market value of the reverse repurchase agreement for the calculation of the Net Asset Value of the Fund.
- 43. Where the Company enters into a repurchase agreement on behalf of a Fund it shall ensure that the Fund is at all times able to recall any securities that are subject to the repurchase agreement or to terminate the repurchase agreement into which it has entered. Fixed-term repurchase and reverse repurchase agreements that do not exceed seven days should be considered as arrangements on terms that allow the assets to be recalled at any time by the Company.
- 44. Repurchase/reverse repurchase agreements or securities lending do not constitute borrowing or lending for the purposes of Regulation 103 and Regulation 111 of the UCITS Regulations, respectively.
- Each Fund is obliged to require the counterparty to exchange variation margin in accordance with the requirements of EMIR, to cover any change in the mark-to-market exposure of derivative transactions, other than physically settled FX forwards. Currently each Fund only exchanges collateral in the form of cash, which each Fund holds through the Depositary, and does not reinvest. No Fund currently expects to exchange initial margin under EMIR, since no Fund currently trades nor anticipates trading derivatives in an average aggregate notional amount of EUR 8 billion or greater.

In addition to the above, the Company complies with the requirements of EMIR in relation to collateralisation by:

- 45.1 entering into ISDA Variation Margin Credit Support Annexes or equivalent market standard documents ("VM CSAs") with each of its derivative counterparties. These VM CSAs allow for the exchange of variation margin between the parties, which is intended to cover mark-to-market exposure; and
- 45.2 adhering to EMIR risk management policies and procedures.

APPENDIX 5 - REGULATED MARKETS

With the exception of permitted investments in unlisted securities or in units of open-ended collective investment schemes, investment will be restricted to those stock exchanges and markets listed in the Prospectus. The Regulated Markets shall comprise any of the following:-

- (a) any stock exchange located in any of the following countries:- a member state of the EU, Australia, Canada, Japan, Hong Kong, New Zealand, Norway, Switzerland, United Kingdom, United States of America; or
- (b) the Korea Exchange, the Stock Exchange of Singapore Dealing and Automated Quotation System (SESDAQ) and the Singapore Exchange (SGX); or
- (c) any stock exchange included in the following list:

Argentina the stock exchanges in Buenos Aires, Cordoba,

Mendoza, Rosario and La Plata;

Bahrain the stock exchange in Manama;

Benin, Burkina Faso, Guinea-Bissau, the Ivory Coast, Mali, Niger, Senegal

and Togo

BRVM (Bourse Régionale des Valeurs Mobilières)

Bangladesh the stock exchange in Dhaka;

Botswana the stock exchange in Serowe;

Brazil the stock exchanges in Sao Paulo, Brasilia, Bahia-

Sergipe - Alagoas, Extremo Sul Porto Alegre, Parana Curitiba, Regional Fortaleza, Santos, Pernambuco e

Bahia Recife and Rio de Janeiro;

Chile the stock exchange in Santiago;

China the stock exchanges in Shanghai and Shenzhen;

Colombia the stock exchanges in Bogota, Medellin and Cali;

Croatia the stock exchange in Zagreb;

Egypt the stock exchanges in Cairo and Alexandria;

Ghana the stock exchange in Accra;

India the stock exchanges in Mumbai, Madras, Delhi,

Ahmedabad, Bangalore, Cochin, Gauhati, Magadh, Pune, Hyderabad, Ludhiana, Uttar Pradesh and

Calcutta;

Indonesia the stock exchanges in Jakarta and Surabaya;

Israel the stock exchange in Tel Aviv;

Jordan the stock exchange in Amman;

Kenya the stock exchange in Nairobi;

Lebanon the stock exchange in Lebanon;

Mauritius Securities Exchange of Mauritius Ltd.;

Malaysia the stock exchange in Kuala Lumpur;

Mexico the stock exchange in Mexico City;

Morocco the stock exchange in Casablanca;

Nigeria the stock exchanges in Lagos, Kaduna and Port

Harcourt;

Oman the Muscat Securities Market in Oman;

Pakistan the stock exchange in Karachi;

Peru the stock exchange in Lima;

Philippines the stock exchanges in Manila and Makati;

Qatar the stock exchange in Doha;

Russia the Moscow Exchange MICEX-RTS;

Saudi Arabia the stock exchanges in Riyadh;

Serbia the stock exchanges in Belgrade;

South Africa the stock exchange in Johannesburg;

Sri Lanka the stock exchange in Colombo;

Taiwan the stock exchange in Taipei, Gre Tai Securities Market;

Thailand the stock exchange in Bangkok;

Turkey the stock exchange in Istanbul;

United Arab Emirates the stock exchange in the United Arab Emirates;

Vietnam the stock exchanges in Hanoi and Ho Chi Minh;

Zambia the Zambian stock exchange;

- (d) any of the following:
 - (i) the market organised by the International Capital Market Association;
 - (ii) a market comprising dealers which are regulated by the Federal Reserve Bank of New York and the United States Securities and Exchange Commission;
 - (iii) a market comprising dealers which are regulated by the United States National Association of Securities Dealers and the United States Securities and Exchange Commission;

- (iv) NASDAQ:
- (v) the Over-the-Counter market in Japan regulated by the Securities Dealers Association of Japan; and
- (vi) China's Interbank Bond Market
- (e) In relation to any financial derivative instruments these will be traded on the following exchanges:-
 - (i) the market organised by the International Capital Market Association; the overthe-counter market in the U.S. conducted by primary and secondary dealers regulated by the Securities and Exchange Commission and by the National Association of Securities Dealers, Inc. and by banking institutions regulated by the U.S. Comptroller of the Currency, the Federal Reserve System or Federal Deposit Insurance Corporation; the market conducted by banks and other institutions regulated by the Financial Conduct Authority and subject to the Inter-Professional Conduct provisions of the FCA's Market Conduct Sourcebook and market in non-investment products which is subject to the guidance contained in the Non-Investment Products Code drawn up by the participants in the London market, including the Financial Conduct Authority and the Bank of England; ICE Clear Europe; LCH.Clearnet; the over-the-counter market in Japan regulated by the Securities Dealers Association of Japan; AIM - the Alternative Investment Market in the UK, regulated by the London Stock Exchange; the French Market for Titres de Creance Negotiable (over-the-counter market in negotiable debt instruments); the over-the-counter market in Canadian Government Bonds regulated by the Investment Dealers Association of Canada; and
 - (ii) American Stock Exchange,

Australian Securities Exchange,

Bolsa Mexicana de Valores,

Chicago Board of Trade,

Chicago Board Options Exchange,

Chicago Mercantile Exchange,

Copenhagen Stock Exchange (including FUTOP),

Eurex Deutschland,

Euronext Amsterdam,

OMX Exchange Helsinki,

Hong Kong Stock Exchange,

Kansas City Board of Trade,

Financial Futures and Options Exchange,

Euronext Paris,

MEFF Rent Fiji,

MEFF Renta Variable,

Montreal Stock Exchange,

New York Futures Exchange,

New York Mercantile Exchange,

New York Stock Exchange,

New Zealand Futures and Options Exchange,

OMLX The London Securities and Derivatives Exchange Ltd.,

OM Stockholm AB,

Osaka Securities Exchange,

Pacific Stock Exchange,

Philadelphia Board of Trade,

Philadelphia Stock Exchange,

Singapore Stock Exchange,

South Africa Futures Exchange (SAFEX),

Sydney Futures Exchange,

The National Association of Securities Dealers Automated Quotations System (NASDAQ);

Tokyo Stock Exchange;

TSX Group Exchange.

The markets and exchanges described above are set out herein in accordance with the requirements of the Central Bank which does not issue a list of approved exchanges and markets.

APPENDIX 6 - DEFINITIONS

"Accumulation Shares" means Shares of a Class of a Fund designated as an Accumulation

Class in Appendix 2.

"Administration Agreement" means the agreement dated 30 June, 1999 between the Company

and the Administrator as amended by a supplemental agreement

dated 31 May 2007 as amended from time to time;

"Administrator" means HSBC Securities Services (Ireland) DAC;

"ADR" means American Depositary Receipts;

"Articles of Association" means the Articles of Association of the Company;

"Anti-Dilution Adjustment" means a percentage charge determined by the Investment

Manager that is charged:-

on a Dealing Day where there are net subscriptions into a Fund and which will be included in the Net Asset Value per Share which is the subscription price. This charge reflects the costs incurred by a Fund in purchasing additional portfolio securities upon the subscription for Shares in a Fund; or

on a Dealing Day where there are net redemptions from a Fund and which will be included in the Net Asset Value per Share which is the redemption price. This charge reflects the costs incurred by a Fund in disposing of portfolio securities to meet the redemption requests.

The charge shall not exceed in any event 2% of the subscription or redemption monies, as the case may be, and in both cases the charge shall be paid into or retained by the Fund, as the case may be, in order to discharge the typical costs of dealing in the underlying investments of the Fund, such as dealing spreads, dealing charges, fees and taxes;

In certain jurisdictions an Anti-Dilution Adjustment is referred to as

a swing pricing adjustment;

means the Association of South East Asian Nations. At the date of

this Prospectus, the member countries of ASEAN comprise Singapore, Malaysia, Thailand, Indonesia, the Philippines,

Vietnam, Brunei, Cambodia, Laos and Myanmar.

"Asia", "Asian", "Asian means Australia, Bangladesh, China, Hong Kong, India, Indonesia, Region" or "Asia Pacific" Japan, Malaysia, New Zealand, Pakistan, Philippines, Singapore,

South Korea, Sri Lanka, Taiwan, Thailand and Vietnam;

"AU\$" or "Australian Dollar" means the lawful currency of Australia;

"ASEAN"

"Base Currency"

means the base currency of the Company and each Fund, which is US Dollars, save for the Stewart Investors European Sustainability Fund, for which it is Euro;

"Bond Connect"

means an initiative launched in July 2017 for mutual access between the Hong Kong and Mainland China bond markets through a cross-border platform.

"Bond Funds"

means First Sentier Asia Strategic Bond Fund, First Sentier Asian Quality Bond Fund, First Sentier Global Bond Fund, First Sentier High Quality Bond Fund, First Sentier Long Term Bond Fund, First Sentier Emerging Markets Bond Fund and First Sentier Global Credit Income Fund, the First Sentier US High Yield Bond Fund, First Sentier US High Yield Quality Bond Fund and such other funds established by the Company from time to time for the purpose of investing primarily in fixed income securities;

"Business Day"

means

- (a) in respect of all Funds other than FSSA All China Fund, FSSA China A Shares Fund, FSSA China Focus Fund, FSSA China Growth Fund, FSSA Greater China Growth Fund, FSSA Hong Kong Growth Fund, FSSA Indian Subcontinent Fund, FSSA Japan Equity Fund and Stewart Investors Indian Subcontinent Sustainability Fund, a day (excluding Saturday and Sunday) on which banks in Dublin are open for business and/or such other day or days as the Directors may, with the approval of the Depositary, determine;
- **(b)** in respect of FSSA All China Fund and FSSA China A Shares Fund, a day (excluding Saturday and Sunday) on which banks in Dublin are open for business and on which the Hong Kong Stock Exchange, Shenzhen Stock Exchange and Shanghai Stock Exchange are open for the business of dealing in securities, and/or such other day or days as the Directors may, with the approval of the Depositary, determine;
- (c) in respect of FSSA China Focus Fund, FSSA China Growth Fund, FSSA Greater China Growth Fund and FSSA Hong Kong Growth Fund, a day (excluding Saturday and Sunday) on which banks in Dublin are open for business and on which the Hong Kong Stock Exchange is open for the business of dealing in securities, and/or such other day or days as the Directors may, with the approval of the Depositary, determine;
- (d) in respect of FSSA Indian Subcontinent Fund and Stewart Investors Indian Subcontinent Sustainability Fund, a day (excluding Saturday and Sunday) on which banks in Dublin are open for business and on which the Bombay Stock Exchange and the National Stock Exchange of India are open for the business of dealing in securities, and/ or such other day or days as the Directors may, with the approval of the Depositary, determine; and
- (e) in respect of FSSA Japan Equity Fund, a day (excluding Saturday and Sunday) on which banks in Dublin are open for business and on which the Tokyo Stock Exchange and the Osaka Securities Exchange are open for the business of dealing in

securities, and/or such other day or days as the Directors may, with

the approval of the Depositary, determine.

"CHF" means the lawful currency of Switzerland;

"CCP" means a central clearing counterparty in respect of derivatives

transactions;

"CFET" means the China Foreign Exchange Trade System & National

Interbank Funding Centre:

"CIBM" means the China's Interbank Bond Market;

"Central Bank" means the Central Bank of Ireland, or any successor regulatory

authority thereto;

"Chinese Stock Exchanges" means the Shanghai Stock Exchange and the Shenzhen Stock

Exchange;

"China A Shares" means shares issued by companies listed on the Shanghai Stock

Exchange or the Shenzhen Stock Exchange, traded in onshore Renminbi and available for investment by domestic (Chinese)

investors and foreign investors;

"China B Shares" means shares issued by companies incorporated in the PRC and

listed on either of the Chinese Stock Exchanges, traded in foreign currencies and available for investment by domestic (Chinese)

investors and foreign investors;

"Class" means any class of Shares in the Company;

"Class Expenses" means the expenses of registering a Class in any jurisdiction or

with any stock exchange, regulated market or settlements system and such other expenses arising from such registration and such further expenses howsoever arising as may be disclosed in the

Prospectus;

"Company" means First Sentier Investors Global Umbrella Fund plc, an

umbrella investment company with variable capital and with segregated liability between sub-funds, incorporated in Ireland pursuant to the Companies Act 2014 and authorised by the Central

Bank pursuant to the Regulations;

"CSRC" means the China Securities Regulatory Commission of the PRC.

the government agency responsible for matters relating to

securities regulation;

"Currency Hedged Share

Classes"

means a Class in respect of which the Company effects a hedge either from the Base Currency of the Fund into the currency of denomination of the Currency Hedged Share Class concerned

and/or from the currency of denomination of certain (but not necessarily all) assets of the relevant Fund into the currency of the

Currency Hedged Share Class concerned;

"Dealing Day" means any Business Day or Business Days as the Directors may

from time to time determine, provided that there shall be one such Dealing Day per fortnight and provided further that unless otherwise determined and notified to the Central Bank and notified to Shareholders in advance, as and from the date of this Prospectus, every Business Day following the Initial Offer Period

for each Fund shall be a Dealing Day;

"Depositary" means the Dublin branch of HSBC Continental Europe;

"Depositary Agreement" means the agreement dated 12 August 2016 between the

Company and HSBC Institutional Trust Services (Ireland) DAC and as novated by operation of law on 1 April 2019 from HSBC Institutional Trust Services (Ireland) DAC to the Depositary as

amended from time to time:

"Directive" means the Council Directive of 13 July, 2009 (2009/65/EC) on the

> coordination of laws, regulations and administrative provisions relating to undertakings for collective investment in transferable

securities (UCITS) as amended by Directive 2014/91/EU:

means the directors of the Company for the time being and any "Directors"

duly constituted committee thereof;

"Distributor" means First Sentier Investors (UK) Funds Limited and First Sentier

Investors (Singapore);

"Distribution Agreement" means an agreement between the Company, the Investment

Manager and a Distributor:

"Distributing Shares" means Shares of a Class of a Fund designated as a Distributing

Class in Appendix 2;

"EEA" Austria, Belgium, Bulgaria, Cyprus, Czech Republic, Denmark,

> Estonia, Finland, France, Germany, Greece, Hungary, Iceland, Ireland, Italy, Latvia, Lichtenstein, Lithuania, Luxemburg, Malta, Netherlands, Norway, Poland, Portugal, Romania, Slovakia,

Slovenia, Sweden, Spain, United Kingdom;

"Emerging Markets" means any country which is not classified as a developed market

by MSCI or FTSE, or which are categorised by the World Bank as middle or low-income, or which are not members of the

Organisation for Economic Co-operation and Development;

"EMIR" the EU Regulation on OTC derivatives, central counterparties and

trade repositories;

means the countries in which the Emerging Markets are "Emerging Market Countries"

established:

"Equity Funds" means the FSSA All China Fund, the FSSA Asian Equity Plus

Fund, the FSSA Asian Growth Fund, the FSSA Asia Focus Fund, the FSSA Asia Opportunities Fund, the FSSA Asia Pacific All Cap Fund, the First Sentier Asian Property Securities Fund, the FSSA China A Shares Fund, the FSSA China Focus Fund, the FSSA China Growth Fund, the FSSA Global Emerging Markets Focus Fund, the First Sentier Global Listed Infrastructure Fund, the First Sentier Global Property Securities Fund, the First Sentier Global Resources Fund, the FSSA Greater China Growth Fund, the FSSA Hong Kong Growth Fund, the FSSA Indian Subcontinent Fund, the FSSA Japan Equity Fund, the FSSA ASEAN All Cap Fund, the First Sentier Responsible Listed Infrastructure Fund, the Stewart Investors Global Emerging Markets Leaders Fund, the Stewart Investors Worldwide Equity Fund, the Stewart Investors Worldwide Leaders Sustainability Fund, the Stewart Investors Worldwide Sustainability Fund, the Stewart Investors Asia Pacific and Japan Sustainability Fund, the Stewart Investors Asia Pacific Leaders Sustainability Fund, the Stewart Investors Asia Pacific Sustainability Fund, the Stewart Investors Global Emerging Markets Leaders Sustainability Fund, the Stewart Investors Global Emerging Markets Sustainability Fund, the Stewart Investors European Sustainability Fund, the Stewart Investors Indian Subcontinent Sustainability Fund, the Stewart Investors Latin America Fund, and such other Funds established by the Company from time to time for the purpose of primarily investing in equities

securities;

"ERISA Plan"

means (i) any employee benefit plan within the meaning of section 3(3) of the United States Employee Retirement Income Security Act of 1974, as amended ("ERISA") and subject to Title I of ERISA; or (ii) any individual retirement account or plan subject to Section 4975 of the United States Internal Revenue Code of 1986;

"EU" means the European Union;

"Euro", "EUR", or "€" means euro, the unit of the European single currency;

"Excess Loss" is defined under the section headed "Hedged Share Classes";

"Exchange" means any exchange on which transactions in financial

instruments may be conducted;

"FDI" means financial derivative instruments;

"First Sentier Investors" or

"FSI"

means the group of companies of which the Investment Manager

is part;

"FSSA" means FSSA Investment Managers;

"FSIM UK" means First Sentier Investors (UK) IM Limited;

"Fund" means any fund or funds from time to time established by the

Company that is or are described in this Prospectus;

"GBP£" or "Sterling" means the lawful currency of the United Kingdom;

"GDRs" means Global Depositary Receipts;

"HK\$" or "Hong Kong Dollar" means the lawful currency of Hong Kong;

"Infrastructure" means infrastructure and infrastructure-related securities, such as

companies involved in the development of Infrastructure. The Infrastructure sector includes, but is not limited to, utilities (e.g. water and electricity), highways and railways, airports services, marine ports and services, and oil and gas storage and

transportation;

"Initial Offer Period" means in respect of any Class of Shares in any Fund that is first

offered in accordance with this Prospectus, the period beginning on 10 December 2021 and ending on 9 June 2022, or such other period determined by the Directors in accordance with the

requirements of the Central Bank;

"Investment Manager"

means First Sentier Investors (Hong Kong) Limited;

"Investment Management

Agreement"

means the investment management agreement dated 2 June 1999 as amended by a supplemental agreement dated 31 May 2007 between the Company and the Investment Manager as amended

from time to time:

"Investor Money Regulations"

means the Central Bank (Supervision and Enforcement) Act 2013 (Section 48(1)) Investor Money Regulation 2015 for fund service

providers, as amended:

"Irish Resident" means, any person resident or ordinarily resident in Ireland;

".IPY" means the lawful currency of Japan;

"J.P. Morgan Emerging Markets Bond Index Global

Diversified"

means J.P. Morgan Emerging Markets Bond Index Global Diversified which tracks total returns for U.S. dollar-denominated debt instruments issued by emerging market sovereign and quasisovereign entities: Brady bonds, loans and Eurobonds:

"Latin America"

means the following countries: Brazil; Mexico; Chile; Colombia; Peru; with other markets including Argentina; Bermuda; Bolivia; British Virgin Islands; Cayman Islands; Costa Rica; Jamaica; Panama; Trinidad & Tobago; Virgin Islands (US); and Venezuela, or countries in Central and South America including Mexico and the Caribbean:

"Mainland China" or "China" or "PRC"

means the People's Republic of China, excluding Hong Kong, Macau and Taiwan:

"Multi-Asset Funds"

means First Sentier Multi-Asset Growth and Income Fund and such other Funds established by the Company from time to time for the purpose of investing in multiple asset classes;

"NEEQ"

means the National Equities Exchange and Quotations;

"Net Asset Value" or "NAV"

means the Net Asset Value of a Fund, calculated as described herein;

"Net Asset Value per Share" or "NAV per Share"

means the Net Asset Value divided by the number of Shares of a Class in issue:

"PBOC"

means the People's Bank of China;

"QFII/RQFII"

means a qualified foreign investor which has been approved by CSRC to invest in China's securities and futures with funds (in foreign currencies and/or offshore Renminbi) overseas or, as the

context may require, the QFII/RQFII regime;

"Regulations" means the European Communities (Undertakings for Collective

Investment in Transferable Securities) Regulations, 2011, the Central Bank (Supervision and Enforcement) Act 2013 (Section 48(1)) (Undertakings for Collective Investment in Transferable Securities) Regulations, 2015, as amended, and any rules, regulations and guidance from time to time issued by the Central

Bank pursuant thereto;

"Regulated Market" means any stock exchange or regulated market in the European

> Union or a stock exchange or regulated market which is provided for in the Articles of Association details of which are set out in

Appendix 5:

"REITs" means Real Estate Investment Trusts:

"Relevant Institution" means an EU credit institution, a bank authorised in a member state

> of the European Economic Area ("EEA") (Norway, Iceland, Liechtenstein) or a bank authorised by a signatory other than an EU member state or a member state of the EEA, to the Basle Capital Convergence Agreement of July 1988 (Switzerland,

Canada, Japan, United States of America);

"Renminbi" or "RMB" means the lawful currency of China;

"Reporting Fund" means a Fund or Share Class which has been granted reporting

fund status by HM Revenue & Customs;

"SAFE" means the PRC State Administration of Foreign Exchange, the

government agency responsible for matters relating to foreign

exchange administration;

"SEK" means the lawful currency of Sweden;

"Securities Financing

Regulation (EU) 2015/2365 of the European Parliament and of the Transactions Regulation" Council of 25 November 2015 on transparency of securities financing

transactions and of reuse and amending Regulation (EU) No 648/2012, as such may be amended, supplemented or replaced from

time to time.

"SFDR" means EU Regulation 2019/2088 on sustainability-related disclosures

in the financial services sector:

"Share" or "Shares" means a share or shares in the capital of the Company;

"Shareholder" means a holder of Shares in the Company;

"Singapore Dollars" or "SG \$" means the lawful currency of Singapore;

"Stock Connects" means the Shanghai-Hong Kong Stock Connect and the

Shenzhen-Hong Kong Stock Connect;

"Sub-Investment Manager" means the person or persons from time to time appointed by the

Investment Manager to manage the assets of a Fund;

"Sub-Investment means an agreement made between the Investment Manager and

a Sub-Investment Manager as amended from time to time; Management Agreement"

"Subscriber Shares"

means the initial share capital of 30,000 shares of no par value;

"Sustainable Investment"

means, as defined under SFDR, an investment in an economic contributes to an environmental objective, as activity that measured, for example, by key resource efficiency indicators on the use of energy, renewable energy, raw materials, water and land, on the production of waste, and greenhouse gas emissions, or on its impact on biodiversity and the circular economy, or an investment in an economic activity that contributes to a social objective, in particular an investment that contributes to tackling inequality or that fosters social cohesion, social integration and labour relations, or an investment in human capital or economically or socially disadvantaged communities, provided that such investments do not significantly harm any of those objectives and that the investee companies follow good governance practices, in particular with respect to sound management structures, employee relations, remuneration of staff and tax compliance;

"Sustainability Risk"

means, as defined under SFDR, an environmental, social or governance event or condition that, if it occurs, could cause an actual or a potential material negative impact on the value of the investment:

"Taxonomy Regulation"

means EU Regulation 2019/2088 on the establishment of framework to facilitate sustainable investment:

"UCITS"

means an undertaking for collective investment in transferable securities established pursuant to the Regulations;

"UCITS Directive"

means Directive 2009/65/EC of the European Parliament and of the Council of 13 July 2009 as may be amended or replaced from time to time:

"U.S."

means the United States of America (including the States and the District of Columbia), its territories, possessions and all other areas subject to its jurisdiction;

"U.S. Dollars" or "US\$"

means the lawful currency of the U.S.; and

"U.S. Person"

means, the same as in Regulation S of the Securities Act of 1933 as amended from time to time unless otherwise determined by the Directors, and includes (i) a citizen or resident of the U.S.; (ii) a corporation, partnership, or other entity organised in or under the laws of the U.S. or any state; (iii) an estate or trust the executor, administrator or trustee of which is a U.S. person as defined above. the income or beneficiaries of which are subject to U.S. federal income tax; and (iv) certain accounts held by a dealer or other fiduciary where the person exercising discretion over the account is a U.S. Person. U.S. Person shall not include corporations, partnerships or other entities which are organised or incorporated under the laws of any non U.S. jurisdiction that are controlled, directly or indirectly, by a U.S. Person as described above, unless such corporation, partnership or other entity was formed by such U.S. Person principally for the purpose of investing in securities not registered under the Securities Act.

APPENDIX 7 - FUND RISK TABLE

Fund Risk Table																	Ris	ks																		\neg
Fund Name	Α	В	С	D	D 1	D 2	Е	F	G	Н	ı	J	K	L	M	N	N 1	0	Р	Q	R	R 1	R 2	R 3	s	Т	U	٧	w	Х	Υ	z	A A	B B	C	D D
FSSA Asia Focus Fund	•	•		•	•	•			•	•	•		•					•	•						•			•		•	•					
FSSA Asia Opportunities Fund	•	•		•	•	•			•	•	•		•					•	•						•			•		•	•					
FSSA Asia Pacific All Cap Fund	•	•		•	•	•			•	•	•		•					•	•						•			•		•	•					_
FSSA All China Fund	•	•		•	•	•			•	•	•		•					•	•						•			•		•	•					
FSSA Asian Equity Plus Fund	•	•		•	•	•			•	•	•		•					•	•	•					•			•		•	•					
FSSA Asian Growth Fund	•	•		•	•	•			•	•	•		•					•	•						•			•		•	•					
First Sentier Asian Property Securities Fund	•	•		•	•		•	•	•	•	•		•						•	•					•		•	•								
FSSA China A Shares Fund	•	•		•	•	•			•	•	•		•					•	•						•			•		•	•					
FSSA China Focus Fund	•	•		•	•	•			•	•	•		•					•	•						•			•		•	•					
FSSA China Growth Fund	•	•		•	•	•			•	•	•		•					•	•						•					•	•					
FSSA Global Emerging Markets Focus Fund	•	•		•	•	•				•	•		•					•	•						•			•		•	•					
First Sentier Global Listed Infrastructure Fund	•							•		•	•	•	•						•	•					•											
First Sentier Global Property Securities Fund	•	•					•	•		•	•		•						•	•					•		•	•								
First Sentier Global Resources Fund	•	•						•		•	•		•						•						•	•		•								
FSSA Greater China Growth Fund	•	•		•	•	•			•	•	•		•					•	•						•			•		•	•					
FSSA Hong Kong Growth Fund	•	•		•	•	•			•	•	•		•					•	•						•						•					
FSSA Indian Subcontinent Fund	•	•	•						•	•	•		•						•						•			•								
FSSA Japan Equity Fund	•								•	•	•		•						•						•											
FSSA ASEAN All Cap Fund	•	•		•	•	•			•	•	•		•					•	•						•			•		•	•					
First Sentier Responsible Listed Infrastructure Fund	•							•		•	•	•	•						•	•					•											•
First Sentier Asia Strategic Bond Fund	•	•		•	•				•				•	•	•	•	•		•		•	•	•	•	•			•	•			•			•	
First Sentier Asian Quality Bond Fund	•	•		•	•				•				•	•	•		•		•		•	•	•	•	•			•	•			•			•	
First Sentier Emerging Markets Bond Fund	•	•		•	•				•				•	•	•	•			•	•	•	•			•				•			•			•	
First Sentier Global Bond Fund	•								•				•	•	•	•			•		•			•	•			•	•			•			•	

Fund Risk Table																Ris	ks																	
Fund Name	Α	В	C C) D	2	E	F	G	Н	I	J	K	L	M	N	N 1	O	Р	Q	R	R 1	R 2	R 3	S	T	U	٧	W	X	Υ	Z	A	B B	C D
First Sentier Global Credit Income Fund	•	•						•				•	•	•	•			•	•	•	•	•	•	•				•			•			•
First Sentier High Quality Bond Fund	•							•				•	•	•	•			•		•	•	•	•	•				•			•			•
First Sentier Long Term Bond Fund	•							•				•	•	•				•		•			•	•				•			•			•
First Sentier US High Yield Bond Fund	•							•				•	•	•	•			•	•	•	•	•	•	•										•
First Sentier US High Yield Quality Bond Fund	•							•				•	•	•	•			•	•	•	•	•	•	•										•
First Sentier Multi-Asset Growth and Income Fund	•	•	•	•	•					•		•	•	•	•		•	•	•	•	•	•	•	•				•		•	•	•	•	•
Stewart Investors Asia Pacific and Japan Sustainability Fund	•	•	•	•	•			•	•	•		•					•	•											•	•				•
Stewart Investors Asia Pacific Leaders Sustainability Fund	•	•	•	•	•			•	•	•		•					•	•											•	•				•
Stewart Investors Asia Pacific Sustainability Fund	•	•	•	•	•			•	•	•		•					•	•											•	•				•
Stewart Investors European Sustainability Fund	•	•						•		•		•					•	•									•							•
Stewart Investors Global Emerging Markets Leaders Fund	•	•	•	•	•				•	•		•					•	•									•		•	•				
Stewart Investors Global Emerging Markets Leaders Sustainability Fund	•	•	•		•				•	•		•					•	•									•		•	•				•
Stewart Investors Global Emerging Markets Sustainability Fund	•	•	•	•	•				•	•		•					•	•											•	•				•
Stewart Investors Indian Subcontinent Sustainability Fund	•	•	•					•	•	•		•						•																•
Stewart Investors Latin America Fund	٠	•						•	•	٠		٠						•									•							
Stewart Investors Worldwide Equity Fund	•	•	•	•	•				•	•		•					•	•									•		•	•				
Stewart Investors Worldwide Leaders Sustainability Fund	•	•	•	•	•				•			•					•	•									•		•	•				•
Stewart Investors Worldwide Sustainability Fund	•	•	•	•	•				•	•		•					•	•											•	•				•

Α	General Risks			Fund Specific Risks			Fund Specific Risks
---	---------------	--	--	---------------------	--	--	---------------------

A1	Investment Risk	В	Emerging Markets Risk	N	High Yield Risk
A2	Market Risk	С	Indian Subcontinent Risk	N1	"Dim Sum" Bond Market Risk
А3	Volatility and Liquidity Risk	D	China Market Risk	0	Investment in Equity Linked Notes Risk
A4	Specialist Investment Risk	D1	RMB Currency and Conversion Risk	Р	Investments in Other Collective Investment Schemes Risk
A5	Inflation Risk	D2	Risks associated with the ChiNext market and/or the Science and Technology Innovation Board (STAR Board)	Q	Charges against Capital Risk
A6	Credit Risk	Е	Real Estate Funds Risk	R	Below Investment Grade and Unrated Debt Securities Risk
A6.1	Valuation Risk	F	Industry or Sector Risk	R1	Convertible Bond Risk
A7	Taxation Risk	G	Single Country / Specific Region Risk	R2	Risk associated with collateralised and/or securitised products
A8	Risk of Change of Laws, Regulations, Political and Economic Conditions	Н	Single Sector Risk	R3	Risk associated with instruments with loss-absorption features
A9	Risk of Suspension	I	Small-capitalisation / Mid-capitalisation Companies Risk	S	Currency Hedged Share Class Risk
A10	Derivatives Risk	J	Listed Infrastructure Risk	Т	Global Resources Risk
A10. 1	Additional Derivatives Risk	K	Currency Risk	U	Property Securities Risk
A11	Umbrella Structure of the Company and Cross- Liability Risk	L	Reliability of Credit Ratings / Downgrading Risk	V	Concentration Risk
A12	Cyber Security Risk	М	Interest Rate Risk	W	Sovereign Debt Risk
A13	Eurozone Risk			X	Risks of Investing in China A Shares and other eligible PRC securities and futures via QFII/RQFII
A14	Risk of Termination			Y	Risks Specific to Investment in Eligible China A Shares via the Stock Connects
A15	FATCA Related Risk			Z	Risks associated with Bond Connect
A16	Provisional Allotments			AA	Risk of specific investment strategy
A17	Operation of the Umbrella Cash Accounts			ВВ	Risk relating to dynamic asset allocation strategy and other Investment Processes

A18	Custody Risk			CC	LIBOR risk
A 19	Timing of Settlement of Redemption Proceeds			DD	Risks associated with the Sustainability Investment Strategy
A20	Regulations, restrictions and sanctions				
A21	Counterparty Risk to the Depositary				
A22	Pandemic / Epidemic Risk				

APPENDIX 8 - DELEGATES

Function	Appointed Service Provider
Sub-custodian – Argentina	HSBC Bank Argentina SA
Sub-custodian - Australia	HSBC Bank Australia Ltd
Sub-custodian - Austria	HSBC Trinkaus and Burkhardt AG
Sub-custodian - Bahrain	HSBC Bank Middle East Ltd (Bahrain)
Sub-custodian - Bangladesh	The Hongkong and Shanghai Banking Corporation Ltd (Bangladesh)
Sub-custodian - Belgium	BNP Paribas Securities Services (Belgium)
Sub-custodian - Belgium	Euroclear Bank S.A./N.V.
Sub-custodian - Bermuda	HSBC Bank Bermuda Ltd
Sub-custodian - Botswana	Standard Chartered (Botswana)
Sub-custodian - Brazil	Banco Bradesco S.A.
Sub-custodian - Bulgaria	UniCredit Bulbank AD
Sub-custodian - Canada	Royal Bank of Canada
Sub-custodian - Chile	Banco Santander Chile
Sub-custodian - China	HSBC Bank (China) Ltd
Sub-custodian - China	Citibank (China) Co Ltd
Sub-custodian - Colombia	Itau Securities Services Colombia S.A. Sociedad Fuduciaria
Sub-custodian – Costa Rica	Banco Nacional De Costa Rica
Sub-custodian - Croatia	Privredna Banka Zagreb
Sub-custodian - Cyprus	HSBC Continental Europe, Athens Branch
Sub-custodian - Czech Republic	Ceskoslovensak Obchodni Banka

Function	Appointed Service Provider
Sub-custodian - Denmark	Skandinaviska Enskilda Banken AB (Denmark)
Sub-custodian - Egypt	HSBC Bank Egypt SAE
Sub-custodian - Estonia	AS SEB Pank
Sub-custodian - Finland	Skandinaviska Enskilda Banken AB (Finland)
Sub-custodian - France	CACEIS Bank
Sub-custodian - Germany	HSBC Trinkaus & Burkhardt
Sub-custodian - Ghana	Stanbic Bank Ghana Ltd
Sub-custodian - Greece	HSBC Continental Europe, Athens Branch
Sub-custodian - Hong Kong	The Hongkong and Shanghai Banking Corporation Ltd (HK)
Sub-custodian - Hungary	Unicredit Bank Hungary Zrt
Sub-custodian - India	The Hongkong and Shanghai Banking Corporation Ltd (India)
Sub-custodian - Indonesia	PT Bank HSBC Indonesia
Sub-custodian - Ireland	HSBC Bank Plc
Sub-custodian - Israel	Bank Leumi Le-Israel BM
Sub-custodian - Italy	BNP Paribas Securities Services (Italy)
Sub-custodian - Japan	The Hongkong and Shanghai Banking Corporation Ltd (Japan)
Sub-custodian - Jordan	Bank of Jordan
Sub-custodian - Kazakhstan	JSC Citibank Kazakhstan
Sub-custodian - Kenya	Stanbic Bank Kenya Ltd
Sub-custodian - Kuwait	HSBC Bank Middle East Ltd (Kuwait)

Function	Appointed Service Provider
Sub-custodian - Lebanon	Bank Audi S.a.I.
Sub-custodian - Lithuania	SEB Bankas
Sub-custodian - Luxembourg	Clearstream Banking SA
Sub-custodian - Malaysia	HSBC Bank Malaysia Berhad
Sub-custodian - Mauritius	The Hongkong and Shanghai Banking Corporation Ltd (Mauritius)
Sub-custodian - Mexico	HSBC Mexico, SA
Sub-custodian - Morocco	Citibank Maghreb
Sub-custodian - Netherlands	BNP Paribas Securities Services (Netherlands)
Sub-custodian - New Zealand	The Hongkong and Shanghai Banking Corporation Ltd (New Zealand)
Sub-custodian - Nigeria	Stanbic IBTC Bank plc
Sub-custodian - Norway	Skandinaviska Enskilda Banken AB (publ) Oslo Branch
Sub-custodian - Oman	HSBC Bank Oman S.A.O.G.
Sub-custodian - Pakistan	Citibank NA (Pakistan)
Sub-custodian - Palestine	Bank of Jordan (Palestine Branch)
Sub-custodian - Peru	Citibank del Peru
Sub-custodian - Philippines	The Hongkong and Shanghai Banking Corporation Ltd (Philippines)
Sub-custodian - Poland	Bank Polska Kasa Opieki SA
Sub-custodian - Poland	Societe General SA Poland Branch
Sub-custodian - Portugal	BNP Paribas Securities Services (Portugal)
Sub-custodian - Qatar	HSBC Bank Middle East Ltd (Qatar)
Sub-custodian - Romania	Citibank Europe plc, Romania branch

Sub-custodian - Russia	Citibank ZAO

Function	Appointed Service Provider
Sub-custodian - Saudi Arabia	HSBC Saudi Arabia Ltd
Sub-custodian - Serbia	Unicredit Bank Serbia JSC
Sub-custodian - Singapore	The Hongkong and Shanghai Banking Corporation Ltd (Singapore)
Sub-custodian - Slovakia	Ceskoslovenska Obchodna Banka A.S.
Sub-custodian - Slovenia	Unicredit Banka Slovenija DD
Sub-custodian - South Africa	Standard Bank of South Africa Ltd
Sub-custodian - South Korea	The Hongkong and Shanghai Banking Corporation Ltd (South Korea)
Sub-custodian - Spain	BNP Paribas Securities Services (Spain)
Sub-custodian - Sri Lanka	The Hongkong and Shanghai Banking Corporation Ltd (Sri Lanka)
Sub-custodian - Sweden	Skandinaviska Enskilda Banken AB (publ.)
Sub-custodian - Switzerland	Credit Suisse AG
Sub-custodian - Taiwan	HSBC Bank (Taiwan) Ltd
Sub-custodian - Tanzania	Standard Chartered Bank (Mauritius) Ltd, Tanzania
Sub-custodian - Thailand	The Hongkong and Shanghai Banking Corporation Ltd (Thailand)
Sub-custodian – Tunisia	Union Internationale de Banque SA
Sub-custodian - Turkey	HSBC Bank AS
Sub-custodian - Uganda	Stanbic Bank Uganda Ltd
Sub-custodian - United Arab Emirates	HSBC Bank Middle East Ltd (UAE)
Sub-Custodian – United Kingdom	HSBC Bank Plc (UK)

Function	Appointed Service Provider
Sub-custodian - United States	HSBC Bank (USA) NA
Sub-custodian - Vietnam	HSBC (Vietnam) Ltd
Sub-custodian - WAEMU	Societe Generale De Banques En Cote D'Ivoire SA
Sub-custodian - Zambia	Stanbic Bank Zambia Ltd
Sub-custodian – Zimbabwe	Standard Bank of South Africa Limited
Proxy voting	ISS Institutional Shareholder Services
Nominee companies	The Depositary uses various nominee companies

APPENDIX 9 - SFDR AND TAXONOMY DISCLOSURES

This Appendix contains pre-contractual disclosures in relation to the Funds required under Articles 6, 8 and 9 (where relevant) of SFDR and under the Taxonomy Regulation.

References in this Appendix to a manager are to the investment team within the Investment Manager or Sub-Investment Manager responsible for the investment of the relevant Fund's assets.

In sections 2-4, "Fund" refers to each of the Funds listed in the heading to the section.

1. Article 6 disclosures relating to all Funds

1.1 Integration of Sustainability Risks

First Sentier Investors holds the following investment beliefs relating to Sustainability Risks:

- Sustainability issues are sources of long-term risk and return, therefore considering Sustainability Risk issues leads to better analyses and investment decisions.
- The execution of ownership rights may increase performance and lower risk over time; assets with well-managed sustainability factors should produce higher risk-adjusted returns over the long term.
- Integrating and assessing Sustainability Risk enhances the quality of our investment processes as Sustainability Risks, when poorly managed, will create long-term material adverse impacts for society, the environment and undermine investment returns.
- Every active investment decision made by the managers includes an assessment of relevant Sustainability Risks and opportunities and the results of this assessment process is documented.
- Sustainability Risks that are relevant at both an operational level (e.g. pollution, human capital management) and at a strategic level (e.g. resource constraints, regulatory change) are considered in the investment analysis.
- Investments in companies that have a record of poor quality governance practices and systematic breaches of environmental and social standards that are expected to continue are not acceptable as they pose uncontrollable risks to our clients' capital and long-term investment performance.

Sustainability Risk information and data is sourced from in house analysis, from direct engagement and interaction with companies, and from third parties.

1.2 The results of an assessment of the likely impacts of Sustainability Risks on the returns of the financial product

The Investment Manager has assessed the impact of Sustainability Risks on the returns of each Fund (and other financial products managed by the Investment Manager), and sets out in this section a qualitative summary of those risks.

Assessment of Sustainability Risks is complex and requires subjective judgements, which may be based on data which is difficult to obtain and incomplete, estimated, out of date or otherwise materially inaccurate. Even when identified, there can be no guarantee that the Investment Manager or its models will correctly assess the impact of Sustainability Risks on each Fund's investments.

To the extent that a Sustainability Risk occurs, or occurs in a manner that is not anticipated by the Investment Manager or its models there may be a sudden, material negative impact on the value of an investment, and hence the returns of each Fund. Such negative impact may result in an entire loss of value of the relevant investment(s) and may have an equivalent negative impact on the returns of each Fund. The impacts following the occurrence of a Sustainability Risk may be numerous and vary depending on the specific risk and asset class. In general, where a Sustainability Risk occurs in respect of an asset, there will be a negative impact on, and may be an entire loss of, its value. For a corporate, this may be because of damage to its reputation with a consequential fall in demand for its products or services, loss of key personnel, exclusion from potential business opportunities, increased costs of doing business and/or increased cost of capital. A corporate may also suffer the impact of fines and other regulatory sanctions. The time and resources of the corporate's management team may be diverted from furthering its business and be absorbed seeking to deal with the Sustainability Risk, including changes to business practices and dealing with investigations and litigation. Sustainability Risks may also give rise to loss of assets and/or physical loss including damage to real estate and infrastructure. The utility and value of assets held by businesses to which each Fund is exposed may also be adversely impacted by a Sustainability Risk.

Sustainability Risks are relevant as both standalone risks, and also as cross-cutting risks which manifest through many other risk types which are relevant to the assets of each Fund. For example, the occurrence of a Sustainability Risk can give rise to financial and business risk, including though a negative impact on the credit worthiness of other businesses. The increasing importance given to sustainability considerations by both businesses and consumers means that the occurrence of a Sustainability Risk may result in significant reputational damage to affected businesses. The occurrence of a Sustainability Risk may also give rise to enforcement risk by governments and regulators, and also litigation risk. A Sustainability Risk may arise and impact a specific investment or may have a broader impact on an economic sector, geographical regions and/or jurisdictions and political regions. Many economic sectors, regions and/or jurisdictions. including those in which each Fund may invest, are currently and/or in the future may be, subject to a general transition to a greener, lower carbon and less polluting economic model. Drivers of this transition include governmental and/or regulatory intervention. evolving consumer preferences and/or the influence of non-governmental organisations and special interest groups.

Laws, regulations and industry norms play a significant role in controlling the impact on sustainability factors of many industries, particularly in respect of environmental and social factors. Any changes in such measures, such as increasingly stringent environmental or health and safety laws, can have a material impact on the operations, costs and profitability of businesses. Further, businesses which are in compliance with current measures may suffer claims, penalties and other liabilities in respect of alleged prior failings. Any of the foregoing may result in a material loss in value of an investment linked to such businesses. Further, certain industries face considerable scrutiny from regulatory authorities, non-governmental organisations and special interest groups in respect of their impact on sustainability factors, such as compliance with minimum wage or living wage requirements and working conditions for personnel in the supply chain. The influence of such authorities, organizations and groups along with the public attention they may bring can cause affected industries to make material changes to their business practices which can increase costs and result in a material negative impact on the profitability of businesses. Such external influence can also materially impact the consumer demand for a business's products and services which may result in a material loss in value of an investment linked to such businesses. Sectors, regions, businesses and technologies which are carbon-intensive, higher polluting or otherwise cause a material adverse impact on sustainability factors may suffer from a significant fall in demand and/or obsolescence, resulting in stranded assets the value of which is significantly reduced or entirely lost

ahead of their anticipated useful life. Attempts by sectors, regions, businesses and technologies to adapt so as to reduce their impact on sustainability factors may not be successful, may result in significant costs being incurred, and future ongoing profitability may be materially reduced. In the event that a sustainability risk arises this may cause investors, including the Investment Manager in respect of each Fund, to determine that a particular investment is no longer suitable and to divest of it (or not make an investment in it), further exacerbating the downward pressure on the value of the investment.

2. Article 8 disclosures relating to FSSA Funds, Property Securities Funds, Stewart Investors Funds and FS Global Listed Infrastructure Fund as further defined below

FSSA Funds

FSSA All China Fund, FSSA Asian Equity Plus Fund, FSSA Asian Growth Fund, FSSA Asia Focus Fund, FSSA Asia Opportunities Fund, FSSA Asia Pacific All Cap Fund FSSA China A Shares Fund, FSSA China Focus Fund, FSSA China Growth Fund, FSSA Global Emerging Markets Focus Fund, FSSA Greater China Growth Fund, FSSA Hong Kong Growth Fund, FSSA Indian Subcontinent Fund, FSSA Japan Equity Fund and FSSA ASEAN All Cap Fund

Property Securities Funds First Sentier Asian Property Securities Fund and First Sentier Global Property Securities Fund

FS Global Listed Infrastructure First Sentier Global Listed Infrastructure Fund

Fund

2.1 Environmental or social characteristics promoted by the financial products

Environmental and social characteristics (combined with Sustainability Risks) are integrated into the investment analysis and assessment criteria for selecting companies in each Fund's portfolio (as described below under "Investment strategy with respect to sustainability").

The environmental and social characteristics generally taken into account as part of the analysis and assessment are as marked by X in the table below:

	FSSA Funds	Property Securities Funds	FS Global Listed Infrastructure Fund
	Environmenta	l impacts	
Air quality and pollution	Х		
Greenhouse gas emissions	Х	Х	X
Energy use, waste, conservation, and water management	Х		
Energy efficiency		Х	Х
Water intensity and usage		Х	Х
Carbon footprint			Х

Carbon emission			X
Building standards		X	
	Social Imp	acts	
Community initiatives	X		
Diversity and equal opportunity,	Х	Х	Х
Employee engagement	X		
Health and safety	X	X	X
Labour standards	X	X	X
Supply chain risks	X		
Non-discrimination		Х	X
Human rights	X	X	X
Impacts on local communities		Х	Х

Each Fund plans to invest all of its assets in investments which contribute to the attainment of the environmental or social characteristics promoted by the Fund. Uninvested assets will be held in cash or near cash equivalents (shown as Other in graphs below).

The investment process and strategy for the Funds does not set a planned proportion of investments in different sectors and sub-sectors.

2.2.1 FSSA Funds

Investment strategy with respect to sustainability

In the management of each FSSA Fund the manager considers the First Sentier Investors' Principal Adverse Impacts policy, in order to exclude any investments that may have adverse impact on the environmental or social characteristics promoted by the FSSA Funds. The policy can be found at www.firstsentier.com.

An investee company's management of environmental and social characteristics highlight the sustainability of the company's earnings and therefore may potentially have a significant impact on its investment performance.

The manager's view is that companies with strong environmental and social characteristics merit a higher valuation multiple and are expected to outperform their peers.

An environmental consideration in the FSSA Funds' investment process relates to climate change and it is the manager's intention to proactively promote investment in companies that are actively taking steps to address climate change, and support companies that are contributing to the transition to a low carbon global economy.

The FSSA Funds support and monitor the global transition to net zero emissions in line with the goals of the Paris Climate Agreement. The FSSA Funds expect investee companies to be prepared for the transition to a low carbon economy and to be transparent about their strategies and processes to achieve this outcome. As such, the managers of each FSSA Fund will engage with companies where the manager is of a view that the investee company is not making sufficient progress on climate related issues.

The investment decision-making process also includes the commitment to supporting and upholding the fundamental principles of human rights and fully accounts for the conventions relating to the manufacture of anti-personnel mines (Ottawa Convention) and cluster munitions (Oslo Convention).

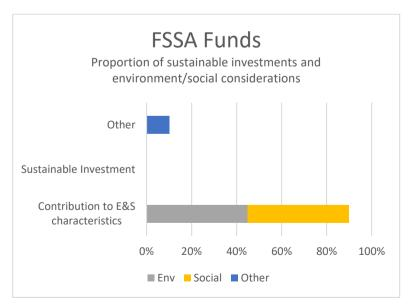
The FSSA Funds will not invest in any securities issued by companies that have been identified as being involved in the manufacture of controversial weapons. The FSSA Funds also support the World Health Organisation Framework on Tobacco Control and will not invest in manufacturers of tobacco or tobacco related products.

The FSSA Funds will also not invest in companies screened for involvement in casinos or gambling companies, as these activities can potentially have a detrimental impact on society.

The FSSA Funds have no commitment to reduce their respective environmental and social considerations by a minimum rate.

Corporate governance is a particular focus of the FSSA Funds. See Section 6 below for a description of First Sentier Investors' policy to assess good governance practices of investee companies.

The following chart illustrates the planned proportions of each FSSA Fund's investments in Sustainable Investments, investments (other than Sustainable Investments) which contribute to the environmental and social characteristics promoted by each FSSA Fund and other investments. This graph is representative of the position as at the date of this Prospectus and may change from time to time.



2.2.2 Property Securities Funds

Investment strategy with respect to sustainability

In the management of each Property Securities Fund the manager considers the First Sentier Investors' Principal Adverse Impacts policy, in order to exclude any investments that may have adverse impact on the environmental or social characteristics promoted by the Funds. The policy can be found at www.firstsentier.com.

The managers of the Property Securities Funds are aware that climate change can impact the value of investments. Although the price at which property securities trade can be volatile the nature of property assets is inherently long term, making climate change a material issue for long term property asset valuation.

The managers of the Property Securities Funds focus on assessing the risks to each company considered for investment including how each company prioritises the potential impacts of climate change.

The managers of the Property Securities Funds use a two-pronged approach to assess investee companies, which include the promotion of environmental and social characteristics.

First, sustainability considerations are a material variable in the initial screen of companies used to determine the investible universe. Low environmental or social scores, in combination with low scores on other factors, can lead to a company being excluded from the investment universe.

Secondly, each company is rated on specific environmental and social characteristics. A higher environmental or social characteristic assessment leads to a higher target valuation and positive selection of that asset for the Property Securities Funds.

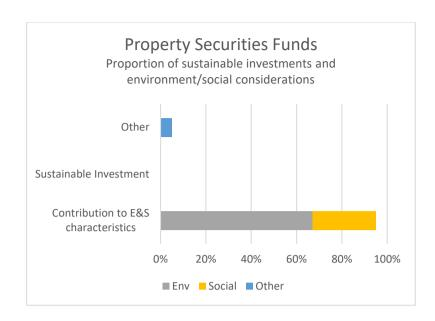
These Securities Funds support the global transition to net zero emissions in line with the goals of the Paris Climate Agreement and their managers will positively select companies who are prepared for the transition to a low carbon economy and are transparent about their strategies and processes to achieve this outcome.

As such the Property Securities Funds managers will proactively engage with companies, where the manager is of the view that the investee company is not making sufficient progress on climate related issues.

Property Securities Funds have no commitment to reduce their respective environmental and social considerations by a minimum rate.

Corporate governance is a particular focus of the managers of the Property Securities Funds. See Section 6 below for a description of First Sentier Investors' policy to assess good governance practices of investee companies.

The following chart illustrates the planned proportions of each Property Securities Fund's investments in Sustainable Investments, investments (other than Sustainable Investments) which contribute to the environmental and social characteristics promoted by each Fund and other investments. This graph is representative of the position as at the date of this Prospectus and may change from time to time.



These characteristics apply to both properties for lease and for those in development held by companies in which each Fund invests.

2.2.3 First Sentier Global Listed Infrastructure Fund

Investment strategy with respect to sustainability

The Fund's manager considers the First Sentier Investors' Principal Adverse Impacts policy in order to exclude any investments that may have adverse impact on the environmental or social characteristics promoted by the Funds. The policy can be found at www.firstsentier.com.

The manager of the Fund seek to understand and capture sustainability risks and opportunities using a proprietary quality-ranking model. The model employed includes a range of environmental and social characteristics, which are expected to influence investment returns, both in general and within infrastructure securities.

The manager of the Fund focuses on environmental and social characteristics in the investment decision-making process. These characteristics are assessed by the manager and given a proprietary score.

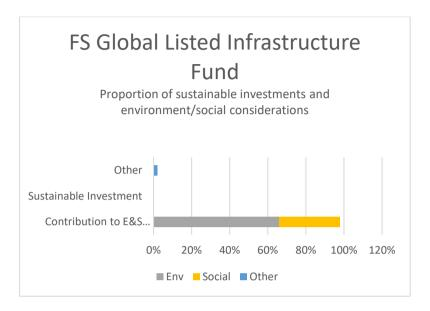
The Fund's manager believes the most important source of investment research is generated internally through the investment team's experience and regular meetings with senior management of investee companies, and other stakeholders including suppliers, competitors, regulators and industry bodies.

To supplement the internal research, the investment manager considers the research of sell side ESG analysts on sustainability issues, along with other external ESG services such as Sustainalytics, RepRisk, MSCI Governance Research, MSCI Climate Value at Risk tool and Glass Lewis.

The Fund has no commitment to reduce the respective environmental and social considerations by a minimum rate.

See Section 6 below for a description of First Sentier Investors' policy to assess good governance practices of investee companies.

The following chart illustrates the planned proportions of the Fund's investments in Sustainable Investments, investments (other than Sustainable Investments) which contribute to the environmental and social characteristics promoted by the Fund and other investments. This graph is representative of the position as at the date of this Prospectus and may change from time to time.



Sustainability Risks are fundamental to infrastructure companies given they have significant service obligations and moral accountability to the communities in which they operate. FSI believes it is important to fully understand the associated environmental and social risks/opportunities and capture them within our investment process. The Fund seeks to provide a balanced exposure to the listed infrastructure asset class. It is actively managed using a process that ranks companies by relative quality and value, and that incorporates the consideration of sustainability criteria.

2.3 No sustainable investment objective

No Fund in this category has as its objective Sustainable Investment.

2.4 Sustainability indicators

Below is a list of the sustainability indicators used to measure the attainment of each of the environmental or social characteristics promoted by the Funds.

Environmental indicators

		FSSA Funds	Property Securities Funds	FS Global Listed Infrastructure Fund
Greenhouse Gas	Carbon footprint	Х	Х	Х
Emissions	Weighted average carbon intensity	Х	X	X

	Climate Scenario Analysis – Paris Agreement alignment	Х	Х	
	Carbon emission			Х
Energy Performan ce	Total energy consumption from non-renewable sources and share of non-renewable energy consumption	X	Х	X
Water	Water emissions/usage	Х	Х	
	Exposure to areas of high water stress	Х	Х	

Social indicators

Social and Employee	Implementation of fundamental ILO Conventions	Х	Х	
	(labour practices and decent work)		,,	
	Board gender diversity CEO Pay Ratio	Х	Х	х
	Workplace accident rates data	X	Х	X
	Fatalities rate			X
	Employee turnover			Х
	Local community impacts	Х	X	
Human Rights	Human rights policy	Х	Х	X
3	Operations and suppliers at significant risk of incidents of child labour	X	Х	
	Operations and suppliers at significant risk of incidents of forced or compulsory labour	X	Х	
	Number and nature of identified cases of severe human rights issues and incidents			X
	Exposure to controversial weapons	Х	Х	X
Bribery & Corruption	Anti-corruption and anti-bribery policies	Х	Х	
	Number of convictions and amount of fines for violation of anti-corruption and anti-bribery laws	X	Х	

2.5 Use of derivatives

As set out in the investment policy of each Fund, the Fund may only use FDIs for purposes of hedging and efficient portfolio management. Each Fund will not invest extensively or primarily in FDIs to achieve its investment objective. It is not intended that any Fund will avail of the opportunity to invest in FDIs for investment purposes.

2.6 Website reference

More product-specific information can be found on the website <u>www.firstsentier.com</u> and <u>www.stewartinvestors.com</u>

Reference benchmark as defined in SFDR

Each Fund is actively managed and no index has been designated as a reference benchmark as defined in SFDR.

3. Article 9 disclosures relating to First Sentier Responsible Listed Infrastructure Fund

3.1 Sustainable investment objective of the financial product

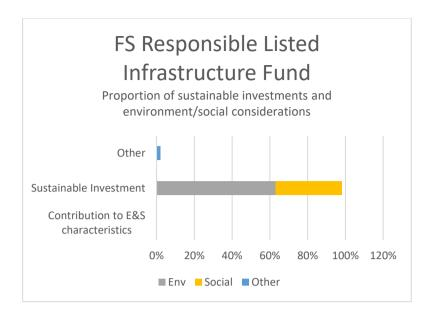
The Fund seeks to make investments that contribute to positive social and environmental sustainability outcomes (in accordance with its investment objective and policy) as its sustainable investment objective.

The positive environmental sustainability outcomes include more careful, efficient and productive use of natural resources; reduced waste and improved waste management; the adoption of renewable and cleaner energy technologies; reduced greenhouse gas emissions; reduced water, air and other environmental pollution; protection of the existing environment including biodiversity; and measures and technologies that enable climate change adaptation.

The positive social sustainability outcomes include fair employment and workplace safety; communication and access to information; sustainable and resilient transport and mobility; and, better access to water, sanitation and electricity.

All existing and future investments by the Fund are, and will be, Sustainable Investments with either a social or environmental principal objective with the exception of cash and holdings of cash proxy instruments, which are considered to be sustainability-neutral.

The following chart illustrates the planned proportions of the Fund's investments in Sustainable Investments and, where relevant, the subdivision of those sustainable investments between environmental or social objectives. This graph is representative of the position as at the date of this Prospectus and may change from time to time.



Uninvested assets will be held in cash or near cash equivalents (shown as Other in the chart).

The manager of the Fund plans to invest all its assets in investments which contribute to the attainment of the sustainability objectives of the Fund.

The investment process and strategy does not set a planned proportion of investments in different sectors and sub-sectors.

The Fund seeks to provide a balanced exposure to the listed infrastructure asset class, with a focus on companies that take a responsible approach to sustainability issues. It is actively managed using a process that ranks companies by relative quality, value and sustainability criteria.

Further information can be found at www.firstsentier.com.

3.2 No significant harm to the sustainable investment objectives

The Fund's manager considers the First Sentier Investors' Principal Adverse Impacts policy, in order to exclude any investments that may have adverse impact on the environmental or social characteristics promoted by the Funds. The detailed policy can be found at www.firstsentier.com.

The Fund does not invest in companies with material exposure to harmful products and services, or companies that fail to discharge their environmental stewardship and human rights responsibilities which may harm the achievement of the sustainable investment objectives.

The Fund also aims to ensure it makes investments that neither cause adverse social and environmental impacts nor undermine other social and environmental sustainability objectives, and that the companies it invests in follow good governance practices.

3.3 Investment strategy with respect to sustainability

The Fund seeks to invest through an active investment process which ranks companies by valuation and quality criteria, including a ranking of sustainability factors.

The investment universe is determined by removing companies:

with a market capitalisation of less than US\$500m,

- not exhibiting the typical infrastructure characteristics, namely high barriers to entry, strong pricing power, predictable cashflows and long term growth,
- with insufficient progress made in relation to sustainability issues,
- with excessive leverage (being borrowing levels that either in the past have proved difficult to service or which exceed those that manager considers prudent for a company of that type)
- operating in unfavourable legal and regulatory environments which are either subject to change at short notice, that have proved inconsistent in the past and / or face higher risk of political interference.
- poor standards of corporate governance.

The research and analysis includes examining how companies' management of sustainability issues positively aligns with the UN Sustainable Development Goals. The research and analysis described above may be obtained through direct contact with companies; for example, engagement by the manager with company management or a company board to highlight concerns or areas of potential improvement, as well as to promote change or improvement, including sustainability issues. This may be supplemented with third party specialist research where appropriate.

The Fund's manager seeks to understand and capture sustainability risks and opportunities using a proprietary quality-ranking model. The model includes a range of sustainability factors, which are expected to influence investment returns, both in general and within infrastructure securities.

The manager believes the most important source of investment research is generated internally through investment team's experience and regular meetings with senior management of investee companies, other stakeholders including suppliers, competitors, regulators and industry bodies.

To supplement the Fund's internal research, the manager considers the research of sell side ESG analysts on sustainability issues, along with other external services ESG such as Sustainalytics, RepRisk, MSCI Governance Research, MSCI Climate Value at Risk tool and Glass Lewis.

The Fund has no commitment to reduce the respective environmental and social considerations by a minimum rate.

See Section 6 below for a description of First Sentier Investors' policy to assess good corporate governance practices of investee companies.

3.4 Sustainability indicators

Below is a list of the sustainability indicators used to measure the attainment of the sustainable objective.

Environmental indicators

Greenhouse Gas	Carbon footprint
Emissions	Weighted average carbon intensity
Energy Performanc e	Total energy consumption from non-renewable sources and share of non-renewable energy consumption

Water	Water emissions/usage
	Exposure to areas of high water stress

Social indicators

Social and Employee	Board gender diversity CEO Pay Ratio
	Workplace accident rates data
Human Rights	Human rights policy
	Exposure to controversial weapons
Bribery & Corruption	Anti-corruption and anti-bribery policies
	Number of convictions and amount of fines for violation of anti-corruption and anti-bribery laws

3.5 Use of derivatives

As set out in the investment policy of the Fund, the Fund may only use FDIs for purposes of hedging and efficient portfolio management. It is not intended that the Fund will avail of the opportunity to invest in FDIs for investment purposes.

3.6 Website reference

More product-specific information can be found on the website www.firstsentier.com.

3.7 Reference benchmark as defined in SFDR

The Fund is actively managed and no index has been designated as a reference benchmark as defined in SFDR.

4. Article 9 disclosures

Relating to Stewart Investors Asia Pacific Leaders Sustainability Fund, Stewart Investors Asia Pacific Sustainability Fund, Stewart Investors European Sustainability Fund, Stewart Investors Global Emerging Markets Leaders Sustainability Fund, Stewart Investors Global Emerging Markets Sustainability Fund, Stewart Investors Worldwide Leaders Sustainability Fund, Stewart Investors Worldwide Sustainability Fund, Stewart Investors Asia Pacific and Japan Sustainability Fund and Stewart Investors Indian Subcontinent Sustainability Fund (the "SI Funds").

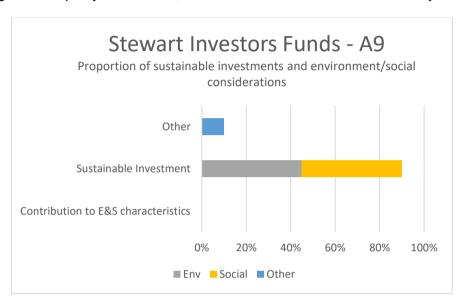
4.1 Sustainable investment objective of the financial product

Each of the SI Fund mentioned above (Section 4) seeks to achieve long-term capital appreciation by making investments that contribute to positive social and environmental sustainability outcomes.

Positive social sustainability outcomes include the enablement of improved health and wellbeing; access to income-generating and enterprise opportunities; fair employment and workplace safety; access to education and learning opportunities; communication and access to information; financial inclusion; sustainable transport and mobility; better access to housing, water, sanitation and electricity; and social inclusion and reduced inequality.

Positive environmental sustainability outcomes include more careful, efficient and productive use of natural resources; reduced waste and improved waste management; the wider adoption circular economy practices and measures; the adoption of renewable and cleaner energy technologies; reduced greenhouse gas emissions; reduced water, air and other environmental pollution; a slowing in the rate of land degradation, land use change and loss of forests and biodiversity; and measures and technologies that enable climate change adaptation and resilience.

All existing and future investments by each SI Fund listed in this section are and will be sustainable investments with either a social or environmental principal objective, with the exception of cash and holdings of cash proxy instruments, which are considered to be sustainability-neutral.



Uninvested assets will be held in cash or near cash equivalents (shown as Other in the chart).

All securities purchased by the Funds are in the listed equities of investee companies. The SI Funds have no other types of exposure to investments.

The investment process and strategy does not set a planned proportion of investments in different sectors and sub-sectors.

4.2 No significant harm to the sustainable investment objectives

The bottom-up investment process results in portfolios composed of companies without material exposure to harmful products and services. All harmful business activities are defined and publicly disclosed, and subject to a materiality assessment by the manager. The manager's position on harmful activities and investment exclusions is available at https://sfg.stewartinvestors.com/our-position-on-harmful-and-controversial-products-and-services.

Environmentally harmful activities include the exploration, production or generation of fossil fuels and nuclear power. Companies that fail to discharge their environmental stewardship responsibilities in line with the UN Global Compact and other global standards are also excluded.

Socially harmful activities include the production of alcohol products, tobacco products and armaments; involvement in gambling operations; the production and sale of pornography; poor animal welfare practices; animal testing that breaches ethical principles and regulatory standards; failure to respect sexual and reproductive health rights; genetic and embryonic and adult stem cell research activities that fail to meet the highest ethical, safety and regulatory standards or are aimed at the reproductive cloning of humans or animals; failure to comply with globally accepted human rights, norms and standards in relation to modern slavery, child labour, customary land tenure and indigenous rights; and unethical and discriminatory employment practices.

Unacceptable governance practices include carrying out operations with and within oppressive regimes; systemic bribery and corruption; tax avoidance and unacceptably low levels of tax payments; and poor ethical conduct when dealing with customers, suppliers and competitors.

If an investment is held in a company that has a material exposure to harmful products and services, this will be disclosed on the manager's website and in periodic reports, and the reasons for the exception and for maintaining the holding explained. Exceptions may occur if a company is winding down a legacy commercial activity (in which case the company will be engaged and encouraged to cease the commercial activity concerned), or if a company is only indirectly exposed to a harmful industry or activity, for example, a company making safety products for a wide range of industries may also have customers in the fossil fuel or defence industries.

4.3 Investment strategy with respect to sustainability

The hallmarks and binding elements of the investment strategy are an exclusive focus on companies that contribute to and benefit from sustainable development; a research-driven, fundamental, bottom-up approach to the selection and ongoing analysis of investments; a focus on the quality and sustainability attributes of every company; a focus on company stewardship and sound governance; a long-term investment horizon; and a commitment to engagement in order to address sustainability concerns and issues.

The process for selecting and making sustainable investments is oriented towards the sustainable investment objective in the following ways:

- Idea generation is focused on companies whose products and services help solve difficult problems, meet critical needs, and contribute to a more sustainable future.
- Company research is bottom-up and makes use of all available qualitative information and quantitative data to assess and form a judgement on the quality attributes, sustainability positioning, and context in which each company operates.
- Portfolio construction follows a bottom-up process and is done without reference to a sustainability benchmark or any other form of benchmark index.
- Ongoing monitoring focuses on company evolution, including changes in quality and sustainability attributes, the commercial and competitive landscape, the regulatory environment, the political economy context in which the company operates, and in valuation.
- Company engagement is aimed at encouraging company management teams to address sustainability issues and other investment risks and opportunities.

Analysis of corporate governance practices, both at a boardroom level and in operational execution, is an essential part of the investment philosophy, strategy and process – from idea generation and research through to position sizing and engagement. The analysis focuses on whether company culture, ownership and incentives combine to create a governance approach which balances the interests of all stakeholders – labour, the environment, suppliers, local communities, customers and shareholders.

Important areas of focus are the independence and diversity of Board directors, remuneration structures, staff turnover rates, management longevity, supplier terms like accounts payable days, capital allocation policies and practices, tax policies and practices, and whether companies behave in ways that are more than adequate for them to retain their social license to operate.

Alongside desk research, conversations and meetings take place with company owners, leaders and independent directors in order to build conviction in investee companies' governance practices. Bespoke and independent research is commissioned on sustainability topics – ranging from hazardous chemicals in paint production to conflict minerals in electronics supply chains – in order to understand how companies are living up to their social and environmental responsibilities.

Analysis performed by third party data providers, such as ISS Ethix, RepRisk and Glass Lewis, is used to assess and monitor whether investee companies comply with standards around

governance best practice, global norms and controversies, and to gauge whether companies meet expectations in relation to governance.

See Section 6 below for further information on First Sentier Investors' policy to assess good governance practices of investee companies.

4.4 Sustainability indicators

Below is a list of the sustainability indicators used to measure the attainment of the sustainable objective.

Environmental indicators

Greenhouse Gas	Carbon footprint
Emissions	Weighted average carbon intensity
	Climate Scenario Analysis – Paris Agreement alignment
	Carbon emission

Social indicators

Social and Employee	Excessive CEO pay ratio
	Board gender diversity CEO Pay Ratio

Other

Leverage	Assets/equity
Safety	Fatalities (including contractors)
Employee engagemen t	Employee turnover
Harmful or controversi al products and services	Disclosure of exposure to harmful or controversial products and services
Unethical conduct	Disclosure of significant corporate scandals

4.5 Use of derivatives

The SI Funds may only use FDIs for purposes of hedging and efficient portfolio management. It is not intended that the SI Funds will avail of the opportunity to invest in FDIs for investment purposes.

4.6 Website reference

More product-specific information can be found on the website www.firstsentier.com.

4.7 Sustainable investment objective attainment with a designated index

No sustainability or any other form of benchmark index will be used to evaluate attainment of the sustainable investment objective.

5. Taxonomy Regulation

The Investment Manager is currently assessing the alignment with the Taxonomy Regulation of the Article 8 and 9 Funds referred to above. Disclosures will be made in accordance with the applicable regulatory technical standards, which are expected to come into force on 1 July 2022.

Please note that, for Article 8 Funds, the "do no significant harm" principle applies only to those investments underlying the financial product that take into account the EU criteria for environmentally sustainable economic activities. The investments underlying the remaining portion of those Funds do not take into account the EU criteria for environmentally sustainable economic activities. For Funds which do not qualify as Article 8 or 9 Funds under SFDR, the investments underlying those Funds do not take into account the EU criteria for environmentally sustainable economic activities.

6. Corporate governance policy applicable to all Funds

All of First Sentier Investors' investment teams assess corporate governance practices in line with the relevant policies and guidelines summarised below:

6.1 Board

- New directors there should be a transparent procedure for the appointment of new directors to a board. The chairperson and a majority of the members of the Nomination Committee should be non-executive directors.
- Number of board appointments non-executive directors must balance their number of board appointments with their personal ability to provide a meaningful contribution to each board. Similarly, executive directors who have outside directorships need to ensure that their contribution to their current employer is not diminished.
- Removal of directors we will not support changes to company constitutions that weaken the position of non-executive directors on the board.
- Division of roles in most cases the role of chairperson and chief executive should be split.
- Executive/board misconduct before supporting the appointment of a new director or the re-appointment of an existing director to a board, we will consider their qualifications and experience, including any instances of executive misconduct.

- Diversity we expect that companies are able to demonstrate diversity of gender, age, ethnicity, sexuality and thought across their organisation and at board level. We are a member of the 30% Club Investor Working Group in Australia and our investment teams actively engage with companies to help achieve the objectives of this group.
- Audit and remuneration committees membership of an audit committee should be nonexecutive. Members of both committees should be listed in annual reports and identified on the notice of re-election of directors. It is preferred that only non-executive directors sit as members of the remuneration committee.

6.2 Ownership and shareholder rights

- Political donations we support the notion that companies should seek a mandate from shareholders before making political donations. Justification of political donations should be provided at the annual general meeting or in the annual report.
- Shareholder rights in general, we will not support resolutions that propose: changes to the corporate structure that curtail shareholder rights (for example, the right to call a special meeting or the right to nominate director candidates); or changes to the capital structure that could dilute shareholders' voting and/or economic rights.

6.3 Remuneration

- Remuneration we expect remuneration structures to be simple, long-term oriented, aligned with shareholder value/return, to encourage responsible risk taking and to the extent relevant embrace broader notions of 'success' (for example, contribution to corporate culture).
- Disclosure we support the principle that there should be full disclosure of directors' total remuneration packages, including share options, fringe benefits and retirement benefits.
 We expect appropriate justification for levels of remuneration and the link of these to company objectives and performance from the chairperson of the Remuneration Committee.
- Termination payments we believe that payments on termination of executive directors' contracts should not be excessive. In the case of poor performance, a statement of justification should be given. We may write to the chairperson of the Remuneration Committee to ask for details of compensation payments to departing executives if they are not published. Disclosure of any contingent liabilities should be made.

Further information can be found at www.firstsentier.com.

