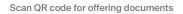
Monthly Fund Factsheet (in USD)





FSSA Asian Growth Fund

Objectives and investment strategy

The Fund aims to achieve long term capital appreciation and invests all or substantially all of its assets in the FSSA Asian Growth Fund (the "Underlying Sub-Fund"), under the Dublin registered First Sentier Investors Global Umbrella Fund plc.

The Underlying Sub-Fund invests primarily (at least 70% of its net asset value) in equity securities or equity-related securities of companies that are listed, or have their registered offices in, or conduct a majority of their economic activity in Asia (excluding Australia, Japan and New Zealand).

Fund information

Fund size	US\$37.6mn
Stock split history	2 for 1 stock split (17 May 1996)
Dealing	Monday to Friday (except public holidays)
Minimum initial investment	US\$1,000
Minimum subsequent investment	US\$100
Management fee	1.5%p.a.
Initial charge	5.0% (Cash)

Annualised performance in USD (%)^

	1yr	3yrs	5yrs	10yrs	Since inception
Class A (SGD - Acc) (Ex initial charges)	9.9	-0.3	7.3	3.1	7.9
Class A (SGD - Acc) (Inc initial charges)	4.4	-2.0	6.2	2.6	7.8
Benchmark*	11.9	2.2	7.6	4.6	N/A

Cumulative performance in USD (%)^

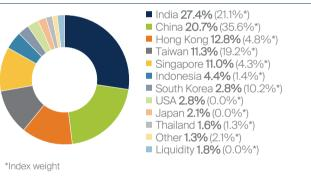
	3mths	1yr	3yrs	5yrs	10yrs	Since Inception
Class A (SGD - Acc) (Ex initial charges)	0.2	9.9	-1.0	42.1	35.5	2,088.8
Class A (SGD - Acc) (Inc initial charges)	-4.8	4.4	-6.0	35.0	28.7	1,979.3
Benchmark*	1.9	11.9	6.8	44.2	56.4	N/A

Source: Lipper, First Sentier Investors. Single pricing basis with net income reinvested.

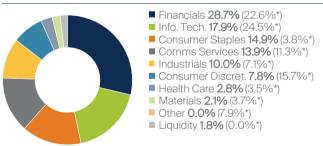
Top 10 company holdings (%)

Security name	Sector	%
Tencent Holdings Ltd.	(Comms Services)	9.2
Taiwan Semiconductor (TSMC)	(Info. Tech.)	6.5
Oversea-Chinese Banking Corporation	(Financials)	5.5
Midea Group	(Consumer Discret.)	5.5
HDFC Bank	(Financials)	5.5
Kotak Mahindra Bank Limited	(Financials)	4.9
Axis Bank Limited	(Financials)	4.5
Jardine Cycle & Carriage Limited	(Industrials)	4.4
Techtronic Industries Co., Ltd.	(Industrials)	4.4
DFI Retail Group Holdings Limited	(Consumer Staples)	4.2

Geographic breakdown[†]



Sector breakdown[†]



*Index weight

Available share classes

Share class	Inception date	Nav/per share	ISIN code
Class A (Acc)	10 Oct 1984	US\$2.5024	SG9999000210



FSSA Asian Growth Fund

Important Information

Data provided in this factsheet is based on reference to the SGD pricing.

^The performance prior to 18 Oct 02 is in relation to the Fund before its conversion to a feeder fund.

* Inception - 1 Nov : MSCI All Country Far East ex Japan Index.

05

From 2 Nov 05 : MSCI AC Asia ex Japan Index.

The Fund may hold multiple equity securities in the same company, which have been combined to provide the Fund's total position in that company. Index weights, if any, typically include only the main domestic-listed security. The above Fund weightings may or may not include reference to multiple securities.

* Allocation percentage is rounded to the nearest one decimal place and the total allocation percentage may not add up to 100%.

Note: Asset allocation and top holdings/issuers information provided pertain to the underlying fund. This document is prepared for information only and does not contain or constitute investment advice. A copy of the Prospectus is available and may be obtained from the Manager, First Sentier Investors (Singapore), or any of our distributors. Investors should read the Prospectus and consult a financial adviser before deciding to make any investment. In the event of discrepancies between the marketing materials and the Prospectus, the Prospectus shall prevail. The value of the Fund and the income from them, if any, may fall or rise. Past performance of the Fund or the Manager and any economic and market trends or forecast, is not indicative of the future or likely performance of the Fund or the Manager. To the extent permitted by law, neither the Manager, nor any of its associates, nor any director, or employee accepts any liability for any loss arising directly or indirectly from any use of this document. Units are not available to U.S. persons. Reference to specific securities (if any) is included for the purpose of illustration only and should not be construed as a recommendation to buy or sell the same. Investors should refer to the Prospectus for full details of the Objectives and investment strategy for the Fund.

This document is issued by First Sentier Investors (Singapore) (registration number 196900420D). First Sentier Investors (registration number 53236800B) and FSSA Investment Managers (registration number 53314080C) are business divisions of First Sentier Investors (Singapore). The FSSA Investment Managers logo is a trademark of the MUFG (as defined below) or an affiliate thereof. This advertisement or publication has not been reviewed by the Monetary Authority of Singapore.

First Sentier Investors (Singapore) is part of the investment management business of First Sentier Investors, which is ultimately owned by Mitsubishi UFJ Financial Group, Inc. ("MUFG"), a global financial group. First Sentier Investors includes a number of entities in different jurisdictions. To the extent permitted by law, MUFG and its subsidiaries are not responsible for any statement or information contained in this document. Neither MUFG nor any of its subsidiaries guarantee the performance of any investment or entity referred to in this document or the repayment of capital. Any investments referred to are not deposits or other liabilities of MUFG or its subsidiaries, and are subject to investment risk, including loss of income and capital invested.